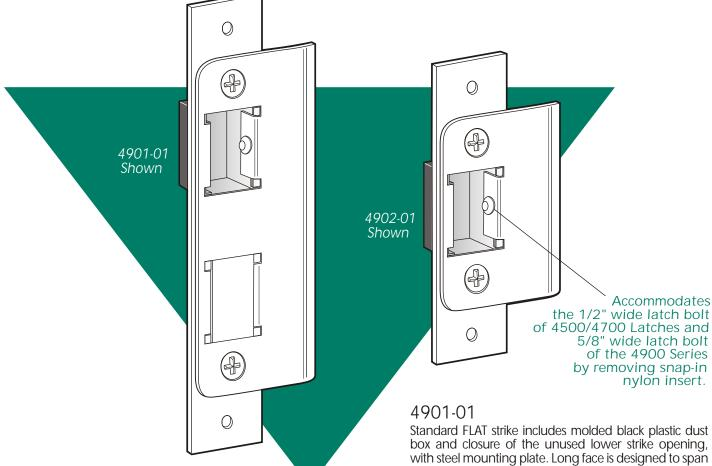
SWINGING DOOR HARDWARE





4901, 4902

For use with 4900/4500/4700 Deadatches



strike area of MS® deadbolts with which the deadlatch is interchangeable.

4901-02

Same as 4901-01, except with RADIUSED strike plate, for nose of opposite door when latching pairs.

4902-01

Standard FLAT strike furnished with the 4900 Series deadlatches. Includes molded black plastic dust box and steel mounting plate. Short face design.

4902-02

Same as 4902-01, except with RADIUSED strike plate, for nose of opposite door when latching pairs.

Function

Designed for use in conjunction with 4500, 4700 or 4900 Series deadlatches, these strikes offer a choice of mounting methods: a back-up mounting plate included with the 4901 and 4902 allows installation flush in a hollow section jamb. Use 4506-02 ANSI strike for wood or steel jambs. All strikes are unhanded, suitable for right or left hand doors. Strike plate material is stainless steel.

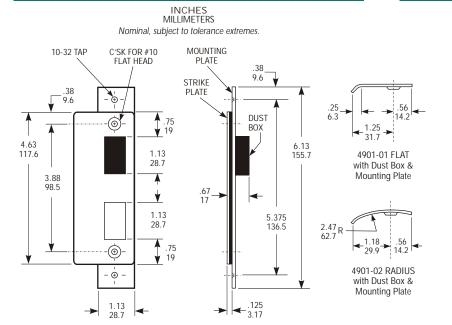


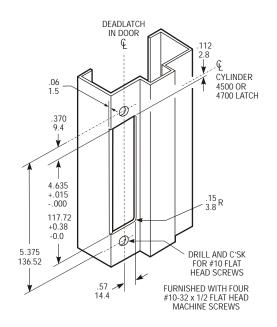


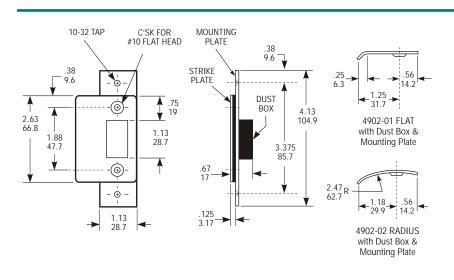
4901/02 Deadlatch Strikes

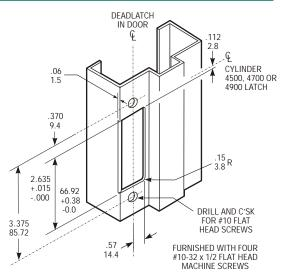
DIMENSIONS

JAMB PREPARATION









HOW TO ORDER/OPTIONS

Specify quantity, PART NUMBER and DASH NUMBER. Order wood screws separately.

Part No.	Long Type Strike
4901-01 4901-02	FLAT, with Dust Box and Mounting Plate RADIUS, with Dust Box and Mounting Plate
Part No.	Short Type Strike
4902-01 4902-02	FLAT, with Dust Box and Mounting Plate RADIUS, with Dust Box and Mounting Plate

Long Lip For Centerhung Door			
Replace -01 with:			
DASH	FOR CENTER OF:	DIM. "A"	
-03	2.25" Wide Jamb	1.125	
-05	2.50" Wide Jamb	1.25	
-07	2.75" Wide Jamb	1.375	
-09	3.00" Wide Jamb	1.50	
-11	3.25" Wide Jamb	1.625	
-13	3.50" Wide Jamb	1.75	
-15	3.75" Wide Jamb	1.875	
-17	4.00" Wide Jamb	2.00	
-19	4.25" Wide Jamb	2.125	
-21	4.50" Wide Jamb	2.25	

