

E-Plex[®] 5700 Specifications



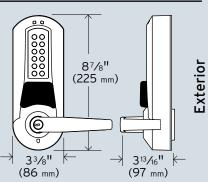
Features (Continued)

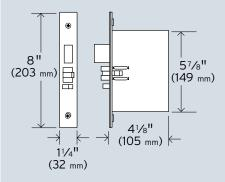
Features (Continu Passage Options:			
Passage Options:	First manager in (or privileged user)		
	Automatically according to access schedules		
	Manually toggled on / off at lock		
Authority Levels:	Six different levels allow you to control who has access to		
	specific lock functions, includes:		
	Master Level-performs all set-up and programming functions		
	Manager Level-administers common programming functions		
	Access User Level—entry granted with valid credential(s)		
	Service Level–PIN-only credential for single event or up to		
	4-day access, programmable in advance; no expiry for		
	"super" service user		
	Guest Level-1-365 day durations		
	Maintenance Level-no access is granted, but information can		
	be uploaded/downloaded to/from the lock with handhelt unit		
User Parameters:	PIN length-Adjustable to accept 4 to 8 digits		
	Anti-tamper lockout-Adjustable from 3 to 9 invalid attempts		
	with an adjustable period of 0 to 90 seconds		
	Relock time-Adjustable from 2 to 20 seconds		
Battery Operation:	Batteries located in interior housing cover; offers quick and		
	easy battery replacements; Four AA Alkaline batteries		
	provide up to 120,000 cycles (performance varies based on		
	settings); lock data is maintained if batteries fail		
Ease of Installation:	LectroBolt™ (patent pending) eliminates wiring to or		
Luse of mistanation.	through the door-no risk of pinched wires		

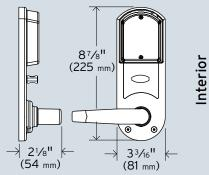
Mechanical Features

Construction:	Extra heavy-duty cylindrical lockset, solid cast housings,			
	solid cast levers, cylindrical drive wear tested for extensive			
	use in indoor and outdoor applications			
Numeric Keypad:	Vandal resistant, solid metal pushbuttons			
Door Handing:	E-Plex 5700 Cylindrical and E-Plex Mortise			
	Non-handed, preassembled for left-hand door			
	installations-easily changed in the field			
	E-Plex 5700 Exit Trim-Non-handed			
Backsets:	E-Plex 5700 Cylindrical-2 ¾" (70 mm), 2 ¾" (60 mm)			
	E-Plex 5700 Mortise-2 ¾" (70 mm)			
	E-Plex 5700 Exit Trim-Varies by exit device type			
Latch:	E-Plex 5700 Cylindrical-½" (13 mm) latch, ¾" (19 mm)			
	latch (optional) with 3 hour UL/ULC fire rating			
	E-Plex 5700 Mortise-¾" (19 mm) latch, 1" (25 mm)			
	deadbolt (optional)			
Minimum Stile	5" (127 mm)			
Recommended:				
Weight:	E-Plex 5700 Cylindrical-8 lbs. (3.63 kg)			
	E-Plex 5700 Mortise-8 lbs. (3.63 kg)			
	E-Plex 5700 Exit Trim-10 lbs. (4.54 kg)			

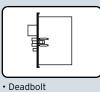
Dimensions







Optional Features





Without Deadbolt





Remote Unlock

• PC software

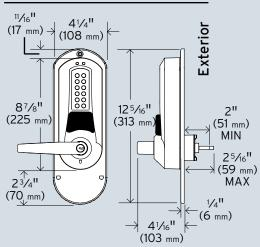
Key Override

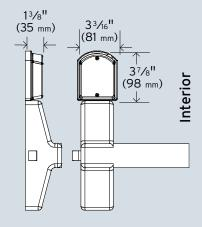
Universal Key-In-	Includes Kaba 1599 6-pin cylinder (prepped to Kaba 90			
Lever Cylinders:	or Schlage C keyway, keyed different) and tailpieces for compatibility with:			
	Abloy 5277	Kaba Gemini 4730		
	Abloy 5477	Kaba Gemini 4730		
	Arrow C100	Marks		
	ASSA 65611	Medeco 20W200H1		
	ASSA65691	Sargent 10 Line		
	Corbin Russwin 2000-03	Schlage 23-001		
	Kaba 1539	Schlage Primus 20-760		
	Kaba1599			
	Australian: Kaba expert 107K5, Boyd KC286			
	European: Quattro S/Expert, AP2 (5 and 6-pin)			
Interchangeable Cores:	Small format Best and equivalents (6 or 7-pin length)			
Removable Cores:	Large format ASSA, Medeco, Yale (5 or 6-pin), Corbin Russwin, Schlage, and Sargent			
	222 and a second got and			

Installation

LectroBolt™ (patent pending) eliminates wiring to or		
through the door–no risk of pinched wires		
E-Plex 5700 Cylindrical and E-Plex 5700 Exit Trim		
ASA 161 (Easily installs on door preparation with two		
additional through bore holes (wood or metal doors)		
E-Plex 5700 Mortise-ASA 86 door preparation with		
two additional through bore holes		
E-Plex 5700 Cylindrical-1 ¾" (35 mm) to 2 ¼"		
(57 mm) Preassembled to accommodate doors 1 $\frac{5}{8}$ "		
(41 mm) to 2" (50 mm)		
E-Plex 5700 Mortise-1 ¾" (44 mm) to 2 ¼" (57 mm)		
Preassembled to accommodate doors 1 $\%$ " (41 mm) to		
2" (50 mm)		
E-Plex 5700 Exit Trim- 1 ³ / ₄ " (44 mm) to 2 ¹ / ₄ " (57 mm)		
Preassembled to accommodate doors 1 ³ / ₄ " (44 mm) to		
2 ¼" (54 mm)		
E-Plex 5700 Cylindrical and E-Plex 5700 Mortise		
Lock assembly, installation manual, template, quick		
reference guide, operations manual, and		
required hardware		
E-Plex 5700 Exit Trim-Lock assembly, installation		
manual, template, quick reference guide, operations		
manual, and required hardware.		
Exit Device and mounting hardware not included		
E-Plex 5700 Cylindrical and E-Plex 5700 Mortise		
- Universal Kaba 1599 6-pin cylinder with tailpiece, four		
additional tailpieces, and two nickel silver keys		
E-Plex 5700 Exit Trim-Universal Kaba 1599 6-pin		
cylinder with tailpiece, four additional tailpieces, nickel		
silver keys, and spare cylinder retainer		







Exit Device Compatibility

Arrow S1250	Sargent 2828
Arrow S3800	Sargent 3828
Corbin Russwin	Sargent 8800
5200 / 5200A	Sargent 8888
Detex 10 / F10	Von Duprin 22 / 22F
Dorma 9300 / 9300F	Von Duprin 98 / 98F
Monarch 18R / F-18R	Von Duprin 99 / 99F
Precision 21 / FL 21	Yale 7100

Optional Features



• PC software

Certification and Testing

Accessibility	Americans with Disabilities Act (ADA)		
Standard:			
Durability:	E-Plex 5700 Cylindrical-ANSI/BHMA A156.25, Grade 1 Certification		
	E-Plex 5700 Mortise-ANSI/BHMA A156.13, Grade 1 Certification		
	E-Plex 5700 Exit Trim-ANSI/BHMA A156.3, Grade 1 Certification		
Fire Rating:	Three-hour UL/ULC fire door rating for "A" labeled doors		
Environmental:	Indoor/Outdoor Approved		
	Front Housing: -31° F (-35° C) to + 151° F (66° C)		
	Rear Housing: -31° F (-35° C) to + 130° F (55° C)		

Warranty

Warranty: Three-year warranty from date of installation; built-in warranty counter in lock memory

Available Finishes

Standard Finishes:	Satin Chrome 26D (626) housings & levers
	Black (676) housings with Satin Chrome (626) levers and accents
Optional Finishes:	Bright Brass 03 (605) housings and levers
	Satin Brass 04 (606) housings and levers
	Bright Chrome 026 (625) housings and levers
	Dark Bronze (744-Simulates 10B/613) housings and levers with Satin Brass (606) pushbuttons

Satin Chrome	Black	Bright Brass	Satin Brass	Bright Chrome	Dark Bronze

Disclaimer: While reasonable efforts were made to ensure the accuracy of this document at the time of printing, Kaba assumes no liability for any errors or omissions. This information is subject to be revised without notice, and changes may be incorporated in future releases.

KAA1066 0209

Kaba Access Control 2941 Indiana Ave Winston Salem, NC 27105 Tel: 1-800-849-8324

www.kabaaccess.com

