# Door Controls



Experience a safer and more open world

# NORTON | RIXSON

## Price List

USA and Canada Prices Effective May 1, 2021

## **Table of Contents**

# **Norton**

Tools And Rules	Electrified
Business Hours4	Operators
2020 Holiday and Inventory Schedule 4	5500 Series
Ordering Tips and Checklist 5	5600 Series
Order Form	5700 Series
How to Sign up for:	5800 Series
eBusiness 7	6000 Series
Fax Program – Order Acknowledgements	6300 Series
and Invoices	Accessories
Terms and Conditions8-9	*7100SZ SafeZone®49
Limited Warranty	7200 Electromechanical Closers50-51
Trademark Use Policy11	7700PT Power Track®52
Finishes and Fasteners12	Parts
*#2 Door Holder13	Closer Bodies53
*78-B/F Series Closers and Accessories13-14	Fasteners54-55
160 Series Closers	Arm and Arm Assemblies
210 Series Closers	1600BC, 1601, 7500, 8000, 9300BC56-58
410 Series Closers16	950058
1600BC Series	954058
1601 Series Closers	Low Profile59
1600BC, 1601 Accessories	Parallel Rigid, CloserPlus®, CloserPlus Ramp™
1700 Series Closers and Accessories21	CloserPlus Spring™, and Rigid59-60
*2800ST Cam Action Closers and Accessories	170060
7500 Series Closers	Stainless Steel60
7500 Accessories	Security61
7706EP, 7706STP, 7706DLP Special	Unitrol® (Parallel and Top Jamb)61-62
Application Closers	Slide Track63
7900 Overhead Concealed Closers27	78-B/F63-64
8101 Series Closers	2800ST64
8301 Series Closers	7900, 7970
8501 Series Closers	Electrified
8000 Accessories	Operators CF
9300BC Series Closers and Accessories35	5600 Series
9500 Series Closers	6000 Series
9540 Series Closers	6300 Series
Corrosion Resistant Closers	SafeZone®71
*1600BCSS and 1601SS19	Electromechanical
*7500SS23	Power Track®73
Security Closers	* Unique products offered by Norton®
*757026	For special application needs, please contact Technical Product
*7970 Overhead Closers27	Support at 877-974-2255

## **Table of Contents**

## **RIXSON**

Tools and Rules
Service Center Business Hours
Holiday Schedule76
Ordering Protocol
Trademark Use Policy77
E-Business78
Fax Program79
Limited Warranty80
Terms and Conditions81
Finish Definitions83
Heavy_Duty Floor Closers84
Offset Hung
27, 127, 427, 327, L27, Q27, HM27, 20
Single Acting Center Hung
28, H28, 328, 428, EH28
Double Acting Center Hung
30, 40, H40
Shallow Depth Floor Closers95
Offset Hung
51, 53, Q51, HM51
Single Acting Center Hung
50, 5040
Double Acting Center Hung
5020
Specialty Closers
Duo Chek® Double Acting Floor Closers
10, 12, 15, 16
Gate Closers
354, 355, 356, 357, 359
Security Closers
SEĆ27
Exterior Gate Closers
1351
<b>Door Control Accessories</b> 107
Caster
Special Cement Cases
Cover Pans
Applied Stop
Installation Tools

Overhead Concealed Closers
Pivots and Pivot Sets
Checkmate® Stops & Holders127
<b>Thresholds</b>
<b>Electromagnetic Door Holder/Releases</b> 137
Electrified Closer/Holders
<b>Parts</b> 144

## **Tools and Rules**

#### SERVICE CENTER BUSINESS HOURS

ASSA ABLOY Door Security Solutions

Customer Service - Monroe

1902 Airport Road Monroe, NC 28110 Tel: (800) 438-1951 Fax: (800) 338-0965

Hours of Operation

8:00 a.m. – 4:30 p.m. (Eastern)

ASSA ABLOY Service Center Inc. – Southwest

5678 Concours Street Ontario, CA 91764 Tel: (909) 593-2100 Fax: (909) 593-2500

Hours of Operation

7:30 a.m. - 4:00 p.m. (Pacific)

Norton Technical Product Support

3000 Highway 74 East Monroe, NC 28112 Tel: (877) 974-2255 Fax: (704) 233-1608

**Hours of Operation** 

8:00 a.m. - 4:30 p.m. (Eastern)

ASSA ABLOY Door Security Solutions Canada

Customer Service – Vaughan

160 Four Valley Drive Vaughan ON L4K 4T9 Tel: (800) 461-3007 Fax: (800) 461-8989

**Hours of Operation** 

8:00 a.m. – 4:30 p.m. (Eastern)

#### **HOLIDAY AND INVENTORY SCHEDULE\***

Norton Door Controls will be CLOSED on the following dates:

USA Canada

April 2 May 31 July 5 September 6

November 25, 26 December 23, 24

October 29, 30 (Inventory)

April 2: Good Friday May 24: Victoria Day July 1: Canada Day August 2: Civic Holiday September 6: Labour Day October 11: Thanksgiving Day December 25: Christmas Day December 26: Boxing Day

<sup>\*</sup> Dates subject to change

#### **ORDERING TIPS**

- Please submit Quick Ship Product Orders and Factory Product Orders on separate order forms.
- If you have a Quote, please include it with the purchase order. Orders without this information included may be delayed.
- Be sure to include Finish for all Closers and Most Accessories.
- Be sure to include Voltage on 7100SZ's, 7200's and Power Track® orders.
- Be sure to include Door Width for Unitrol® (UNI's) orders.
- Be sure to include Handing for all #2 Holders, 78-B/F's, 7100SZ's, 7200's, 7900's and Security Closers.
- Be sure to include RA or PA Arms for 78-B/F's.
- Be sure to include Size on 7100SZ's and 7200's.
- Be sure to include Depth of Reveal for Unitrol's Top Jamb (UNIJ's).

#### **CHECKLIST**

Before placing your order, check for the following...

- Purchase Order on Company Letterhead
- Purchase Order is Legible
- Purchase Order Number
- Account Number
- Ship To Address
- Contact Person for Additional Information Requirements
- Pricing Requirements Buying Program or CPQ (please attach)
- Quick Ship Order (Quick Ship Order Form or Stock #'s Included)
- Handing (#2 Holders, 78-B/F's, 7100SZ's, 7200's, 7900's and Security Closers)
- Door Width (UNI's)
- Finish (all Closers, most Accessories)
- Size (7100SZ's, 7200's)
- Voltage (7100SZ's, 7200's, Power Track®)
- Depth of Reveal (UNII's)
- Arms (RA or PA for 78B/F's)

#### **ORDER FORM**

It is recommended that the Door Closers Order Form included on page 6 of this price book be used when placing orders for Norton® products. Copies of this form can also be printed from our website (www.nortondoorcontrols.com).

FAX TO: 800.338.0965

# **Door Closers Order Form**

			FOR OFFICE ONLY					
SOLD TO ADDRESS	SHIP TO ADDRESS	OR CPQ NUMBER	Description Options Plated closers must specify plastic or metal cover. If not specified, plastic will be shipped. Size needed.					
DATE REQUESTED		BUYING PROGRAM OR CPQ NUMBER	HANDS RH or LH 78-B/F, 7900 Electromech 7200, Metal Covers, HO					
ASE CHECK PARTIAL SHIP SHIP COMPLETE	CONTACT PERSON PHONE # FAX #	MARKS  If markings are required, purchase order will be entered to the factory. See  Stock Condensed Order Form to include appropriate information.	Door Width Depth Of Reveal UNIT- Depth of reveal UNIT- Door Width					
PLEASE CHECK	P.O. DATE	MARKS If markings are required, pur Stock Condensed Order F	Voltage Electromech- Power Track® AC/DC					
			<b>Finish</b> <i>Required</i>					
#			Model Number Required					
CUSTOMER ACCOUNT #	CUSTOMER P.O. #	SHIP VIA	<b>QTY</b> Required					

#### **Tools and Rules**

#### WEBSITE

For the latest information regarding Norton® products, visit our website at www.nortondoorcontrols.com. The site is easy to navigate and gives quick access to catalogs, templates, installation instructions, product bulletins, etc.

#### TEMPLATES AND INSTALLATION INSTRUCTIONS

All Norton® templates and installation instructions are available on our website.

#### Extranet

Visit www.nortondoorcontrols.com to sign up for Extranet access. To sign up for Extranet, follow the simple instructions listed below. Register today and start enjoying the many benefits! Extranet offers anytime access to:

- Order Status
- Order Check by P.O.
- Stock Status Check
- Cross Reference Guide
- Newsletters
- Online Store
- Contact WebPrimary
- Extended Literature (Price Books, Order Forms)
- Fax Program Sign Up
- Order Acknowledgements
- Invoices
- Return Good Authorizations

#### How to sign up for Extranet access:

- Step 1: Visit our website at www.nortondoorcontrols.com.
- Step 2: Double-click Extranet icon (top right corner).
- Step 3: Complete ASSA ABLOY Door Security Solutions Extranet sign-up form.



#### **FAX PROGRAM**

To receive company Acknowledgements, Invoices and Return Good Authorizations quickly and efficiently, sign up for the Fax Program. Note: eBusiness User ID and Password required (refer to page 7)

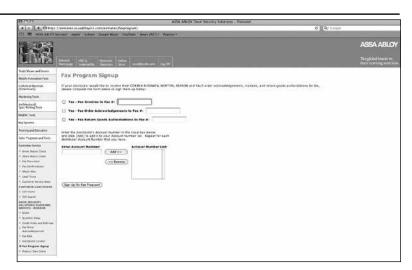
Step 1: Log onto eBusiness

Step 2: Click on "Customer Service" tab (left side of screen)

Step 3: Click on "Fax Program Signup"

Step 4: Fill in appropriate information

Step 5: Click on "Sign Up For Fax Program"



#### ASSA ABLOY

USA & Canada Prices Effective May 1, 2021

## **Terms and Conditions**

#### For Terms & Conditions and Warranty information pertaining to product sales in Canada, please visit www.assaablov.ca/terms.

#### **ACCEPTANCE**

Norton reserves the right to decline an order, in whole or in part, when the type or quantity of goods or credit worthiness of the Purchaser is not satisfactory to us in our sole and absolute discretion. Purchase Orders, Quote Requests, Acknowledgements or the like issued by the Purchaser that have contrary standard terms and conditions are not binding on Norton, unless such terms and conditions are approved in a separate written agreement by Norton® authorized representatives. In the event of an acceptance of Purchaser's Purchase Order by Norton, the Purchaser agrees that such acceptance is solely conditioned on Purchaser's acceptance of the terms and conditions set forth in this instrument, regardless of the terms and conditions specified in Purchaser's Purchase Order. The terms and conditions in Purchaser's Purchase Order which conflict with the terms and conditions of this instrument shall be disregarded and are hereby rejected, and this instrument shall constitute the entire agreement between Norton and the Purchaser

In the event that Norton does not enforce or require strict performance of any term or condition hereof, or of any other document, instrument or other agreement relating to goods sold, such lack of enforcement or requirement of strict performance will not waive, affect or diminish any right of Norton to enforce or require strict performance of such term or condition in the future.

#### **PRICES**

All prices are subject to change without notice and are not guaranteed. All shipments will be made at prices in effect at the time of shipment.

Possession of this price list does not constitute an agreement to sell. We reserve the right to correct clerical, stenographic and other obvious errors at any time.

#### TFRMS

Invoices dated the 1st through the 15th will be due for 2% discount on the \*10th of the following month. Invoices dated the 16th through the 31st will be due for 2% discount on the \*25th of the following month. \*Net immediately thereafter. (Norton retains the right to sell or to decline to sell to any Customer for any reason whatsoever that in its judgment is deemed sufficient.)

It is understood that Norton may impose and charge a finance charge which is the lesser of one and one-half percent (1-1/2%) per month or the highest rate allowed by law on any amount which becomes past due and delinquent. Additionally the Customer shall be responsible for all collection costs, court costs and reasonable attorney's fees (where allowed by law) in connection with the recovery of any delinquent amount.

All orders are shipped FOB factory/warehouse, except as expressly provided below. When delivered to the Transportation Company, the Purchaser assumes the risk of loss or damage in transit.

Customer orders with net product value in excess of \$3,000.00 will be shipped prepaid by NORTON's carrier of choice to a single destination point in the United States. Orders for Norton and RIXSON goods can be combined on one purchase order to meet the \$3,000.00 minimum value for prepaid shipping.

Customer orders with net product value less than \$3,000.00 will be shipped prepaid by NORTON's carrier of choice and freight and handling charges will be added to the Customer's invoice.

A minimum freight and handling charge of \$25.00 will be charged on orders with net product value of \$600.00 or less.

For orders with net product value greater than \$600.00 and less than \$3,000.00, freight charges will be calculated as a percentage of the net invoice value and will be added to Customer's invoice. The percentage is based on the National U.S. Average On Highway Diesel Fuel Prices as reported by the US Department of Energy in effect at the beginning of each quarter. On the first Monday of each quarter, the new rate will be published on the NORTON and Door Security Solutions extranet and will go into effect on the 2nd Monday of the quarter. Please refer to the NORTON distributor extranet for the rate chart and information on the current freight charge percentage. The percentage in effect at the time of shipment of the order will be charged.

If a customer provides their own freight account # for the freight charges, NORTON will apply a handling fee of \$25.00 to the invoice.

Expedited shipping options – If the customer requests an expedited method of shipment such as "Next Day Air" the charges will be prepaid by NORTON and the full rate for the service, as published by the carrier, will be added to the customer's

Packing - NORTON will pack, mark and ship the products according to its standard procedures for shipment, unless the parties agree, in writing, that NORTON will comply with any special instructions provided by the customer. Special instructions must be submitted, in writing, at time of order placement. Compliance with special instructions may result in an increased price.

#### MINIMUM ORDER

Minimum order value for complete product is \$250.00 net product value. The minimum order value for parts orders is \$100.00 net product value. In the event that the net product value does not meet the required net minimum, NORTON may, at its sole discretion (a) apply a minimum order charge, (b) reject the order or (c) waive the minimum requirement provided that the waiver of the requirement for one order shall not constitute a waiver of the requirement for any future orders.

#### QUOTATIONS

If Norton elects to offer a quote, such quote will be valid for one hundred eighty (180) days. Complete shipment of the order must be accepted by Purchaser within standard lead times.

The quote number must be referenced on the order. Any invoiced order that has the incorrect discount applied to it and did not have the quote number written on the order will have a service fee of \$100.00 net DEDUCTED from any sales credit issued for the difference in discount.

The quote is null and void if the Purchase Order does not include **ALL** product lines listed on the quote or if the quantities for any item covered by the quote deviate by 10% or more.

With the issuance and acceptance of a quote for the purchase of products, the Purchaser agrees that products so purchased will not be resold or transferred to any Distributor not authorized by Norton to sell its products. This would be inclusive of branches of the quoted Distributor. Failure to abide by this restriction may result in the Distributor's ineligibility for Quotations, or other actions in Norton's discretion.

Norton and its sales representatives reserve the right, in their sole discretion and for any reason, to refuse a Distributor's request to quote a price other than Norton standard list price and regardless of whether Norton or its sales representatives have previously quoted discounted prices to the Distributor on some or all of its orders.

#### NON-CATALOGED PRODUCTS

Products not cataloged or listed in this price book will be considered as special products, and will not be manufactured without prior written approval from

A minimum special handling charge of \$50.00 will be added for non-cataloged product. Any additional labor or material required will be charged accordingly.

Special products require special handling, and therefore standard lead times may not apply. Please consult with your Norton® Sales Representative for further details.

#### CHANGES/CANCELLATION OF ORDERS

Changes or cancellations to an order will result in a charge of costs for material and labor expenses that have been incurred prior to notification from Customer. If products have already been made and or are located in the shipping room, the 45% change/cancellation fee will apply. Handling charges are billed on Customer's original order.

All Non-Cataloged Goods and NORTON Quick Ship Orders may not be changed or cancelled.

All change requests for goods, other than for the reasons stated above, must be submitted in writing to Customer Service within two (2) business days of receipt of acknowledgment of the order.

USA & Canada Prices Effective May 1, 2021

### **Terms and Conditions**

## For Terms & Conditions and Warranty information pertaining to product sales in Canada, please visit www.assaabloy.ca/terms.

#### ADD-ON ORDERS TO QUOTE

Any new order requesting special pricing to match an existing quote number, which has already been ordered, will be accepted up to sixty (60) days after the acknowledgement of the original order. All add-on orders must reference the original factory order number and the corresponding quote number to receive the quoted pricing discount. Add-on orders for stock will not be accepted.

#### **PACKAGING**

Many items are defined as to Case Lot Packaging or Minimum Order. The Case Lot policy does not apply to hardware to be used on a specific hardware project.

#### **DELIVERY**

Orders will be acknowledged and given a scheduled delivery date based on estimated manufacturing lead times. Complete information is required to process all orders. Orders with insufficient information for processing (i.e. door sizes, handing, etc.) may be subject to extended lead times which are relative to the time required in obtaining the necessary information for order processing. Manufacturing lead time will begin once all information is received to process an order. Norton will use reasonable efforts to deliver products as estimated, but makes no guarantees as to delivery dates.

Norton will not be liable for back charges incurred based on availability of product or as a result of delays in delivery caused by insufficient information required to process an order.

Norton will not be held responsible for delays in delivery caused by strikes, fires, floods or any other causes beyond our control, including the delivery of material to us. Under no circumstances shall Norton be liable or accountable for consequential damages due to failure of delivery.

#### CLAIMS

In the event of Company or Customer error, claims for shortages, pricing errors and/or incorrectly filled orders must be submitted in writing to Customer Service within thirty (30) days from receipt of material.

Any claims for shortages or damage by the Carrier must be made by the Customer directly to the Carrier.

#### INVOICE DEDUCTION

A NORTON Sales Representative or Customer Service Representative must be notified of any disputed invoices within sixty (60) days from the date of invoice. Deductions should only be taken for the disputed amount and the balance of the invoice is due and payable within standard payment terms.

#### RETURNED GOODS

It is the policy of Norton to not accept returns of any materials that are correctly furnished as per the Distributor's Purchase Order. Return of product due to customer order error or accommodation must be pre-arranged with Norton and approved in writing by Sales Management.

No Returns accepted for the following: Specials, Anything Used, Discountinued, Modified, or Damaged Product, Electrical Products, Incomplete Products (e.g. arms, covers brackets, etc) or 10B Finished products.

All products returned as "Goodwill" must meet the following criteria to be considered a return:

- Be in original, unmarked and undamaged cartons.
- Be valued in excess of \$250.00 net.
- Shipped and invoiced within the previous 120 days.
- Can't be custom, non-cataloged goods, Norton Quick Ship or 10B Finished products.

A **MINIMUM** reprocessing fee of **45%** will be charged. Upon receipt and verification by Norton that the returned merchandise meets the foregoing conditions, a credit will be issued for the original invoice amount less the **MINIMUM 45%** reprocessing fee. Defective goods and "Goodwill" products that meet the foregoing criteria may be returned by fulfilling the following conditions:

- Send an RGA request in writing to the NORTON Sales Representative serving the Purchaser's area.
  - Ensure the RGA labels that are sent to Purchaser by Norton are visible on return goods shipment.
  - Ensure that the RGA number appears on the return shipment label and is
  - Return the authorized merchandise within sixty (60) days from the date of RGA issuance date.
  - Return shipments must be freight prepaid to the location specified on the RGA. Norton is not liable for damages to product during shipping.

No credit may be taken or issued prior to RGA approval and receipt of product. All defective goods within the terms of our limited warranty may be returned for credit or replacement.

#### **TAXES**

Prices do not include any present or future Federal, State, or Local property, license, privilege, sales, use, excise, gross receipts or other like taxes or assessments, which may result from transactions or any services performed in connection herewith.

#### **GOVERNING LAW**

The rights and obligations of the parties shall be governed by the laws of the State of North Carolina, excluding any conflicts of law provisions. The United Nations Convention on Contracts for the International Sale of Goods shall not apply to this Agreement.

#### **LIMITED WARRANTY**

The Terms and Conditions outlined above are subject to Norton's Limited Warranty, which is included in this Price List and incorporated herein by reference.

#### PRODUCT MODIFICATIONS

NORTON products are not designed or intended for aftermarket modification. The warranty on NORTON products becomes void if the product is modified in any way, regardless of whether the modification causes or contributes to any alleged defect. Warranty voiding modifications include, but are not limited to, third-party electrification of non-electric products and/or the installation of non-approved or non-Norton components.

If a NORTON product is modified it no longer meets industry certification and quality control standards applicable to the original product and is no longer a genuine NORTON product. A modified product may not be sold as a NORTON product and no NORTON trademarks or certification marks based on the original NORTON product, such as U.L. or ANSI/BHMA marks, may appear anywhere on the modified product or on any packaging, literature, or instructions sold with the modified product.

All original NORTON packaging and literature carries NORTON trademarks and must be destroyed if the original NORTON product is modified. Portions of the product that carry a NORTON trademark or certification mark must be discarded and/or replaced by the party making the modification. U.L. and other certification testing and marking are also the responsibility of the party making modification. The use of NORTON trademarks on modified products constitutes trademark infringement.

#### TECHNICAL INFORMATION AND ADVICE

(a) All designs, data, and specifications provided by Company are proprietary and will not be disclosed or reused by Customer without the prior written consent of Company; (b) Company assumes no obligation or liability for any advice given by Company, the results obtained, or damages incurred, and all such advice is given and accepted at Customer's risk.

#### RETROFITTING FIRE DOOR APPLICATIONS

Any retrofit or other field modification to a fire rated opening can potentially impact the fire rating of the opening and NORTON makes no representations or warranties concerning what such impact may be in any specific situation. When retrofitting any portion of an existing fire rated opening, or specifying and installing a new fire-rated opening, please consult with a code specialist or local code official (Authority Having Jurisdiction) to ensure compliance with all applicable codes and ratings.

USA & Canada Prices Effective May 1, 2021

ASSA ABLOY

## For Terms & Conditions and Warranty information pertaining to product sales in Canada, please visit www.assaabloy.ca/terms.

#### LIMITED WARRANTY

Yale Security Inc® (the "Company") warrants that its products sold under the NORTON trade name in the United States of America and Canada are free from defects in workmanship and materials under normal use and service.

This warranty does not cover defects or damage arising from improper installation, lack of or improper maintenance, improper storage, shipping and handling, ordinary wear and tear, misuse, abuse, accident, unauthorized service, use with unauthorized non-Norton products or parts or the effects of erosion, or corrosion on the finish. This warranty is void if any modification is made to the product, regardless of whether the modification causes or contributes to the alleged defect. All modifications are made at the risk of the party making the modification.

The only liability of the Company in tort or contract whether under this warranty or otherwise shall be limited to the repair or replacement of any product or component part which shall prove defective as covered by this warranty.

The warranty period after delivery to the original purchaser in all cases is as follows:

#### **NORTON Door Controls:**

5600 Series	.1 year
5500, 5700, 5800 ADAEZ®, 6000, 6300, 7100SZ SafeZone®, 7200 Electromechanical, 7700 PowerTrack® Series	.2 years
160, 1700, 9300BC Series	.5 years
78B/F, 210, 410, 2800ST, 7900 Series	. 10 years
7500, 7700 (discontinued Jan. 2015), 8000, 1600, 9500, 9540 Series	.25 years*

The Company will not pay for the cost of repair performed other than in accordance with this warranty. Written notice of a product or component part believed to be defective as covered by this warranty should be sent to Yale Security, Inc. 1902 Airport Road, Monroe, NC 28110, and should include your name and address, an identification of the product or component part and a brief description of the defect. Upon receipt of such notice, the Company will inform you where to ship such product or component part, shipping charges prepaid, for examination and, in the event such examination reveals defect covered by this warranty, the product will be repaired or replaced.

THIS WARRANTY IS IN LIEU OF ALL OTHER EXPRESS WARRANTIES. TO THE EXTENT PERMITTED BY LAW, ALL IMPLIED WARRANTIES ARE LIMITED TO THE DURATION OF THIS WARRANTY. YALE SECURITY INC. SHALL NOT BE LIABLE FOR ANY INCIDENTAL OR CONSEQUENTIAL DAMAGES.

SOME STATES DO NOT ALLOW LIMITATIONS ON HOW LONG AN IMPLIED WARRANTY LASTS OR THE EXCLUSION OR LIMITATION OF INCIDENTAL OR CONSEQUENTIAL DAMAGES, SO THE ABOVE LIMITATIONS OR EXCLUSIONS MAY NOT APPLY TO YOU. THIS WARRANTY GIVES YOU SPECIFIC LEGAL RIGHTS, AND YOU MAY ALSO HAVE OTHER RIGHTS, WHICH VARY FROM STATE TO STATE.

\*Product must be manufactured after August 1, 2012.

# Trademark Use Policy: ASSA ABLOY Americas

The following policy ("Policy") of ASSA ABLOY Americas ("ASSA ABLOY"), and all of its affiliated group companies (collectively, the "Group Companies"), applies to the use of certain intellectual property of all such Group Companies, including all trademarks, names, logos, product images, and related information (the "ASSA ABLOY Marks"). ASSA ABLOY Marks are proprietary and critical to the success of ASSA ABLOY and the Group Companies, and may only be used in strict compliance with this Policy. This Policy covers any person or entity reselling any product of any Group Company with the consent of such Group Company (each, an "Approved Reseller"). Each Approved Reseller has a non-exclusive right to use certain of the ASSA ABLOY Marks relating to any of the Group Companies for which it is an Approved Reseller, subject to the following conditions:

- (1) Approved Reseller's use of ASSA ABLOY Marks must be truthful, fair, and not misleading;
- (2) Approved Reseller's advertising must clearly indicate that it is advertising of the Approved Reseller, and is not advertising of ASSA ABLOY;
- (3) Approved Reseller may not use any ASSA ABLOY Marks as part of or in connection with a domain name;
- (4) Approved Reseller's advertising must not imply or suggest an association between the Approved Reseller and ASSA ABLOY other than that of buyer and seller;
- (5) Approved Reseller's use of ASSA ABLOY Marks must be a positive representation of ASSA ABLOY, the Group Companies, and their products;
- (6) Approved Reseller's trade name must be more predominant on Approved Reseller's advertising than the ASSA ABLOY Marks;
- (7) Approved Reseller's use of ASSA ABLOY Marks must include the trademark symbol ® or TM, as appropriate, along with the following trademark legend printed in legible text on the Web page or document containing ASSA ABLOY Marks: "[describe ASSA ABLOY Marks] are trademarks or registered trademarks of ASSA ABLOY, Inc. or one of its affiliates in the United States and other countries.";
- (8) Approved Reseller must not make modifications of any ASSA ABLOY Marks; and
- (9) Approved Reseller may use only ASSA ABLOY Marks associated with the Group Companies for which it is an Approved Reseller (e.g., an Approved Reseller that sells Group Company X products but not Group Company Y products may use Group Company X trademarks in connection with its sale of Group Company X products, but may not use Group Company Y trademarks).

ASSA ABLOY reserves the right to review Approved Reseller's usage of ASSA ABLOY Marks at any time and may:

- (a) require changes to the use of ASSA ABLOY Marks at any time in its sole discretion, which changes must be implemented within 30 days of written notice to Approved Reseller;
- (b) condition the use of ASSA ABLOY Marks on ASSA ABLOY's prior approval of such use, which approval may be withheld in its sole discretion;
- (c) revoke permission to use ASSA ABLOY Marks at any time for any or no reason upon 30 days prior written notice to Approved Reseller; and
- (d) revoke permission to use ASSA ABLOY Marks immediately upon notice to Approved Reseller in the event Approved Reseller is in violation of this Policy, or of any other agreement with ASSA ABLOY or any Group Company.

Approved Reseller's right to use ASSA ABLOY Marks in no way conveys to Approved Reseller any proprietary or economic interest in any ASSA ABLOY Marks. Use of ASSA ABLOY Marks in violation of this Policy may result in severe civil and criminal liabilities. ASSA ABLOY will vigorously enforce this Policy by seeking all appropriate legal remedies, including, but not limited to, pecuniary damages and injunctive relief.

ASSA ABLOY

Norton offers waterborne acrylic, polyester powder coat and plated finishes. Custom finishes are available on special order. Not every finish is available on every closer series; please refer to product catalog or customer service for confirmation. Prices listed in this book are for waterborne (sprayed) or powder coat finishes. Additional charges apply for plated finishes.

ANSI/BHMA	DESCRIPTION
689	Aluminum
690	Dark Bronze
691	Light Bronze
693	Black
694	Medium Amber
696	Satin Brass
613E	Dark Oxidized Satin Bronze - Equivalent
BSP	Black Suede
WSP	White Suede

Closer bodies and plastic covers are available in waterborne acrylic finishes; arms and metal covers are available in powder coat or plated finishes.

ADDITIONAL PLATING CHARGES					
SERIES 8501, 7500, 9500, 9540	605, 606, 611, 612, 619, 625, 626				
Arm	ADD \$340.00				
*Cover - Metal	ADD \$234.00				
Drop Plates	ADD \$205.00				
Sex Nuts	ADD \$32.00				
Soffit Plates	ADD \$104.00				

ANSI/BHMA	DESCRIPTION
605^	Bright Brass
606^	Satin Brass
611^	Bright Bronze
612^	Satin Bronze
619^	Satin Nickel
625^	Bright Chrome
626^	Satin Chrome

^ Designates plated finishes.

ADDITIONAL PLATING CHARGES				
SERIES 1600BC, 1601	605, 606, 611, 612, 619, 625, 626			
Arm	ADD \$340.00			

ADDITIONAL PLATING CHARGES				
SERIES 7900, 7970	605, 606, 611, 612, 619, 625, 626			
Arm	ADD \$340.00			
Dress Plates	ADD \$340.00			

<sup>\*</sup>Metal cover suffix "M" to closer model number. Cost of metal cover included in additional charge.

#### **SPECIAL FINISHES:**

* Contact factory for availability  * A set-up fee will be added to EACH purchase order that lists <b>non-standard sprayed or powder coat finishes.</b>	ADD \$857.00
Discount 50% only. Fee will appear as a separate line item on invoice: SETUPDCG.	
<b>600</b> special rust inhibiting prime coat.	ADD \$38.00
LEAD LINED METAL COVER	ADD \$192.00
<b>GROMMET NUTS</b> ¹: Suffix "TBGN" to model number. Ordered with closer - PKG of 4 each	N/C
SEX NUTS <sup>1</sup> : Bolts excluded Ordered with closer - Sprayed Steel - PKG of 4 each Ordered with closer - Stainless Steel - PKG of 4 each Ordered with closer for 2-1/4" thick doors	ADD \$2.00 ADD \$88.00 ADD \$72.00
Torx® TOOL KIT #20-0040-0868-005 Includes one handle/driver and six bits; T10, T15, T20, T25, T27 and T30 Note: Furnished no charge with first 30 closers. Another kit furnished with each additional 52 closers.	ADD \$194.00

<sup>&</sup>lt;sup>1</sup>See page 54 for packages.

#### DOOR CLOSER PAINT (PRICE PER CAN)

(12 cans per carton)

MODEL NO.	PRODUCT DESCRIPTION	LIST PRICE
1A	Aluminum Spray Paint (689)	
2BZ	Light Bronze Spray Paint (691)	
5S Dark Bronze (STAT) Spray Paint (690)		\$38.00
6SB	Gold Spray Paint (696)	
78BSP	Black Suede Powder Coat (BSP)	

ASSA ABLOY

USA & Canada Prices Effective May 1, 2021



#### **2 DOOR HOLDER**

MODEL NO.	PRODUCT DESCRIPTION	APPROX. SHIPPING WEIGHT (lbs)	<b>LIST PRICE</b> (689, 690, 691, 693, 694, 696)	
2	Door Holder	2	\$255.00	
2 x 1618D	Door Holder x 1618D Bracket	3		
9-B, 9-B/C, 9-E/F	Adaptor Plates		\$112.00	



78-B/F SERIES

(4 per case)

#### **NON-HOLD OPEN**

MODEL NO.	PRODUCT DESCRIPTION	APPROX. SHIPPING WEIGHT (lbs)	LIST PRICE (689, 690, 691, 693, 694, 696)	
78B/D-RA	Regular Arm			
78E/F-RA	Regulai Ailli		\$1,278.00	
78B/D-PA	Parallel Arm		\$1,270.00	
78E/F-PA	raidilei Ailli	10		
78B/D-DA*	Delayed Action (Regular Arm Only)		\$1,325.00	
78E/F-DA*	Delayed Action (Regular Arm Only)			
78B/D-PRA	Parallel Rigid Arm		\$1,303.00	
78E/F-PRA	r didiler Nigiu Airii			
^UNI78B/D	Unitrol® Arm	13	\$1,548.00	
^UNI78E/F	Official Affili	15	\$1,546.00	
HOLD OPEN				
78B/D-PRHA	Parallel Rigid Hold Open Arm	11	\$1,363.00	
78E/F-PRHA	raranei Rigiu Holu Open Alin	11	\$1,203.00	
^UNI78B/D-H	Unitrol® Hold Open Arm	13	\$1,642.00	
^UNI78E/F-H	Onition- Hold Open Ailli	10	\$1,U <del>1</del> 2.UU	

<sup>^</sup>When Ordering Specify Door Width. \*Specify hand - not field reversible.

#### **BACKPLATES AND DROP PLATES**

MODEL NO.	PRODUCT DESCRIPTION	LIST PRICE (689, 690, 691, 693, 694, 696)
88	Parallel Arm Drop Plate	\$118.80
9-B		\$112.00
9-B/C	Adaptor Plate	
9-E/F		

#### **ACCESSORIES**

1-B/F	Soffit Bracket	\$193.00
2-B/F	Corner Bracket	
5-B/F	Comer Bracket	\$204.00
6-B/F	Adjustable Bracket	
7-B/F	Offset Adjustable Bracket	\$296.00
8-B/F	Combination Bracket	\$204.00
*1618	Standard Soffit Plate, Non-Hold Open	\$34.50
*2018	Soffit Bracket (Mounting Between Doors)	
*2018B	Narrow Frame/Removable Stop Soffit Plate	¢40.00
*2018D	Blade/Applied Stop Soffit Plate	\$48.60
*20185	Extra-Clearance Offset Soffit Plate	
*2019L	Flush Rabbeted Transom Angle Bracket	\$35.90
^20195	Standard Spacer Block	\$11.20
*2022	Flush Transom Angle Bracket	
*2403B		¢40.00
*2403-3/4	Molded/Bull Nose Trim Bracket	\$48.60
80		
**6190	Unitrol® Soffit Plate Support Bracket	\$52.90
6191	Unitrol® Wide Frame Reinforcing Kit	\$66.40
6890	Narrow Frame Support Bracket	¢c0.70
6891	Clearance/Support Blade Stop	\$60.70

<sup>\*</sup>No charge when ordered with closer.

When ordering 6191 in place of 6190, no extra.

<sup>\*\*</sup>Furnished standard with all Parallel Arm Unitrols, no extra.

<sup>^</sup> Furnished standard with NHO and HO heavy-duty arms (PRA, PRHA)



160 SERIES (6 per case)

MODEL NO.	PRODUCT DESCRIPTION	APPROX. SHIPPING WEIGHT (lbs)	LIST PRICE (689, 690)
161BFxTPN	Tri-Packed (Regular, Parallel, Top Jamb Mounting), Adjustable size 1-4, Non-Hold Open	- 6	\$207.00
161BFxOP2	Tri-Packed (Regular, Parallel, Top Jamb Mounting), Adjustable size 1-4, Non-Hold Open, Packed with Cover		\$231.00
164xTPN	Tri-Packed (Regular, Parallel, Top Jamb Mounting), Size 4, Non-Hold Open		\$194.00
161BFxTPH	Tri-Packed (Regular, Parallel, Top Jamb Mounting), Adjustable size 1-4, Hold Open		\$256.00

#### **ACCESSORIES**

160P	Cover	\$20.00



210 SERIES (4 per case)

#### Adjustable spring sizes 1-6

MODEL NO.	PRODUCT DESCRIPTION	APPROX. SHIPPING WEIGHT (lbs)	LIST PRICE (689, 690)
210xTPN	Tri-Packed (Regular, Parallel, Top Jamb Mounting); Non-Hold Open	6.5	\$250.00
210xTPH	Tri-Packed (Regular, Parallel, Top Jamb Mounting); Hold Open	0.5	\$338.00
210xHDN	Heavy-Duty, Non-Hold Open Arm with Removable Stop	7.75	\$358.00
210xHDH	Heavy-Duty, Hold Open Thumbturn Arm with Removable Stop	1.15	\$389.00

#### **ACCESSORIES**

210P	Cover	\$30.00
SP210	Screw pack (TPN arm)	\$12.00



410 SERIES (3 per case)

#### Adjustable spring sizes 1-6

MODEL NO.	PRODUCT DESCRIPTION	APPROX. SHIPPING WEIGHT (lbs)	LIST PRICE (689, 690)
410xTPN	Tri-Packed (Regular, Parallel, Top Jamb Mounting); Non-Hold Open		\$440.00
410xTPH	Tri-Packed (Regular, Parallel, Top Jamb Mounting); Hold Open	12	\$474.00
410DAxTPN	Tri-Packed, Non-Hold Open, Delayed Action		\$485.00
410xHDN	Heavy-Duty, Non-Hold Open Arm with Removable Stop		\$499.00
410xHDH	Heavy-Duty, Hold Open Arm with Removable Stop	14	\$533.00
410xCPS	Heavy-Duty, Non-Hold Open Arm w/ Removable Stop and Spring Buffer	14	\$632.00
410xCPST	Heavy-Duty, Hold Open Arm w/ Removable Stop and Spring Buffer		\$666.00

#### **BACKPLATES AND DROP PLATES**

410RDP	Narrow Frame Drop Plate (Regular Arm)	\$02.00
410PDP	Narrow Top Rail Drop Plate (Parallel Arm)	\$92.00

#### **ACCESSORIES**

410COV	Cover	\$31.00



#### 1600BC SERIES - Specify Size 3 or 4

(6 per case)

#### **NON-HOLD OPEN**

MODEL NO.	PRODUCT DESCRIPTION	APPROX. SHIPPING WEIGHT (lbs)	<b>LIST PRICE</b> (689, 690, 691, 693, 694, 696, 613E, BSP, WSP)	
1600BC	Regular, Parallel, Top Jamb to 3" Reveal			
J1600BC	Top Jamb Only, Reveals 2-3/4" to 7"	8	\$262.00	
1680BC	Regular Low Profile Arm	0		
P1680BC	Parallel Low Profile Arm			
PR1600BC	Parallel Rigid Arm		\$287.00	
CLP1600BC	CloserPlus® Arm	9	\$329.00	
CPS1600BC	CloserPlus Spring™ Arm		\$492.00	
^UNI1600BC	Unitrol® Door Control	10	\$532.00	
*UNIJ1600BC	Top Jamb, Unitrol® Door Control	10	\$579.00	
CA1600BC	Cushion Stop Arm	8	\$329.00	

#### **HOLD OPEN**

1600BCH	Regular, Parallel, Top Jamb to 3" Reveal	8	\$311.00
J1600BCH	Top Jamb Only, Reveals 2-3/4" to 6-3/4"	٥	
PR1600BCH	Parallel Rigid Arm (Handed)		\$347.00
CLP1600BCT	CloserPlus® Arm	9	\$392.00
CPS1600BCT	CloserPlus Spring™ Arm		\$556.00
^UNI1600BCH	Unitrol® Door Control	10	\$626.00
*UNIJ1600BCH	Top Jamb, Unitrol® Door Control	10	\$687.00

<sup>\*</sup>When Ordering Specify Reveal.

^When Ordering Specify Door Width.

Note: Sex Nuts furnished standard with PR, CLP, CPS and UNI arms.

#### **OPTION**

Р	Cover suffix "P" to model number	Add \$20.00
---	----------------------------------	-------------

Refer to page 12 for plating charges.

#### 1601 SERIES - Adjustable Sizes 1 thru 6

(6 per case)

#### **NON-HOLD OPEN**

MODEL NO.	PRODUCT DESCRIPTION	APPROX. SHIPPING WEIGHT (lbs)	LIST PRICE (689, 690, 691, 693, 694, 696, 613E, BSP, WSP)	
1601	Regular, Parallel, Top Jamb to 3" Reveal			
J1601	Top Jamb Only, Reveals 2-3/4" to 7"	0	\$262.00	
1681	Regular Low Profile Arm	8		
P1681	Parallel Low Profile Arm			
PR1601	Parallel Rigid Arm		\$287.00	
CLP1601	CloserPlus® Arm	9	\$329.00	
CPS1601	CloserPlus Spring™ Arm		\$492.00	
^UNI1601	Unitrol® Door Control	10	\$532.00	
*UNIJ1601	Top Jamb, Unitrol® Door Control	10	\$579.00	
CA1601	Cushion Stop Arm	8	\$329.00	

#### **HOLD OPEN**

1601H	Regular, Parallel, Top Jamb to 3" Reveal	8	\$311.00
J1601H	Top Jamb Only, Reveals 2-3/4" to 6-3/4"		
PR1601H	Parallel Rigid Arm (Handed)		\$347.00
CLP1601T	CloserPlus® Arm	9	\$392.00
CPS1601T	CloserPlus Spring™ Arm		\$556.00
^UNI1601H	Unitrol® Door Control	10	\$626.00
*UNIJ1601H	Top Jamb, Unitrol® Door Control	10	\$687.00

<sup>\*</sup>When Ordering Specify Reveal.

^When Ordering Specify Door Width.

Note: Sex Nuts furnished standard with PR, CLP, CPS and UNI arms.

#### **OPTIONS**

Р	Cover suffix "P" to list number	Add \$20.00
---	---------------------------------	-------------

Refer to page 12 for plating charges.

# 1600BCSS, 1601SS Corrosion Resistant Closers

#### 1600BCSS SERIES - Specify Size 3 or 4

(6 per case)

#### **NON-HOLD OPEN**

MODEL NO.	PRODUCT DESCRIPTION	APPROX. SHIPPING WEIGHT (lbs)	LIST PRICE (689, 690, 691, 693, 694, 696, 613E, BSP, WSP)
1600BCSS	Regular, Top Jamb to 3" Reveal		
P1600BCSS	Parallel Arm	8	\$661.00
J1600BCSS	Top Jamb Only, Reveals 2-3/4" to 7"		

#### 1601SS SERIES - Adjustable Sizes 1 thru 6

(6 per case)

#### **NON-HOLD OPEN**

1601SS	Regular, Top Jamb to 3" Reveal		
P1601SS	Parallel Arm	8	\$661.00
J1601SS	Top Jamb Only, Reveals 2-3/4" to 7"		

Stainless Steel Closers not discounted beyond 50%. Excluded from Buying Program.

#### **1601SS OPTIONS ONLY**

P Cover suffix "P" to model number (Stainless Steel cover not available) Add \$20.	00
------------------------------------------------------------------------------------	----

#### **BACKPLATES AND DROP PLATES**

MODEL NO.	PRODUCT DESCRIPTION	<b>LIST PRICE</b> (689, 690, 691, 693, 694, 696, 613E, BSP, WSP)	
1687	Low Ceiling Clearance Drop Plate		
1688	Overhead Holder or Narrow Top Jamb Drop Plate	\$46.00	
1688C	Parallel Arm Drop Plate (used when optional cover is supplied)		
1699	Detrofit Adapter Plate	\$57.00	
2017	Retrofit Adaptor Plate	\$37.80	

#### **ACCESSORIES\***

*1618A	Standard Soffit Plate, Non-Hold Open	\$29.30
1618A-SS	Stainless Steel Soffit Plate	\$72.10
*1628H	Standard Soffit Plate, Hold Open	\$29.30
1647	Corner Bracket	\$141.00
*2018	Soffit Bracket (Mounting Between Doors)	
*2018B	Narrow Frame/Removable Stop Soffit Plate	¢40 CO
*2018D	Blade/Applied Stop Soffit Plate	\$48.60
*20185	Extra Clearance Offset Soffit Plate	
*2019L	Flush Rabbeted Transom Angle Bracket	\$35.90
2022	Flush Transom Angle Bracket	\$48.60
^20195	Standard Spacer Block	\$11.20
2019S-7/8	Spacer Block for use w/ 5/8" Stop and 1/4" Weatherstrip (PR, CLP, CPS only)	\$24.40
2019S-25	Spacer Block for Wide Soffit and 1/4" Weatherstrip (PR, CLP, CPS only)	\$37.00
*2403B		
*2403-3/4	Molded/Bull Nose Trim Bracket	\$48.60
80		
**6190	Unitrol® Soffit Plate Support Bracket	\$52.90
6191	Unitrol® Wide Frame Reinforcing Kit	\$66.40
6191B-25	Unitrol® Wide Frame Reinforcing for Wide Soffit and 1/4" Weatherstrip	\$117.30
6890	Narrow Frame Support Bracket	¢60.70
6891	Clearance/Support Blade Stop	\$60.70
1600P	Plastic Cover	\$43.00
1639	Pinion Cap	\$5.90

<sup>\*</sup> No charge when ordered with closer.

<sup>\*\*</sup> Furnished regularly with all Parallel Arm Unitrols, no extra.

<sup>^</sup> Furnished standard with NHO and HO heavy-duty arms (PR, CLP, CPS). When ordering 6191 in place of 6190, no extra.

# 1700 Closers and Accessories 2800ST Cam Action Door Closers



1700 SERIES (10 per case)

MODEL NO.	PRODUCT DESCRIPTION	APPROX. SHIP WT. (lbs)	LIST PRICE (689, 690)
1700	Regular, Parallel, Top Jamb, Non-Hold Open	3-1/2	\$263.00
1700H	Regular, Parallel, Top Jamb, Hold Open	4	\$300.00

#### **DROP PLATES**

N1756,N1757, N1758	Drop Plates	\$85.00
111170		



#### **2800ST CAM ACTION**

MODEL NO.	PRODUCT DESCRIPTION	APPROX. SHIP WT. (lbs)	LIST PRICE (689, 690, 691, 693, 694, 696)
2800ST	Pull Side, Non-Hold Open	8	\$636.00
2800STH	Pull Side, Hold Open		\$666.00
PS2800ST	Push Side, Non-Hold Open		\$636.00
PS2800STH	Push Side, Hold Open		\$666.00

#### **DROP PLATE AND RETROFIT PLATE**

2888	Push Side, Drop Plate	\$54.00



#### 7500 SERIES - Adjustable Sizes 1 thru 6

(4 per case)

#### **NON-HOLD OPEN**

MODEL NO.	PRODUCT DESCRIPTION	APPROX. SHIPPING WEIGHT (lbs)	<b>LIST PRICE</b> (689, 690, 691, 693, 694, 696, 613E, BSP, WSP)
7500	Regular, Parallel or Top Jamb to 3" Reveal		
S7500	Regular Arm Application Only		
JS7500	Top Jamb Application Only; 3" Maximum Reveal		
P7500	Parallel Arm Application Only		
J7500	Top Jamb Only, Reveals 2-3/4" to 7" (to 150°), 7786 Backplate Included		\$562.00
JL7500	Top Jamb Only, Reveals 2-3/4" to 7" (to 180°), 7786 Backplate Included	12	
J7530	Top Jamb Only, Reveals 0-3", 7786 Backplate Included	13	
7580	Regular Low Profile Arm		
P7580	Parallel Low Profile Arm		
7500ST	Pull Side Slide Track		
7540ST	Pull Side, Low Profile Slide Track		¢C20.00
PS7500ST	Push Side Slide Track		\$630.00
PS7540ST	Push Side, Low Profile Slide Track		
PR7500	Parallel Rigid Arm		\$587.00
CLP7500	CloserPlus® Arm	14	\$629.00
CPS7500	CloserPlus Spring™ Arm		\$792.00
^UNI7500	Unitrol® Door Control	15	\$832.00
*UNIJ7500	Top Jamb, Unitrol® Door Control	15	\$879.00

<sup>\*</sup>When Ordering Specify Reveal.

^When Ordering Specify Door Width.

Note: Sex Nuts furnished standard with PR, CLP, CPS and UNI arms.

Refer to page 12 for plating charges.

#### **ASSA ABLOY**

USA & Canada Prices Effective May 1, 2021

## 7500 Closers 7500SS Corrosion Resistant Closers

#### 7500 SERIES - Adjustable Sizes 1 thru 6

(4 per case)

#### **HOLD OPEN**

MODEL NO.	PRODUCT DESCRIPTION	APPROX. SHIPPING WEIGHT (lbs)	<b>LIST PRICE</b> (689, 690, 691, 693, 694, 696, 613E, BSP, WSP)
7500H	Regular, Parallel or Top Jamb to 3" Reveal		
J7500H	Top Jamb Only, Reveals 2-3/4" to 6-3/4" (to 150°)		\$611.00
JL7500H	Top Jamb Only, Reveals 2-3/4" to 6-3/4" (to 180°)		
7500STH	Pull Side Slide Track	13	
7540STH	Pull Side, Low Profile Slide Track		\$675.00
PS7500STH	Push Side Slide Track		\$07.5.00 
PS7540STH	Push Side, Low Profile Slide Track		
PR7500H	Parallel Rigid Arm (Handed)		\$647.00
CLP7500R	CloserPlus Ramp™ Arm	1.4	\$602.00
CLP7500T	CloserPlus® Arm	14	\$692.00
CPS7500T	CloserPlus Spring™ Arm		\$856.00
^UNI7500H	Unitrol® Door Control	15	\$926.00
*UNIJ7500H	Top Jamb, Unitrol® Door Control		\$987.00

\*When Ordering Specify Reveal.

Refer to page 12 for plating charges.

^When Ordering Specify Door Width.

Note: Sex Nuts furnished standard with PR, CLP, CPS and UNI arms.

#### 7500SS SERIES (Non-Hold Open Only)

(4 per case)

MODEL NO.	PRODUCT DESCRIPTION	APPROX. SHIPPING WEIGHT (lbs)	LIST PRICE (689, 690, 691, 693, 694, 696, 613E, BSP, WSP)
7500SS	Regular Arm or Top Jamb to 3" Reveal		
P7500SS	Parallel Arm	14	\$1,176.00
J7500SS	Top Jamb, Reveals 2-3/4" to 7"		

#### Stainless Steel Closers not discounted beyond 50%. Excluded from Buying Program.

#### **OPTIONS**

DA	Delayed Action suffix "DA" to model number	Add \$47.00	
PRO	Offset Soffit Plate prefix "PRO" to model number (N/A in Stainless Steel)	Add \$29.00	
EBC	Enhanced Backcheck suffix "EBC" to model number	Add \$38.00	
М	Metal Cover suffix "M" to model number (N/A in Stainless Steel)	nber (N/A in Stainless Steel) Add \$5.00	
G	G ABS Plastic Cover suffix "G" to model number		
MLL	Lead Lined Metal Cover	Add \$192.00	
DE	Double Egress suffix "DE" to Slide Track model number (handed) hinge side only. (N/A in Stainless Steel)	Add \$87.00	
R	Regular rigid heavy-duty arm prefix "R" to model number. R Torx® screws not included (N/A in Stainless Steel) - See page 55 for Torx® screw packages.		

USA & Canada Prices Effective May 1, 2021

#### **ACCESSORIES**

MODEL NO.	PRODUCT DESCRIPTION	LIST PRICE (689, 690, 691, 693, 694, 696, 613E, BSP, WSP)
*1618	Standard Soffit Plate, Non-Hold Open	\$34.50
1618A-SS	Stainless Steel Soffit Plate	\$72.10
*1628H	Standard Soffit Plate, Hold Open	\$29.30
*2018	Soffit Bracket (Mounting Between Doors)	
*2018B	Narrow Frame/Removable Stop Soffit Plate	\$48.60
*2018D	Blade/Applied Stop Soffit Plate	140.00
*20185	Extra-Clearance Offset Soffit Plate	
~*2019L	Flush Rabbeted Transom Angle Bracket	\$35.90
~^2019S	Standard Spacer Block	\$11.20
2019S-7/8	Spacer Block for use $w/5/8$ " Stop and $1/4$ " Weatherstrip (PR, CLP, CPS only)	\$24.40
2019S-25	Spacer Block for Wide Soffit and 1/4" Weatherstrip (PR, CLP, CPS only)	\$37.00
*2022	Flush Transom Angle Bracket	
*2403B		\$48.60
*2403-3/4	Molded/Bull Nose Trim Bracket	\$40.00
80		
**6190	Unitrol® Soffit Plate Support Bracket	\$52.90
6191	Unitrol® Wide Frame Reinforcing Kit	\$66.40
6191B-25	Unitrol® Wide Frame Reinforcing for Wide Soffit and 1/4" Weatherstrip	\$117.30
~6890	Narrow Frame Support Bracket	\$60.70
~6891	~6891 Clearance/Support Blade Stop	

<sup>\*</sup> No charge when ordered with closer.

When ordering 6191 in place of 6190, no extra.

When ordering 6191 in place of 6190, no extra.

~Also available with 7570 Security Closers. Refer to page 12 for plating charges.

#### **COVERS**

7700P	7500 Series Plastic Covers - Painted	\$41.00	
7700PG	7500 Series ABS Plastic Covers - Painted		
7700M	7500 Series Metal Covers - Painted	\$46.00	
J7700M	J7500 Series Metal Covers - Painted (Handed)		
7700M	7500 Series Metal Covers - Plated	¢200.00	
J7700M	J7500 Series Metal Covers - Plated (Handed)	\$280.00	

<sup>\*\*</sup> Furnished regularly with all Parallel Arm Unitrols, no extra.

<sup>^</sup> Furnished standard with NHO and HO heavy-duty arms (PR, CLP, CPS).

## 7500 Accessories Special Application Closers

#### **BACKPLATES AND DROP PLATES**

MODEL NO.	PRODUCT DESCRIPTION	<b>LIST PRICE</b> (689, 690, 691, 693, 694, 696, 613E, BSP, WSP)
7786	Narrow Frame Drop Plate	
7786OH	Overhead Door Holder Drop Plate	
7786JP	Slide Track Backplate	
7787	Low Ceiling Clearance Drop Plate	\$96.00
7788	Narrow Top Rail Drop Plate	
7789	Adapter Plate	
7790	Adaptor Plate for Converting 7404-5-6	
7797	Extra Drop Mounting Bracket	\$250.00
7798	Standard Drop Corner Bracket	\$250.00

#### **RETROFIT PLATES**

RP75-4040	Replaces LCN 4040	
RP75-4010	Replaces LCN 4010	\$91.00
RP75-M2020	Replaces Rixson® M2020	

#### SPECIAL APPLICATION CLOSERS

MODEL NO.	PRODUCT DESCRIPTION	APPROX. SHIPPING WT.	LIST PRICE (689, 690, 691, 693, 694, 696, 613E, BSP, WSP)
7706EP	Size 6 Spring x Extra Power		
7706EPSTP	Slider Arm Pocket Door x Extra Power	13	\$748.00
7706EPDLP	Double Lever Pocket Door x Extra Power		

## 7570 SERIES WITH SECURITY ARM, SECURITY COVER AND TORX® SCREWS – Adjustable Sizes 1 thru 6 – Specify Hand

(2 per case)

MODEL NO.	PRODUCT DESCRIPTION	APPROX. SHIPPING WEIGHT (lbs)	<b>LIST PRICE</b> (689, 690, 691, 693, 694, 696, 613E, BSP, WSP)
7570	Regular Rigid Arm	11	\$765.00
PR7570	Parallel Rigid Arm		\$790.00
CLP7570	CloserPlus® Arm	12	\$832.00
CPS7570	CloserPlus Spring™ Arm		\$995.00
CLP7570T	CloserPlus® Arm w/ Thumbturn Hold Open		\$895.00
CPS7570T	CloserPlus Spring™ Arm w/ Thumbturn Hold Open	13	\$1,059.00
UNI7570	Unitrol® Arm		\$1,035.00
7570ST	Pull Side Slide Track	12	\$833.00
PS7570ST	Push Side Slide Track		00.5500

#### **OPTIONS**

DA	Delayed Action suffix "DA" to model number	Add \$47.00
EBC	Enhanced Backcheck suffix "EBC" to model number	Add \$38.00

#### **SECURITY COVERS**

7770MRR	Regular Arm, Right Hand	
7770MRL	Regular Arm, Left Hand	¢162.00
7770MPR	Parallel Arm, Right Hand	\$163.00
7770MPL	Parallel Arm, Left Hand	

#### **DROP PLATES**

7786	Narrow Frame	\$96.00
7788	Narrow Top Rail	\$90.00

Security Closers are 50% off list only unless special factory quotation applies. Security Closers are excluded from buying programs. NOTE: Refer to page 24 for Accessories.

## **7900 Overhead Concealed Closers** 7970 Overhead Concealed Security Closers

#### **MULTI-SIZED 1-3 AND SIZE 4 AVAILABLE**

7900 SERIES - Specify Hand (includes Dress Plate)

(4 per case)

#### **NON-HOLD OPEN**

MODEL NO.	PRODUCT DESCRIPTION	APPROX. SHIPPING WEIGHT (lbs)	<b>LIST PRICE</b> (689, 690, 691, 693, 694, 696, BSP, WSP)
7900	Multi-sized spring 1-3	17	¢960.00
7904	Size 4 spring	12	\$860.00

#### **HOLD OPEN**

7900H	Multi-sized spring 1-3	13	\$905.00
7904H	Size 4 spring	12	\$905.00

#### 7970 SERIES - Specify Hand (includes Security Plate and Torx® Screws)

(4 per case)

#### **NON-HOLD OPEN**

MODEL NO.	PRODUCT DESCRIPTION	APPROX. SHIPPING WEIGHT (lbs)	LIST PRICE (689, 690, 691, 693, 694, 696, BSP, WSP)
7970	Multi-sized spring 1-3		¢1.050.00
7974	Size 4 spring	12	\$1,050.00
7970DPS	Door Position Switch, multi-sized spring 1-3	12	¢1 17E 00
7974DPS	Door Position Switch, size 4 spring		\$1,175.00

Security Closers (7970 Series) are 50% off list only unless special factory quotation applies. Security Closers are excluded from buying programs.

#### **OPTIONS**

DA	Delayed Action suffix "DA" to model number	Add \$47.00
EBC	Enhanced BackCheck suffix "EBC" to model number	Add \$38.00
FB	Fire Block suffix FB to model number (available on 7900, 7970 and 7970DPS)	Add \$92.00

Note: Butts and Pivots not furnished. Refer to page 12 for plating charges.

Specify "B", "CP", or "OP" when requesting templates.







8101 8301 8501

#### 8101 SERIES WITHOUT COVER - Adjustable Size 1 thru 6

(4 per case)

#### **NON-HOLD OPEN**

MODEL NO.	PRODUCT DESCRIPTION	APPROX. SHIPPING WEIGHT (lbs)	LIST PRICE (689, 690, 691, 693, 694, 696, 613E, BSP, WSP)
8101	Regular, Parallel, Top Jamb to 3" Reveal		
S8101	Regular Arm Application Only		
JS8101	Top Jamb Application Only; 3" Maximum Reveal	8	\$378.00
P8101	Parallel Arm Application Only		
J8101	Top Jamb, Reveals 2-3/4" to 7" (to 150°)		
PR8101	Parallel Rigid Arm	9	\$403.00
8181	Regular Low Profile Arm	0	\$378.00
P8181	Parallel Low Profile Arm	8	
HOLD OPEN			
8101H	Regular, Parallel, Top Jamb to 3" Reveal	0	¢ 427.00
J8101H	Top Jamb, Reveals 2-3/4" to 6-3/4" (to 150°)	8	\$427.00
PR8101H	Parallel Rigid Arm (Handed)	9	\$463.00
OPTIONS			
DA	Delayed Action suffix "DA" to model n	umber	Add \$47.00
PRO	Offset Soffit Plate prefix "PRO" to model number		Add \$29.00
R	Regular rigid heavy-duty arm prefix "R" to mo		Add \$48.00

Torx® screws not included. See page 55 for Torx® screw packages.

#### 8301 SERIES WITH SLIM LINE COVER - Adjustable Size 1 thru 6

(4 per case)

#### **NON-HOLD OPEN**

MODEL NO.	PRODUCT DESCRIPTION	APPROX. SHIPPING WEIGHT (lbs)	<b>LIST PRICE</b> (689, 690, 691, 693, 694, 696, 613E, BSP, WSP)
8301	Regular, Parallel or Top Jamb to 3" Reveal		
S8301	Regular Arm Application Only		
JS8301	Top Jamb Application Only; 3" Maximum Reveal		
P8301	Parallel Arm Application Only		\$398.00
J8301	Top Jamb, Reveals 2-3/4" to 7"		
8381	Regular Low Profile Arm	8	
P8381	Parallel Low Profile Arm	0	
8301ST	Pull Side Slide Track		
8341ST	Pull Side, Low Profile Slide Track		
J8301ST	Top Jamb, Pull Side Slide Track		\$466.00
PS8301ST	Push Side Slide Track		
PS8341ST	Push Side, Low Profile Slide Track		
PR8301	Parallel Rigid Arm		\$423.00
CLP8301	CloserPlus® Arm	9	\$465.00
CPS8301	CloserPlus Spring™ Arm		\$628.00
^UNI8301	Unitrol® Door Control	10	\$668.00
*UNIJ8301	Top Jamb, Unitrol® Door Control	10	\$715.00

<sup>\*</sup>When Ordering Specify Reveal.

^When Ordering Specify Door Width.

J8301ST - 8146 Drop Plate included.

Note: Sex Nuts furnished standard with PR, CLP, CPS and UNI arms.

#### **OPTIONS**

DA	Delayed Action suffix "DA" to model number	Add \$47.00
PRO	Offset Soffit Plate prefix "PRO" to model number	Add \$29.00
DE	Double Egress suffix "DE" to Slide Track model number (handed) (hinge side only)	Add \$87.00
R	Regular rigid heavy-duty arm prefix "R" to model number. Torx® screws not included. See page 55 for Torx® screw packages.	Add \$48.00

#### 8301 SERIES WITH SLIM LINE COVER – Adjustable Size 1 thru 6

(4 per case)

#### **HOLD OPEN**

MODEL NO.	PRODUCT DESCRIPTION	APPROX. SHIPPING WEIGHT (lbs)	<b>LIST PRICE</b> (689, 690, 691, 693, 694, 696, 613E, BSP, WSP)
8301H	Regular, Parallel or Top Jamb to 2-3/4" Reveal		\$447.00
J8301H	Top Jamb, Reveals 2-3/4" to 6-3/4"		\$441.00
8301STH	Pull Side Slide Track		
8341STH	Pull Side, Low Profile Slide Track	8	
J8301STH	Top Jamb, Pull Side Slide Track		\$511.00
PS8301STH	Push Side Slide Track		
PS8341STH	Push Side, Low Profile Slide Track		
PR8301H	Parallel Rigid Arm (Handed)		\$483.00
CLP8301R	CloserPlus Ramp™ Arm	9	¢520.00
CLP8301T	CloserPlus® Arm	7 9	\$528.00
CPS8301T	CloserPlus Spring™ Arm		\$692.00
^UNI8301H	Unitrol® Door Control	10	\$762.00
*UNIJ8301H	Top Jamb, Unitrol® Door Control	10	\$823.00

<sup>\*</sup>When Ordering Specify Reveal.

^When Ordering Specify Door Width.

J8301H - 8146 Drop Plate included.

Note: Sex Nuts furnished standard with PR, CLP, CPS and UNI arms.

#### **OPTIONS**

DA	Delayed Action suffix "DA" to model number	Add \$47.00
PRO	Offset Soffit Plate prefix "PRO" to model number	Add \$29.00
DE	Double Egress suffix "DE" to Slide Track model number (handed) (hinge side only)	Add \$87.00
R	Regular rigid heavy-duty arm prefix "R" to model number. Torx® screws not included. See page 55 for Torx® screw packages.	Add \$48.00

#### 8501 SERIES WITH FULL COVER - Adjustable Size 1 thru 6

(4 per case)

#### **NON-HOLD OPEN**

MODEL NO.	PRODUCT DESCRIPTION	APPROX. SHIPPING WEIGHT (lbs)	<b>LIST PRICE</b> (689, 690, 691, 693, 694, 696, 613E, BSP, WSP)	
8501	Regular, Parallel or Top Jamb to 3" Reveal			
S8501	Regular Arm Application Only			
JS8501	Top Jamb Application Only; 3" Maximum Reveal			
P8501	Parallel Arm Application Only		\$412.00	
J8501	Top Jamb, Reveals 2-3/4" to 7"			
8581	Regular Low Profile Arm	0		
P8581	Parallel Low Profile Arm	8		
8501ST	Pull Side Slide Track			
8541ST	Pull Side, Low Profile Slide Track			
J8501ST	Top Jamb, Pull Side Slide Track		\$480.00	
PS8501ST	Push Side Slide Track			
PS8541ST	Push Side, Low Profile Slide Track			
PR8501	Parallel Rigid Arm		\$437.00	
CLP8501	CloserPlus® Arm 9		\$479.00	
CPS8501	CloserPlus Spring™ Arm		\$642.00	
^UNI8501	Unitrol® Door Control	10	\$682.00	
*UNIJ8501	Top Jamb, Unitrol® Door Control	10	\$729.00	

<sup>\*</sup>When Ordering Specify Reveal.
^When Ordering Specify Door Width.
J8501ST - 8146 Drop Plate included.
Note: Sex Nuts furnished standard with PR, CLP, CPS and UNI arms.

Refer to page 12 for plating charges.

#### **OPTIONS**

DA	Delayed Action suffix "DA" to model number	Add \$47.00	
PRO	Offset Soffit Plate prefix "PRO" to model number	Add \$29.00	
А	Plastic Architectural Cover suffix "A" to model number (painted only)	Add \$0.00	
G	Plastic ABS cover suffix "G" to model number (painted only)	4 1 1 ¢E 00	
AG	Plastic Architectural ABS Cover suffix "AG" to model number (painted only)	Add \$5.00	
М	Metal Cover suffix "M" to model number	Add \$8.00	
MA	Metal Architectural Cover suffix "MA" to model number (painted finishes)	Auu \$6.00	
MLL	Lead Lined Metal Cover	Add \$192.00	
DE	Double Egress prefix "DE" to model number (handed)	Add \$87.00	
R	Regular rigid heavy-duty arm prefix "R" to model number. Torx® screws not included. See page 55 for Torx® screw packages.	Add \$48.00	

#### 8501 SERIES WITH FULL COVER - Adjustable Size 1 thru 6

(4 per case)

#### **HOLD OPEN**

MODEL NO.	PRODUCT DESCRIPTION	APPROX. SHIPPING WEIGHT (lbs)	<b>LIST PRICE</b> (689, 690, 691, 693, 694, 696, 613E, BSP, WSP)	
8501H	Regular, Parallel or Top Jamb to 2-3/4" Reveal		¢461.00	
J8501H	Top Jamb, Reveals 2-3/4" to 6-3/4"		\$461.00	
8501STH	Pull Side Slide Track			
8541STH	Pull Side, Low Profile Slide Track	8		
J8501STH	Top Jamb, Pull Side Slide Track	Top Jamb, Pull Side Slide Track Push Side Slide Track		
PS8501STH	Push Side Slide Track			
PS8541STH	Push Side, Low Profile Slide Track			
PR8501H	Parallel Rigid Arm (Handed)		\$497.00	
CLP8501R	CloserPlus Ramp™ Arm	9	¢ = 42,00	
CLP8501T	CloserPlus® Arm	9	\$542.00	
CPS8501T	CloserPlus Spring™ Arm		\$706.00	
^UNI8501H	Unitrol® Door Control	10	\$776.00	
*UNIJ8501H	Top Jamb, Unitrol® Door Control	10	\$837.00	

<sup>\*</sup>When Ordering Specify Reveal.

^When Ordering Specify Door Width.

J8501STH - 8146 Drop Plate included.

Note: Sex Nuts furnished standard with PR, CLP, CPS and UNI arms.

Refer to page 12 for plating charges.

#### **OPTIONS**

DA	Delayed Action suffix "DA" to model number	Add \$47.00	
PRO	Offset Soffit Plate prefix "PRO" to model number	Add \$29.00	
А	Plastic Architectural Cover suffix "A" to model number (painted only)	Add \$0.00	
G	Plastic ABS cover suffix "G" to model number (painted only)	۷٩٩ ¢E ۵۵	
AG	Plastic Architectural ABS Cover suffix "AG" to model number (painted only)	Add \$5.00	
М	Metal Cover suffix "M" to model number	۷٩٩ ¢٥ ۵٥	
MA	Metal Architectural Cover suffix "MA" to model number (painted finishes)	Add \$8.00	
MLL	Lead Lined Metal Cover	Add \$192.00 Add \$87.00	
DE	Double Egress prefix "DE" to model number (handed)		
R	Regular rigid heavy-duty arm prefix "R" to model number. Torx® screws not included. See page 55 for Torx® screw packages.	Add \$48.00	

Experience a safer

#### **BACKPLATES AND DROP PLATES**

MODEL NO.	PRODUCT DESCRIPTION	<b>LIST PRICE</b> (689, 690, 691, 693, 694, 696, 613E, BSP, WSP)	
8146	Narrow Top Rail/Concealed Door Holder Drop Plate		
8148	Low Ceiling Clearance Drop Plate	¢== 00	
8158	Exposed-Back/Narrow Top Rail Drop Plate	\$55.00	
8445	Molded Full Cover Decorative Backplate		
8446	Exposed-Back Drop Plate Kit	\$110.00	
8545	Formand Deady Deady late	\$55.00	
8545A	Exposed-Back Backplate	\$66.00	
8546		\$55.00	
8546A	Concealed Door Holder Drop Plate	\$105.00	
8547			
8547A	Low Ceiling Clearance/Overhead Door Holder Drop Plate 8547A		
8548		\$66.00	
8548A	Fun acad DaddNaman Tan Dail Duan Data		
8549	Exposed-Back/Narrow Top Rail Drop Plate	\$110.00	
8549A		\$121.00	

Refer to page 12 for plating charges.

#### **ACCESSORIES**

MODEL NO.	PRODUCT DESCRIPTION	LIST PRICE (689, 690, 691, 693, 694, 696, 613E, BSP, WSP)	
*1618A	Standard Soffit Plate, Non-Hold Open	¢20.20	
*1628H	Standard Soffit Plate, Hold Open	\$29.30	
*2018	Soffit Bracket (Mounting Between Doors)		
*2018B	Narrow Frame/Removable Stop Soffit Plate	\$48.60	
*2018D	Blade/Applied Stop Soffit Plate	\$46.00	
*20185	Extra Clearance Offset Soffit Plate		
*2019L	Flush Rabbeted Transom Angle Bracket	\$35.90	
^20195	Standard Spacer Block	\$11.20	
20195-7/8	Spacer Block for use w/ 5/8" Stop and 1/4" Weatherstrip (PR, CLP, CPS only)	\$24.40	
2019S-25	Spacer Block for Wide Soffit and 1/4" Weatherstrip (PR, CLP, CPS only)	\$37.00	
*2022	Flush Transom Angle Bracket		
*2403B		\$48.60	
*2403-3/4	Molded/Bull Nose Trim Bracket	\$40.00	
80			
**6190	Unitrol® Soffit Plate Support Bracket	\$52.90	
6191	Unitrol® Wide Frame Reinforcing Kit	\$66.40	
6191B-25	Unitrol® Wide Frame Reinforcing for Wide Soffit and 1/4" Weatherstrip	\$117.30	
6890	Narrow Frame Support Bracket	¢60.70	
6891	Clearance/Support Blade Stop	\$60.70	

<sup>\*</sup>No charge when ordered with closer.

When ordering 6191 in place of 6190, no extra.

Refer to page 12 for plating charges.

#### **COVERS**

8200P	Plastic Slim-Line Cover	\$20.00	
8200PG	ABS Plastic Slim-Line Cover	\$28.00	
1639	Pinion Cap (used with Slim-Line Cover)	\$5.90	
8400P	Plastic Full Cover	\$34.00	
8400PG	ABS Plastic Full Cover	\$40.00	
8400A	Optional Plastic Architectural Cover	\$34.00	
8400AG	Optional Plastic Architectural ABS Cover	\$40.00	
8400M	Metal Cover	\$42.00	
8400M	When Ordered with Closer in Place of 8400P	\$8.00	
8400MA	Optional Metal Architectural Cover	\$42.00	
8400MA	When Ordered with Closer in Place of 8400P	\$8.00	

<sup>\*\*</sup> Furnished regularly with all Parallel Arm Unitrols.

<sup>^</sup> Furnished standard with NHO and HO heavy-duty arms (PR, CLP, CPS).



#### 9300BC SERIES - Specify Size 3 or 4

(6 per case)

#### **NON-HOLD OPEN**

MODEL NO.	PRODUCT DESCRIPTION	APPROX. SHIPPING WEIGHT (lbs)	LIST PRICE (689, 690, 691, 693, 694, 696)	
9303BC	Dogular Arm			
9304BC	Regular Arm	6	¢276.00	
P9303BC	Parallel Arm	6	\$276.00	
P9304BC	Parallel Arm			
HOLD OPEN				
9303BCH	Regular Hold Open Arm			
9304BCH	Regular Hold Open Airii 6		\$22E 00	
P9303BCH	Darallal Hold Open Arm	O	\$325.00	
P9304BCH	Parallel Hold Open Arm			

## 9300BC Closers and Accessories

#### **NON-HOLD OPEN**

MODEL NO.	PRODUCT DESCRIPTION	APPROX. SHIPPING WEIGHT (lbs)	LIST PRICE (689, 690, 691, 693, 694, 696)	
9303BC x 9318A	Regular Arm w/ Parallel Bracket and Shoe	6	\$286.00	
9304BC x 9318A	Regular / IIII W/ Farance Dracket and Shoc	U	\$200.00	
HOLD OPEN				
9303BCH x 9328H	Regular Hold Open Arm w/Parallel Bracket and Shoe	6	\$335.00	
9304BCH x 9328H	regular Flora Open / Will Will arallel bracket and shoc			
ACCESSORIES				
9318A	Parallel Arm Bracket, Non-Hold (	Open	\$20.20	
9328H	9328H Parallel Arm Bracket, Hold Open		\$29.30	
DROP PLATE				
9388	9388 Drop Plate		\$46.00	

#### USA & Canada Prices Effective May 1, 2021



#### 9500 SERIES - ADJUSTABLE SIZES 1 THRU 6

(4 PER CASE)

#### **NON-HOLD OPEN**

MODEL NO.	PRODUCT DESCRIPTION	APPROX. SHIPPING WEIGHT (lbs)	LIST PRICE (689, 690, 691, 693, 694, 696, 613E, BSP, WSP)
9500	Regular, Parallel or Top Jamb to 3" Reveal	14	\$617.00
9500ST	Pull Side Slide Track		¢695.00
PS9500ST	Push Side Slide Track		\$685.00
PR9500	Parallel Rigid Arm		\$642.00
PRO9500	Parallel Rigid Offset Arm	15	\$646.00
CLP9500	CloserPlus® Arm	- 15 -	\$684.00
R9500	Regular Rigid Arm		\$665.00
^UNI9500	Unitrol® Arm	16	\$887.00

#### **HOLD OPEN**

9500H	Regular, Parallel or Top Jamb to 3" Reveal	14	\$666.00
9500STH	Pull Side Slide Track		¢724.00
PS9500STH	Push Side Slide Track		\$734.00
PR9500H	Parallel Rigid Arm (Handed)	15 16	\$691.00
PRO9500H	Parallel Rigid Offset Arm (Handed)		\$695.00
CLP9500T	CloserPlus® Arm		\$733.00
^UNI9500H	Unitrol® Arm		\$936.00

#### **OPTIONS**

DA	Delayed Action suffix "DA" to model number	Add \$47.00
М	Metal Cover suffix "M" to model number	Add \$13.00

<sup>^</sup> When ordering specify door width.

SNB furnished standard with ST, PR, CLP and UNI arms.

Refer to page 12 for plating charges.

#### **DROP PLATES**

MODEL NO.	PRODUCT DESCRIPTION	LIST PRICE (689, 690, 691, 693, 694, 696, 613E, BSP, WSP)
9586	Narrow Top Rail Drop Plate for Regular Arm or Pull Side Track	
9587	87 Narrow Top Rail Drop Plate for Top Jamb Applications	
9588	Narrow Top Rail Drop Plate for Parallel Arm or Push Side Track	

#### **ACCESSORIES**

9500-CMB	Closer Mounting Bracket	\$23.00
9500-MAB	Mortise Arm Bracket for Regular Arm Mounting	\$60.00
*9518	Parallel Arm Non-Hold Open Bracket	\$6.00
9528H	Parallel Arm Hold Open Bracket	\$47.00
9500-OB	Parallel Arm Offset Bracket	\$29.00
9500-PFTB	Parallel Arm Flush Transom Bracket	\$47.00
9500-RB	Reinforcing Bracket	\$41.00
9500-DRK	Deep Reveal Reinforcement Kit	\$56.00
9500-FPB	Flush Partition Bracket	\$39.00
9500-AB	Angle Support Bracket	\$47.00
9500-FTB	Flush Transom Bracket	\$28.00
9500-1/2SP	1/2" Blade Stop Spacer	\$27.00
9500-5/8SP	5/8" Blade Stop Spacer	\$48.00

<sup>\*</sup> No charge when ordered with closer. Refer to page 12 for plating charges.

## **COVERS**

9500P	Plastic Cover - Painted	\$65.00
9500COVM-L	Metal Cover - Painted (Left Hand)	¢01.00
9500COVM-R	Metal Cover - Painted (Right Hand)	\$81.00
9500COVM-L	Metal Cover - Plated (Left Hand)	¢224.00
9500COVM-R	Metal Cover - Plated (Right Hand)	\$234.00



### 9540 SERIES - ADUSTABLE SIZES 1 THRU 6

(4 PER CASE)

Non-Hold Open, Tri-Packed, Threaded Arm

non nord oper	i, iii i deked, iiii edded / iiii			
MODEL NO.	PRODUCT DESCRIPTION	APPROX. SHIPG. WGT. (lbs)	<b>LIST PRICE</b> (689, 690, 691, 693, 694, 696, 613E, BSP, WSP)	
9540	Regular, Parallel or Top Jamb to 2-9/16"	14	\$600.00	
OPTIONS				
DA	Delayed Action suffix "DA" to Model Number		Add \$47.00	
М	Metal Cover suffix "M" to Model Number; Specify Ha	nding	Add \$13.00	
DROP PLATES				
9540-18	Regular Arm Application			
9540-18TJ	Top Jamb Application		\$87.00	
9540-18PA	Parallel Arm Applications			
COVERS				
9500P	Plastic Cover - Painted		\$65.00	
9540M-1	Metal Cover, Right Hand Application, Painted			
9540M-2	Metal Cover, Left Hand Application, Painted		\$79.00	
9540M-1PL	Metal Cover, Right Hand Application, Plated		¢256.00	
9540M-2PL	Metal Cover, Left Hand Application, Plated		\$256.00	
ACCESSORIES				
9540-CMB	Mounting Bracket		\$200.00	
9500LAP	Closer Body Only		\$523.00	
SP9540	Standard Screw Pack		\$54.00	
SP9540SNB	Sex Nuts and Bolts (SNB) for 1-3/4" Door		\$20.00	
SP9500COV	Cover Screw Pack		\$13.00	

Refer to page 12 for plating charges.



#### 5500 SERIES

MODEL NO.	PRODUCT DESCRIPTION	APPROX. SHIPPING WEIGHT (lbs)	LIST PRICE
5511	Pull side mounting, slide track arm	18	¢2.150.00
5531	Push side mounting, double lever arm	10	\$2,150.00

#### **OPTIONAL ACCESSORY**

5500PWR	Power Supply	\$200.00
---------	--------------	----------

### **REPLACEMENT PARTS**

5500COV	Cover	\$110.00
---------	-------	----------



#### **5600 SERIES**

## **SLIDE TRACK ARMS (PULL SIDE)**

MODEL NO.	PRODUCT DESCRIPTION	APPROX. SHIPG. WGT. (lbs)	LIST PRICE (689, 690, BSP, WSP)
5610	Pull Side; Rigid Arm and Slide Track	20	\$1,790.00
5610-RF1	Radio Frequency; Rigid Arm and Slide Track (Power Supply Included)	20	\$1,920.00
DOUBLE LEVER	R ARMS (PUSH SIDE)		
5630	Push Side; Double Lever Arm	20	\$1,790.00
5630-RF1	Radio Frequency; Double Lever Arm (Power Supply Included)	20	\$1,920.00
KITS			
5610K1	5610 Operator with Onboard Power Supply and (1) 700 Touch Less Switch	20	\$2,015.00
5610K1-SC	5610 Operator with Onboard Power Supply, (1) 700 Touch Less Switch and (1) HES 5000C Strike (for Cylindrical Locks)	22	\$2,182.00
5610K1-SM	5610 Operator with Onboard Power Supply, (1) 700 Touch Less Switch and (1) HES 1006CLB Strike (for Mortise Locks)		\$2,596.00
5610K2	5610 Operator with (2) 700 Touch Less Switches		\$2,405.00
5610K3	5610 Operator with (2) ADA10109-2 switches, (2) 548 transmitters and (1) 539 receiver	20	\$2,302.00
5630K1	5630 Operator with Onboard Power Supply and (1) 700 Touch Less Switch		\$2,015.00
5630K1-SC	5630 Operator with Onboard Power Supply, (1) 700 Touch Less Switch and (1) HES 5000C Strike (for Cylindrical Locks)	22	\$2,182.00
5630K1-SM	5630 Operator with Onboard Power Supply, (1) 700 Touch Less Switch and (1) HES 1006CLB Strike (for Mortise Locks)		\$2,596.00
5630K2	5630 Operator with (2) 700 Touch Less Switches		\$2,405.00
5630K3	5630 Operator with (2) ADA10109-2 switches, (2) 548 transmitters and (1) 539 receiver	20	\$2,405.00
5610EX	5610RF Operator and (1) 536 Transmitter		\$2,051.00
5630EX	5630RF Operator and (1) 536 Transmitter		₽ <b>∠,</b> UJ1.UU
OPTIONS			
PC	Power Cord (suffix "PC" to model number)		Add \$24.00

See page 47 for Accessories.

## **ASSA ABLOY**

USA & Canada Prices Effective May 1, 2021



#### **5700 SERIES**

### SLIDE TRACK ARMS (PULL SIDE)

MODEL NO.	PRODUCT DESCRIPTION	APPROX. SHIPPING WEIGHT (lbs)	LIST PRICE (689, 690, BSP, WSP)
5710	Pull Side, closer sizes 1-6		\$3,290.00
5710-RF1	Pull Side, Radio Frequency, closer sizes 1-6	20	\$3,420.00
5710DMY	Dummy unit, closer sizes 1-6		\$1,508.00

## **DOUBLE LEVER ARMS (PUSH SIDE)**

5730	Push Side, closer sizes 1-6		\$3,290.00
5730-RF1	Push Side, Radio Frequency, closer size 1-6	20	\$3,420.00
5730DMY	Dummy unit, closer sizes 1-6		\$1,508.00

## UNIVERSAL UNIT (INCLUDES PUSH OR PULL SIDE ARMS)

5740	Push or Pull Side, closer sizes 1-6	21	\$3,326.00
5740-RF1	Push or Pull Side, Radio Frequency, closer sizes 1-6	21	\$3,456.00

## KITS

5740K2	Includes 5700 operator (configured for push applications), push & pull arms, power cord and (2) 700 Touch Less switches	40	\$3,945.00
5740K3	Includes 5700 operator (configured for push applications), push & pull arms, power cord, receiver, (2) push buttons and (2) transmitters	40	\$3,840.00

#### **OPTIONS**

PC	Power Cord (suffix "PC" to model number)	Add \$24.00
----	------------------------------------------	-------------

See page 47 for Accessories.



5800 SERIES (1 per case)

### **PRO**

MODEL NO.	PRODUCT DESCRIPTION	APPROX. SHIP WT (lbs)	LIST PRICE (693T, 689)
5831xNPB	Push Side, Narrow Push Buttons		\$3,550.00
5811xNPB	Pull Side, Narrow Push Buttons	20	\$5,550.00
5831xSQPB	Push Side, Square Push Buttons	20	¢2 600 00
5811xSQPB	Pull Side, Square Push Buttons		\$3,600.00

#### **PRO PLUS**

5833xNPB	Push Side, Narrow Push Buttons, ADA1015P Kit	20	\$3,650.00	
5813xNPB	Pull Side, Narrow Push Buttons, ADA1015P Kit		\$5,020.00 	
5833xSQPB	Push Side, Square Push Buttons, ADA1015P Kit		\$2,700,00	
5813xSQPB	Pull Side, Square Push Buttons, ADA1015P Kit		\$3,700.00	

#### **PRO COMPLETE**

5845xNPB	Push or Pull Side, Narrow Push Buttons, ADA1015P Kit, Black and Aluminum Finish Covers	20	\$3,734.00
5845xSQPB	Push or Pull Side, Square Push Buttons, ADA1015P Kit, Black and Aluminum Finish Covers		\$3,784.00
5845xWTO	Push or Pull Side, Touchless Switch, ADA1015P Kit, Black and Aluminum Finish Covers		\$3,888.00
5845xWIM	Push or Pull Side, ADA1028, ADA1015C, Black and Aluminum Covers		\$3,942.00


## PRO CUSTOM (WITHOUT PUSH BUTTONS)

5831xLPB	Operator, Push Side	20	¢2 200 00
5811xLPB	Operator, Pull Side	20	\$3,300.00

### NYC TRD (NEW YORK CITY - TRASH ROOM DOORS)

5839-NYW	Operator + Narrow Style Push Buttons, Push Side	25	¢c 200 00
5819-NYW	Operator + Narrow Style Push Buttons, Pull Side		\$6,289.00

See page 48 for Accessories.



6011 Shown

#### 6000 SERIES - SINGLE DOORS

(1 per case)

#### **PULL SIDE MOUNTING**

MODEL NO.	PRODUCT DESCRIPTION	COVER LENGTH	APPROX. SHIPPING WGT.(lbs)	LIST PRICE (689, 690, BSP, WSP)
6011	Slide Track Arm			\$6,103.00
6051R	Double Egress Arm, RH, Standard Duty to 110°	37-1/2"	' 39	¢6 176 00
6051L	Double Egress Arm, LH, Standard Duty to 110°			

#### **PUSH SIDE MOUNTING**

6021	Double Lever Arm, Standard Duty to 110°			\$5.858.00
6031	Double Lever Arm, Standard Duty to 180°	27 1/2"	20	\$3,030.00
6061	Double Lever Arm, H.D 2-1/4" to 4-3/4" Reveals	37-1/2"	39	¢c 102 00
6071	Double Lever Arm, H.D 4-13/16" to 7-3/8" Reveals			\$6,103.00

#### **OPTIONS**

RF	Radio Frequency	Add \$130.00
D1	Drop Plate; suffix D1 (36" width) or D2 (37" or wider)	Add \$144.00
D2	to model numbers 6021, 6031, 6061, or 6071	Add \$144.00

See page 47 for Accessories.

#### **DUMMY UNITS**

6011DMY				\$1,898.00
6021DMY 6031DMY	Includes (1) door closer			\$1,688.00
6050L-DMY	Includes (1) door closer mounted to the operator back plate;	37-1/2"	22	
6051L-DMY	stardard operator cover shipped	31-1/2	33	\$1,969.00
6061DMY	stardard operator cover shipped			¢1 000 00
6071DMY				\$1,898.00



#### 6000 SERIES - DOUBLE DOORS

(1 per case)

#### PULL SIDE MOUNTING - SPECIFY LENGTH WHEN ORDERING

MODEL NO.	PRODUCT DESCRIPTION	APPROX. SHIPPING WEIGHT (lbs)	LIST PRICE (689, 690, BSP, WSP)
D6011-36	Slide Track Arm	76	\$8,490.00
D6051-36	Double Egress Arm, Standard Duty to 110°	76	\$8,815.00

### **PUSH SIDE MOUNTING - SPECIFY LENGTH WHEN ORDERING**

D6021-36	Double Lever Arm, Standard Duty to 110°		\$8,438.00
D6031-36	Double Lever Arm, Standard Duty to 180°	76	\$0,430.00 
D6061-36	Double Lever Arm, H.D 2-1/4" to 4-3/4" Reveals		¢0 400 00
D6071-36	Double Lever Arm, H.D 4-13/16" to 7-3/8" Reveals		\$8,490.00

#### **OPTIONS**

RF	Radio Frequency	Add \$130.00
D	Drop Plate suffix "D" to model number; D6021, D6031, D6061, D6071 series only	Add \$144.00
Wider	38", 40" and 42" Door Width (examples: D6011-42, D6061-42, etc.)	Add \$55.00
Doors	44", 46" and 48" Door Width (examples: D6051-48, D6071-48, etc.)	Add \$108.00

See page 47 for Accessories.

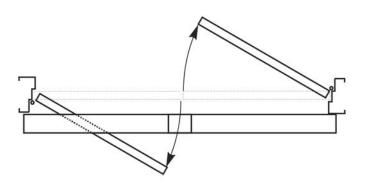
### **DUMMY UNITS**

D6011-36DMY			\$4,867.00
D6021-36DMY			\$4,815.00
D6031-36DMY	Includes: (1) operator plus (1) door closer mounted to the operator back plate;	67	\$4,613.00
D6051-36DMY	standard operator cover shipped	67	\$5,138.00
D6061-36DMY	standard operator cover shipped		\$3,136.00
D6071-36DMY			\$4,867.00

## **OPTIONS**

Wider	38", 40" and 42" Door Width (example: D6011-42DMY)	Add \$55.00
Doors	44", 46" and 48" Door Width (example: D6071-48DMY)	Add \$108.00

## **ASSA ABLOY**



#### 6000 SERIES - DOUBLE EGRESS APPLICATIONS

(1 per case)

#### **SPECIFY LENGTH WHEN ORDERING**

MODEL NO.	PRODUCT DESCRIPTION	APPROX. SHIPPING WEIGHT (lbs)	LIST PRICE (689, 690, BSP, WSP)
D6001DEL-36	Pair of Left Hand Doors, 36", Pull Side	78	\$8,438.00
D6001DER-36	Pair of Right Hand Doors, 36", Pull Side	10	\$6,436.00
ODTIONS			

#### **OPTIONS**

RF	Radio Frequency	Add \$130.00
Wider	38", 40" and 42" Door Width (example D6001DEL-42)	Add \$55.00
Doors	44", 46" and 48" Door Width (example D6001DEL-48)	Add \$108.00

See page 47 for Accessories.

### 6000 SERIES - DOUBLE EGRESS, DEEP REVEAL APPLICATIONS

(1 per case)

#### **SPECIFY LENGTH WHEN ORDERING**

MODEL NO.	PRODUCT DESCRIPTION	REVEALS	APPROX. SHIPPING WEIGHT (lbs)	LIST PRICE (689, 690, BSP, WSP)
D6001DE1L-36	Pull Side, Left Hand	3-1/16" to 4-3/4"		
D6001DE1R-36	Pull Side, Right Hand	3-1/10 104-3/4	78	\$8,438.00
D6001DE2L-36	Pull Side, Left Hand	4-13/16" to 7"	10	\$0,430.00
D6001DE2R-36	Pull Side, Left Hand	4-13/10 107		

#### **OPTIONS**

RF	Radio Frequency	Add \$130.00
Wider Doors	38", 40" and 42" Door Width (example D6001DE1L-42)	Add \$55.00
	44", 46" and 48" Door Width (example D6001DE1L-48)	Add \$108.00

USA & Canada Prices Effective May 1, 2021



### 6300 SERIES

#### **PULL SIDE**

MODEL NO.	PRODUCT DESCRIPTION	OVERALL LENGTH	APPROX. SHIPPING WEIGHT (lbs)	LIST PRICE (689, 690, BSP, WSP)
6311	Rigid Arm & Slide Track	37-3/8"		\$4,135.00
6312	Rigid Ailli & Siide Ifack	39-5/8"		\$4,133.00
6351R	Double Egress Arm, Right Hand	37-3/8"	28	
6351L	Double Egress Arm, Left Hand	31-3/0	20	\$4,197.00
6352R	Double Egress Arm, Right Hand	39-5/8"		\$4,197.00
6352L	Double Egress Arm, Left Hand	39-3/0		
PUSH SIDE				
6331	Double Lever Arm	37-3/8"	- 28	\$4,135.00
6332	Double Level Alli	39-5/8"	20	p4,133.00
IINIVERSAL (PLIS	SH AND PULL)			

#### UNIVERSAL (PUSH AND PULL)

•	•			
6341	Rigid Arm & Slide Track	37-3/8"	٦٥	¢4.241.00
6342	and Double Lever Arms Included	39-5/8"	28	\$4,241.00

## **KITS**

MODEL NO.	PRODUCT DESCRIPTION	APPROX. SHIP WT (lbs)	LIST PRICE (689, 690, BSP, WSP)
6341K2	Includes Operator, Push and Pull Arms and		\$4,856.00
6342K2	(2) 700 Touch Less Switches	- 33	\$ <del>4</del> ,050.00
6341K3	Includes Operator, Push and Pull Arms, (2) ADA1019-2		¢4.752.00
6342K3	switches, (2) 548 transmitters and (1) receiver		\$4,753.00

Note: Models 6312, 6332, 6342 and 6352 cannot be used on pairs of 36" doors. See page 47 for Accessories.

#### **ACCESSORIES**

ACCESSORIES		
MODEL NO.	PRODUCT DESCRIPTION	LIST PRICE
501	Door Switch - 4-1/2" sq., Stainless/black letters	
502	Door Switch - 4-1/2" sq., Blue/white letters, ADA symbol	\$190.00
671	Door Switch - 4-1/2" sq x ADA alter. symbol, Hard Wired	
672	Door Switch - 4-1/2" sq x ADA alter. symbol, RF	\$301.00
505	Door Switch - 6" sq., Stainless/blue letters, ADA symbol, Hard Wired	\$183.00
531	Door Switch - 6" sq., Stainless/blue letters, ADA symbol, RF	\$301.00
507	Door Switch - 6" sq., Stainless/blue letters, Hard Wired	\$183.00
532	Door Switch - 6" sq., Stainless/blue letters, RF	\$301.00
506	Door Switch - 6" round, Stainless/blue letters, ADA symbol, Hard Wired	\$183.00
533	Door Switch - 6" round, Stainless/blue letters, ADA symbol, RF	\$301.00
534	Door Switch - 6" round, Stainless/blue letters, Hard Wired	\$190.00
535	Door Switch - 6" round, Stainless/blue letters, RF	\$301.00
503	Door Switch - 1-1/2"x 4-3/4", Stainless/blue letters	\$147.00
504	Vestibule Switches - 1-1/2"x 4-3/4", Stainless/blue letters	\$315.00
542	4-1/2" square surface mount box only for 501, 502	\$61.00
555	6" square surface mount box only for 505, 507	£75.00
557	6" round surface mount box only for 506, 534	\$75.00
559	Narrow Jamb Surface Mount Box for 503	\$47.00
700	Touch Less Switch - width: 2-3/4" (single), 4-1/2" (double)	\$488.00
704	Narrow Touch Less Wall Switch (Fits 1-3/4" Jamb)	\$420.00
536	Single Channel Hand Held Transmitter	\$131.00
538	Double Channel Hand Held Transmitter	\$166.00
539	Radio Frequency Receiver	\$154.00
663	Motion Sensor	\$671.00
530	Switch Post, RF Transmitter 433MHz (5700, 6000, 6300 Series)	\$989.00
530Post	Post Only (5700, 6000, 6300 Series)	\$741.00
500	Switch Post, Hard Wired (5700, 6000, 6300 Series), Specify 689 or 690 finish	\$874.00
638	Low Profile Push Plate - 36" x 6", RF (433MHz)	\$1,217.00
639	Low Profile Push Plate - 36" x 6", Hard Wired	\$1,087.00
548	Radio Frequency Transmitter - 9V	\$142.00
5900EXPKG	Executive Package (5700, 6300 Series)	\$259.00
585	Presence Sensor (6000, 6300 Series)	\$621.00
564	Package Includes (1) Door Switch, (1) Transmitter and (1) Receiver	\$482.00
565	Package Includes (2) Door Switches, (2) Transmitters and (1) Receiver	\$814.00
596-36	Sensor for 36" Door (6000, 6300 Series)	\$689.00
596-42	Sensor for 42" Door (6000, 6300 Series)	\$741.00
596-48	Sensor for 48" Door (6000, 6300 Series)	\$937.00
679	Operational Signs	\$47.00
682	·	
002	Signage Kit	\$7.00

#### **ACCESSORIES**

MODEL NO.	PRODUCT DESCRIPTION	LIST PRICE
ADA1001	Door Arm Assembly	\$232.00
ADA1006	Operator Mounting Bracket With Covers	\$110.00
ADA1009	Mounting Hardware for Aluminum, Wood, and Hollow Metal	\$112.00
ADA1002	Operator Dress Cover Black Finish	¢15400
ADA1004	Operator Dress Cover Aluminum Finish	\$154.00
ADA1005P	Electronic Control Kit - Setup and PC Board - PRO Series	
ADA1005WP	Electronic Control Kit for PRO Setup and PC Board (White Board)	#C11.00
ADA1005NY Electronic Control Kit - Setup and PC Board - NYC-TRD Series		\$611.00
ADA1005WN	Electronic Control Kit for NYC-TRD Setup and PC Board (White Board)	
ADA1010P	Operator Body - Non Handed - EL-CNTL Included - Pro Series (direct replacement of former part # 1010L and 1010R)	\$3,446.00
ADA1010NY	Operator Body - Non Handed - EL-CNTL Included - NYC-TRD Series	
ADA1007P	Battery Assembly - PRO Series (replaces part 1007)	\$236.00
ADA1023	External Battery Charger Kit	¢21400
ADA1015P	Hardwire Kit - Transformer, Armored Door Cord, 50' of Cable	\$314.00
ADA1014	Decal Pack	\$79.00
ADA1026	Bottom Cover with Two Screws	\$75.00
ADA1008	Wireless Pushbutton Transmitter (circuit board only)	\$117.00
ADA1022	Kit to Convert SPDT Switch to DPDT Switch	\$91.00
ADA1025	Multi-Purpose Timer Module	\$189.00
ADA1012-1	1-3/4" (4.5 cm) Pushbutton Assembly - w/o RF Transmitter	\$154.00
ADA1012-2	1-3/4" Pushbutton Assembly - with RF Transmitter	¢222.00
ADA1019-1	4-1/2" (11.4 cm) Square Pushbutton w/o RF Transmitter	\$232.00
ADA1019-2	4-1/2" Square Pushbutton Assembly w/ RF Transmitter	\$310.00
ADA1019-2A	Qty 2 @ 4-1/2" Square Pushbutton w/ RF Transmitter	\$538.00
ADA1019-3	4-1/2" Square Pushbutton Assembly w/ DPDT Switch, w/o RF Transmitter	\$292.00
ADA1019-4	4-1/2" Square Pushbutton Assembly , DPDT Switch, w/ RF Transmitter	\$360.00
ADA1028W	Wireless Interface Module	\$458.00
ADA1031	Hand Held RF Transmitter	\$236.00
ADA1024	Kit to Convert to a Push Side	\$226.00
ADA1021	Kit to Convert to a Pull Side	\$202.00
ADA1029	Occupancy Sensor (NYC-TRD only)	\$653.00
ADA1015C	Door Cord WIM	\$386.00
ADA102SP	24VDC Power Supply, WIM, and Mounted Sensor	\$1,460.00
700	Touch Less Switch - width: 2-3/4" (single), 4-1/2" (double)	\$488.00
704	Narrow Touch Less Wall Switch (Fits 1-3/4" Jamb)	\$420.00



### 7100SZ SERIES

## **Specify Hand**

MODEL NO.	PRODUCT DESCRIPTION	APPROX. SHIPPING WEIGHT (lbs)	LIST PRICE (689, 690, 691, 693, 694, 696, BSP, WSP)
7110SZ	Pull Side; Rigid Arm and Slide Track (specify spring size 3, 4 or 5)		
7120SZ	Push Side; Double Lever Arm - 11" Main Arm (specify spring size 2, 3, 4 or 5)	16	\$1,626.00
7130SZ	Push Side; Double Lever Arm - 13-1/2" Main Arm (specify spring size 2, 3, 4 or 5)	10	
7150SZ	Pull Side; Double Egress Arm and Slide Track (specify spring size 3, 4 or 5)		\$1,717.00

#### **OPTIONS**

DZ	Unit Supplied with Secondary Sensor (for opposite side of door)	Add \$650.00	
----	-----------------------------------------------------------------	--------------	--

#### **DROP ANGLE BRACKET**

7100DAB	Drop Angle Bracket	\$72.00
7100DAB-180	Drop Angle Bracket, 180°	\$12.00



#### **7200 SERIES**

### RIGID ARM SLIDE TRACK - Specify Size 3 thru 5 - Specify Hand

MODEL NO.	PRODUCT DESCRIPTION	APPROX. SHIPPING WEIGHT (lbs)	LIST PRICE (689, 690, 691, 693, 694, 696, BSP, WSP)
7210MPSO	Support Unit - Selective	16	\$1,724.00
7210RFS	Executive™ Dr. Holder/Release - Selective	16	\$2,447.00

## DOUBLE LEVER ARM - 11" MAIN ARM - Specify Size 3 thru 5 - Specify Hand

7220MPSO	Support Unit - Selective	16	\$1,724.00
7220RFS	Executive™ Dr. Holder/Release - Selective	16	\$2,447.00

### DOUBLE LEVER ARM - 13-1/2" MAIN ARM - Specify Size 3 thru 5 - Specify Hand

7230MPSO	Support Unit - Selective	16	\$1,724.00
7230RFS	Executive™ Dr. Holder/Release - Selective	10	\$2,447.00

### CONNECTED FREE-SWING SLIDE TRACK - Specify Size 3 thru 5 - Specify Hand

7240MPSO	Support Unit - Selective	16	\$1,781.00
7240RFS	Executive™ Dr. Holder/Release - Selective	16	\$2,504.00

# 7200 Electromechanical Closers and Accessories

## DOUBLE EGRESS ARM SLIDE TRACK - Specify Size 3 thru 5

MODEL NO.	PRODUCT DESCRIPTION	APPROX. SHIPPING WEIGHT (lbs)	LIST PRICE (689, 690, 691, 693, 694, 696, BSP, WSP)
7250MPSO	Support Unit - Selective	16	\$1,811.00
7250RFS	Executive™ Dr. Holder/Release - Selective	- 16	\$2,534.00

### **OVERHEAD CONCEALED - Specify Size 4 thru 6**

7290MPS	Support Unit - Selective	16	\$1,642.00
7290RFS	Executive™ Dr. Holder/Release - Selective	16	\$2,330.00

#### **DROP ANGLE BRACKETS**

7100DAB	Drop Angle Bracket	\$72.00
7100DAB-180	Drop Angle Bracket, 180°	\$72.00



#### **POWER TRACK® CLOSER-HOLDERS**

MODEL NO.	PRODUCT DESCRIPTION	APPROX. SHIPPING WEIGHT (lbs)	LIST PRICE (689, 690, 691, 693, 694, 696, BSP, WSP)
7705PTO	Support Unit, Hinge Side	11	¢1 210 00
P7705PTO	Support Unit, Stop Side		\$1,219.00

#### **OPTION**

DE	Double Egress Arms suffix "DE" to model number (hinge side only). Handed.	Add \$87.00
----	---------------------------------------------------------------------------	-------------

#### **DOOR CLOSER BODIES ONLY**

MODEL NO.	PRODUCT DESCRIPTION	LIST PRICE
1601LAP	1601 Door Closer Body	\$200.00
160XBCLAP	1603BC, 1604BC Door Closer Bodies	\$200.00
1601SSLAP	1601SS Door Closer Body	\$416.00
170XLAP	1703/1704 Door Closer Bodies	\$205.00
7500LAP	7500 Door Closer Body	\$440.00
7500SSLAP	7500SS Corrosion Resistant Door Closer Body	\$877.00
78B/DLAP*	78 Door Closer Body - Size 2/4	¢002.00
78E/FLAP*	78 Door Closer Body - Size 5/6	\$992.00
8101LAP	8101, 8301, 8501 Door Closer Bodies	\$310.00
930XBCLAP	9303BC, 9304BC Door Closer Bodies	\$168.00
9500LAP	9500 Door Closer Body	\$523.00
790XLAP	7900 Door Closer Bodies	\$511.00
797XLAP	7970 Security Door Closer Bodies	\$667.00
797XDPSLAP	7970DPS Security Door Closer Bodies	\$947.00

#### **OPTION**

DA	Delayed Action suffix "DA" to model number	Add \$47.00
----	--------------------------------------------	-------------

<sup>&</sup>quot;X" in catalog number - specify closer size.

<sup>\*</sup>Specify Hand.

#### SN, SNB, TBGN - 4 per pack

MODEL NO.	PRODUCT DESCRIPTION	LIST PRICE
SN-134	Sex Nuts Only 1-3/4" Door	\$6.80*
SN-214	Sex Nuts Only 2-1/4" Door	\$76.00*
SNB134-38	Sex Nuts and Bolts 1-3/4" Door - 1600, 8000 Series Closer	\$20.80*
SNB200-38	Sex Nuts and Bolts 2" Door - 1600, 8000 Series Closer	\$20.00
SNB214-38	Sex Nuts and Bolts 2-1/4" Door - 1600, 8000 Series Closer	\$105.00*
SNB134-47	Sex Nuts and Bolts 1-3/4" Door - 7500 Series Closer	¢20.00*
SNB200-47	Sex Nuts and Bolts 2" Door - 7500 Series Closer	\$20.80*
SNB214-47	Sex Nuts and Bolts 2-1/4" Door - 7500 Series Closer	\$105.00*
SN-134SS	Stainless Steel Sex Nuts Only for 1-3/4" Door	\$100.00
SNB134SS-38	Stainless Steel Sex Nuts and Bolts for 1-3/4" Door - 1600BCSS or 1601SS Series	#10F 00
SNB134SS-47	Stainless Steel Sex Nuts and Bolts for 1-3/4" Door - 7500SS Series	\$105.00
SP9500	Standard Screw Package - 9500 Series Closer	¢1440
SP9500SN	Standard Screw Package (includes Sex Nuts) - 9500 Series Closer	\$14.40
SP9500SNB	Sex Nuts and Bolts 1-3/4" door - 9500 Series Closer	\$19.20*
TBGN138-38	Through-Bolts and Grommet Nuts 1-3/8" Door - 1600, 8000 Series	
TBGN134-38	Through-Bolts and Grommet Nuts 1-3/4" Door - 1600, 8000 Series	
TBGN214-38	Through-Bolts and Grommet Nuts 2-1/4" Door - 1600, 8000 Series	\$15.20
TBGN138-47	Through-Bolts and Grommet Nuts 1-3/8" Door - 7500 Series	
TBGN134-47	Through-Bolts and Grommet Nuts 1-3/4" Door - 410, 7500 Series	

Note: Sex Nuts furnished standard with PR, CLP, CPS and UNI arms.

<sup>\*</sup>For PLATED STEEL SEX NUTS or SEX NUTS and BOLTS add \$32.00 to list price.

#### **TORX®**

MODEL NO.	PRODUCT DESCRIPTION	LIST PRICE
TX38	Torx® Screw Pack - 8000 Series	
PRTX38	Torx® Screw Pack - 8000 Series, Parallel Rigid, CloserPlus® or CloserPlus Spring™ Arms	
RTX38	Torx® Screw Pack - 8000 Series, Regular Rigid Heavy-Duty Arm	
UNITX38	Torx® Screw Pack - 8000 Series, Unitrol® Arm	
STTX38	Torx® Screw Pack - 8000 Slide Track, Push or Pull	¢rc 00
TX47	Torx® Screw Pack - 7500 Series	\$56.00
PRTX47	Torx® Screw Pack - 7500 Series, Parallel Rigid, CloserPlus® or CloserPlus Spring™ Arms	
RTX47	Torx® Screw Pack - 7500 Series, Regular Rigid Heavy-Duty Arm	
UNITX47	Torx® Screw Pack - 7500 Series, Unitrol® Arm	
STTX47	Torx® Screw Pack - 7500 Slide Track, Push or Pull	
TX95	Torx® Screw Pack - 9500 Series	
PRTX95	Torx® Screw Pack - 9500 Series, Parallel Rigid, CloserPlus® Arms	
RTX95	Torx® Screw Pack - 9500 Series, Regular Rigid Heavy-Duty Arm	\$45.00
UNITX95	Torx® Screw Pack - 9500 Series, Unitrol® Arm	
TXTK95	Torx® Screw Pack - 9500 Series, Tracks	
TX6700M	Torx® Screw Pack - 6000 Operator Cover	\$28.00

Note: Torx Tool Kit see page 12.

### 1600BC, 1601, 7500, 8000, 9300BC

MODEL NO.	PRODUCT DESCRIPTION	LIST PRICE
7701-1	Regular Arm Assembly, Non-Hold Open	\$108.00
7701-1M	Main Arm Assembly	\$59.00
7701-111	Secondary Arm Assembly	\$62.00
7701-1W	Arm Assembly Less Rod and Shoe	\$96.00
7701-11	Rod and Shoe Assembly	\$41.00
7701-1A	J Top Jamb Arm Assembly, Non-Hold Open	\$108.00
7701-1M	Main Arm Assembly	\$59.00
7701-121	Secondary Arm Assembly	\$62.00
7701-1W	Arm Assembly Less Rod and Shoe	\$96.00
7701-11A	Rod and Shoe Assembly	\$41.00
7701-1B	JL Top Jamb Arm Assembly, Non-Hold Open	\$108.00
7701-2M	Main Arm Assembly	\$59.00
7701-131	Secondary Arm Assembly	\$62.00
7701-2W	Arm Assembly Less Rod and Shoe	\$96.00
7701-11B	Rod and Shoe Assembly	\$41.00
*7701-5	Parallel Arm Assembly w/ 1618 Soffit Plate, Non-Hold Open	\$108.00
7701-1M	Main Arm Assembly	\$59.00
*7701-115	Secondary Arm Assembly	\$62.00
7701-1W	Arm Assembly Less Rod and Soffit Plate	\$96.00
*7701-15	Rod and 1618 Soffit Plate Assembly	\$41.00
**7701-5A	Parallel Arm Assembly w/ 1618 Soffit Plate, Non-Hold Open	\$108.00
7701-1M	Main Arm Assembly	\$59.00
**7701-115A	Secondary Arm Assembly	\$62.00
7701-1W	Arm Assembly Less Rod and Soffit Plate	\$96.00
**7701-15A	Rod and 1618 Soffit Plate Assembly	\$41.00

<sup>\*7500</sup> Series Only.

<sup>\*\*180°</sup> door swing using special template for doors hung on 6" to 8" wide throw hinges.

#### 1600BC, 1601, 7500, 8000, 9300BC

MODEL NO.	PRODUCT DESCRIPTION	LIST PRICE
*7701-6	Parallel Arm Assembly w/ 1618A Soffit Plate, Non-Hold Open	\$108.00
7701-1M	Main Arm Assembly	\$59.00
*7701-116	Secondary Arm Assembly	\$62.00
7701-1W	Arm Assembly Less Rod and Soffit Plate	\$96.00
*7701-16	Rod and 1618A Soffit Plate Assembly	\$41.00
*7701-6A	Parallel Arm Assembly w/ 1618A Soffit Plate, Non-Hold Open	\$108.00
7701-1M	Main Arm Assembly	\$59.00
**7701-116A	Secondary Arm Assembly	\$62.00
7701-1W	Arm Assembly Less Rod and Shoe	\$96.00
**7701-16A	Rod and Shoe Assembly	\$41.00
7701-3	Regular Arm Assembly, Hold Open	\$157.00
7701-1M	Main Arm Assembly	\$59.00
7701-113	Secondary Arm Assembly	\$98.00
7701-3W	Main Arm and Rod Less Holder Shoe Assembly	\$96.00
7701-13	Holder Shoe and Loop Assembly	\$61.00
7701-31	Adjusting Arm Assembly	\$20.20
7701-3A	J Top Jamb Arm Assembly, Hold Open	\$157.00
7701-1M	Main Arm Assembly	\$59.00
7701-123	Secondary Arm Assembly	\$98.00
7701-3WA	Main Arm and Rod Assembly	\$96.00
7701-13	Holder Shoe Assembly	\$61.00
7701-31A	Adjusting Arm Assembly	\$20.20
7701-3B	JL Top Jamb Arm Assembly, Hold Open	\$157.00
7701-2M	Main Arm Assembly	\$59.00
7701-133	Secondary Arm Assembly	\$98.00
7701-3WB	Main Arm and Rod Less Holder Shoe Assembly	\$96.00
7701-13	Holder Shoe Assembly	\$61.00
7701-31B	Adjusting Arm Assembly	\$20.20
7701-8	Parallel Arm Assembly, Hold Open	\$157.00
7701-1M	Main Arm Assembly	\$59.00
7701-118	Secondary Arm Assembly w/ 1628H Soffit	\$98.00
7701-3W	Main Arm and Rod Assembly	\$96.00
7701-13	Holder Shoe and Loop Assembly w/ 1628H Soffit Plate	\$61.00
7701-31	Adjusting Rod Assembly	\$20.20

<sup>\*1600</sup>BC, 1601, 8000, 9300BC Series Only.

<sup>\*\*180°</sup> door swing using special template for doors hung on 6" or 8" wide throw hinges.

### 1600BC, 1601, 7500, 8000, 9300BC

MODEL NO.	PRODUCT DESCRIPTION	LIST PRICE
7701-25	Tri-Style® Package w/ 1618 soffit (7500 series)	\$108.00
7701-26	Tri-Style® Package w/ 1618A soffit (all other series)	\$100.00
7701-AS	Arm Shoe Assembly	\$23.50
7701-ES	Elbow Screw and Washer Assembly	\$9.50
7701-HSS	Set Screw Hold Open Arm	\$9.00
7701-HS	Hex Screw for adjusting arm and washer	\$1.20
7701-MAS	Main Arm Screw	\$9.00
138x142	Arm Shoe Sleeve Nut and Screw	\$5.90

#### 9500

MODEL NO.	PRODUCT DESCRIPTION	LIST PRICE
9501-1	Regular Arm Assembly, Non-Hold Open	\$108.00
9501-1W	Main arm & tube assembly	\$52.00
9501-11	Rod & shoe assembly	\$20.20
9500-HS	Hex screw package	\$7.70
9501-1B	Top Jamb Deep Reveal Arm Assembly, Non-Hold Open	\$71.60
9501-2W	Main arm & arm tube assy	\$52.00
9501-11B	Rod & shoe assembly	\$17.30
9501-5	Parallel Arm Assembly w 9518 Bracket, Non-Hold Open	\$89.00
9501-3	Regular Arm Assembly, Hold Open	\$160.00
9501-1W	Main arm & rod assembly	\$52.00
9501-13	Hold open bracket assembly	\$73.00
9501-3B	Top Jamb Deep Reveal Arm Assembly, Hold Open	\$114.00
9501-3WB	Main arm & rod assy	\$52.00
9501-3W	Main arm & rod assy	\$52.00
9501-8	Parallel Arm Assembly w 9528H Bracket, Hold Open	\$166.00

#### 9540

MODEL NO.	PRODUCT DESCRIPTION	LIST PRICE	
9541-1	Regular and Top Jamb Arm (reveals up to 2-9/16")	\$108.00	
9541-5	Parallel Arm	\$89.00	
9541-1A	Top Jamb Arm (Deep Reveals 2-9/16" to 4-13/16")	\$71.00	
9541-1B	Top Jamb (Deep Reveals 4-13/16" to 8")		
9548	Parallel Arm Non-Hold Open Bracket	\$82.00	
95ASW	Main Arm Screw & Washer	\$7.00	

#### LOW PROFILE ARMS - 1680BC, 1681, 7581, 8081

MODEL NO.	PRODUCT DESCRIPTION	LIST PRICE
7780-1	Regular Arm, Low Profile Assembly, Non-Hold Open	\$108.00
7780-1MR	Main Arm and Adjusting Rod Assembly	\$96.00
7780-1TS	Tube and Shoe Assembly	\$41.00
7780-5	Parallel Arm, Low Profile Assembly w/ 1618 Soffit, Non-Hold Open	\$108.00
7780-1MR	Main Arm and Adjusting Rod Assembly	\$96.00
7780-5TS	Tube and Soffit 1618 Assembly	\$41.00
7780-6	Parallel Arm, Low Profile Assembly w/ 1618A Soffit, Non-Hold Open	\$108.00
7780-1MR	Main Arm and Adjusting Rod Assembly	\$96.00
7780-6TS	Tube and Shoe/Soffit Rod Assembly (1618A)	\$41.00
7780-25	Low Profile, Non-Hold Open Tri-Style® Assembly (7581)	\$108.00
7780-26	Low Profile, Non-Hold Open Tri-Style® Assembly (1680BC, 1681, 8081)	\$106.00
7701-AS	Arm Shoe Assembly	\$23.50
7701-HSS	Hold Open Set Screw	\$9.00
7701-HS	Hex Screw	\$1.20
7701-ES	Screw and Washer Assembly	\$9.50

#### MISCELLANEOUS PARTS - 1600BC, 1601, 7500, 8000, 9300BC

MODEL NO.	PRODUCT DESCRIPTION	LIST PRICE
1543R	Jackscrew - Right Hand	¢1470
1543L	Jackscrew - Left Hand	\$14.20
455	Locknut (holder loop to bracket)	\$13.20
1554	Friction Disc (holder loop)	\$8.00
7701-HW	Hold Open Wrench	\$7.70

### CLOSERPLUS®, CLOSERPLUS RAMP™, CLOSERPLUS SPRING™ ARMS - 1600BC, 1601, 7500, 8000, 9500

MODEL NO.	PRODUCT DESCRIPTION	LIST PRICE
6770-5	CloserPlus® Arm Assembly, Non-Hold Open (1600BC, 1601, 7500, 8000)	\$188.00
6750R-8	CloserPlus Ramp™ Arm assembly, Hold Open (7500, 8000)	\$250.00
6870T-8	CloserPlus® Arm Assembly, Hold Open (1600BC, 1601, 7500, 8000)	\$259.00
6770P	Hole Plug (CLP or CPS Arms)	¢12.00
6770S	Removable Stop	\$12.90
CPS6770-5	CloserPlus® Spring™ Arm Assembly, Non-Hold Open (1600BC, 1601, 7500, 8000)	\$367.00
CPS6870T-8	CloserPlus® Spring™ Arm Assembly, Hold Open (1600BC, 1601, 7500, 8000)	\$439.00
CPSK6770	CloserPlus® Spring™ Kit (1600BC, 1601, 7500, 8000)	\$154.00
9770-5	CloserPlus® Arm, Non-Hold Open (9500 Only)	\$130.00
9870T-8	CloserPlus® Arm, Hold Open (9500 Only)	\$190.00

#### **CUSHION STOP ARM 1600BC, 1601BC**

MODEL NO.	PRODUCT DESCRIPTION	LIST PRICE
7701-CA	Cushion Stop Arm Complete Assembly	\$181.00
CAK7701	Cushion Stop Arm Kit	\$44.70
6620-12	Cushion Stop Arm Adjustment Tube & Shoe	\$164.00
7701-HS	Cushion Stop Arm Hex Screw	\$1.20

USA & Canada Prices Effective May 1, 2021

#### RIGID ARMS - 1600BC, 1601, 7500, 8000, 9500

MODEL NO.	PRODUCT DESCRIPTION	LIST PRICE
R7701-1	Regular Rigid Arm (7500, 8000 Only)	\$165.00
PR7701-5	Parallel Rigid Arm, Non-Hold Open (1600BC, 1601, 7500, 8000)	\$141.00
PR7701-8R	Parallel Rigid Arm, Hold Open, Right Hand (1600BC, 1601, 7500, 8000)	¢102.00
PR7701-8L	Parallel Rigid Arm, Hold Open, Left Hand (1600BC, 1601, 7500, 8000)	\$192.00
PRO7701-5	Parallel Rigid Arm w/ Offset Soffit Plate, Non-Hold Open (7500, 8000 Only)	\$169.00
PRO7701-8R	Parallel Rigid Arm w/ Offset Soffit Plate, Hold Open, Right Hand (7500, 8000 Only)	\$196.00
PRO7701-8L	Parallel Rigid Arm w/ Offset Soffit Plate, Hold Open, Left Hand (7500, 8000 Only)	
R9501-1	Regular Rigid Arm (9500 Only)	¢165.00
PR9501-5	Parallel Rigid Arm, Non-Hold Open (9500 Only)	\$165.00
PR9501-8R	Parallel Rigid Arm, Friction Hold Open, Right Hand (9500 Only)	\$163.00
PR9501-8L	Parallel Rigid Arm, Friction Hold Open, Left Hand (9500 Only)	
PRO9501-5	Parallel Rigid Arm w/Offset Soffit Plate, Non-Hold Open (9500 Only)	\$157.00
PRO9501-8R	Parallel Rigid Arm w/Offset Soffit Plate, Hold Open, Right Hand (9500 Only)	\$178.00
PRO9501-8L	Parallel Rigid Arm w/Offset Soffit Plate, Hold Open, Left Hand (9500 Only)	

#### **ARM ASSEMBLIES - 1700**

MODEL NO.	PRODUCT DESCRIPTION	LIST PRICE
1700-1	Arm Assembly, Non-Hold Open	\$70.00
1700-3	Arm Assembly, Hold Open	\$109.00

## STAINLESS STEEL ARMS - 1601SS, 7500SS

MODEL NO.	PRODUCT DESCRIPTION	LIST PRICE
7701SS-1	Regular Arm Assembly (SS), Non-Hold Open	\$414.00
7701SS-1M	Main Arm Assembly (SS)	\$213.00
7701SS-111	Secondary Arm Assembly (SS)	\$215.00
7701SS-1A	J Top Jamb Arm Assembly, Non-Hold Open	\$414.00
7701SS-1M	Main Arm Assembly (SS)	\$213.00
7701SS-121	Secondary Arm Assembly (SS)	\$215.00
^7701SS-6	Parallel Arm Assembly (SS), Non-Hold Open	\$414.00
7701SS-1M	Main Arm Assembly (SS)	\$213.00
^7701SS-116	Secondary Arm Assembly (SS)	\$215.00
7701SS-AS	Arm Shoe Assembly	\$56.00
7701SS-ES	Screw and Washer Assembly	\$10.70

<sup>^1601</sup>SS and 7500SS only.

#### **SECURITY ARMS AND TRACK ASSEMBLIES - 7570**

MODEL NO.	PRODUCT DESCRIPTION	LIST PRICE
*7771-1	Regular Rigid Arm Assembly, Non-Hold Open	\$236.00
*7771-5	Parallel Rigid Arm Assembly, Non-Hold Open	\$261.00
*CLP7771-5	CloserPlus® Arm Assembly, Non-Hold Open	\$303.00
*CLP7771-8T	CloserPlus® Arm Assembly, Hold Open	\$366.00
*CPS7771-5	CloserPlus Spring™ Arm Assembly, Non-Hold Open	\$466.00
*CPS7771-8T	CloserPlus Spring™ Arm Assembly, Hold Open	\$530.00
*7771ST-1A	Slide Track - Arm Only	\$152.00
*7771ST-1T	Pull Side Slide Track Assembly, Non-Hold Open	\$267.00
*7771ST-5T	Push Side Slide Track Assembly, Non-Hold Open	\$207.00
7740SLD	Assembly Pack	\$102.80

<sup>\*</sup>Furnished standard with Torx® security screws. Sex Nuts not included.

### UNITROL® ARMS - 1600BC, 1601, 7500, 8000

MODEL NO.	PRODUCT DESCRIPTION	LIST PRICE
6100-11	Arm Assembly, Non-Hold Open, Door Width 28" to 32"	
6100-13	Arm Assembly, Non-Hold Open, Door Width 33" to 41"	\$413.00
6100-14	Arm Assembly, Non-Hold Open, Door Width 42" to 48"	
6100-1	Arm Assembly, Hold Open, Door Width 28" to 32"	
6100-3	Arm Assembly, Hold Open, Door Width 33" to 41"	\$522.00
6100-4	Arm Assembly, Hold Open, Door Width 42" to 48"	

#### **UNITROL® ARMS - 7570 SECURITY**

MODEL NO.	PRODUCT DESCRIPTION	LIST PRICE
6100-11	Arm Assembly, Non-Hold Open, Door Width 28" to 32"	
6100-13	Arm Assembly, Non-Hold Open, Door Width 33" to 41"	\$413.00
6100-14	Arm Assembly, Non-Hold Open, Door Width 42" to 48"	

#### **UNITROL® ARMS - 9500**

MODEL NO.	PRODUCT DESCRIPTION	LIST PRICE
9100-11	Arm Assembly, Non-Hold Open, Door Width 28" to 32"	
9100-13	Arm Assembly, Non-Hold Open, Door Width 33" to 41"	\$413.00
9100-14	Arm Assembly, Non-Hold Open, Door Width 42" to 48"	
9100-1	Arm Assembly, Hold Open, Door Width 28" to 32"	
9100-3	Arm Assembly, Hold Open, Door Width 33" to 41"	\$522.00
9100-4	Arm Assembly, Hold Open, Door Width 42" to 48"	

#### UNITROL® ARMS - 78B/F

MODEL NO.	PRODUCT DESCRIPTION	LIST PRICE
6130-17	Arm Assembly, Non-Hold Open, Door Width 28" to 32"	
6130-18	Arm Assembly, Non-Hold Open, Door Width 33" to 41"	\$413.00
6130-19	Arm Assembly, Non-Hold Open, Door Width 42" to 48"	
6130-7	Arm Assembly, Hold Open, Door Width 28" to 32"	
6130-8	Arm Assembly, Hold Open, Door Width 33" to 41"	\$522.00
6130-9	Arm Assembly, Hold Open, Door Width 42" to 48"	

## **ASSA ABLOY**

USA & Canada Prices Effective May 1, 2021

### TOP JAMB UNITROL® ARMS - 1600BC, 1601, 7500, 8000

MODEL NO.	PRODUCT DESCRIPTION	LIST PRICE
J6100-4	Arm Assembly, Non-Hold Open, Frame Reveals 2-1/8" to 3-1/4"	
J6200-4	Arm Assembly, Non-Hold Open, Frame Reveals 1/2" to 2"	
J6400-4	Arm Assembly, Non-Hold Open, Frame Reveals 3-3/8" to 4-1/4"	
J6500-41	Arm Assembly, Non-Hold Open, Frame Reveals 4-3/8" to 5-3/8"	\$460.00
J6500-42	Arm Assembly, Non-Hold Open, Frame Reveals 5-1/2" to 6-3/8"	
J6500-43	Arm Assembly, Non-Hold Open, Frame Reveals 6-1/2" to 7-3/8"	
J6600-4	Arm Assembly, Non-Hold Open, Frame Reveals 0" to 3/8"	
J6100-7	Arm Assembly, Hold Open, Frame Reveals 2-1/8" to 3-1/4"	
J6200-7	Arm Assembly, Hold Open, Frame Reveals 1/2" to 2"	
J6400-7	Arm Assembly, Hold Open, Frame Reveals 3-3/8" to 4-1/4"	
J6500-71	Arm Assembly, Hold Open, Frame Reveals 4-3/8" to 5-3/8"	\$586.00
J6500-72	Arm Assembly, Hold Open, Frame Reveals 5-1/2" to 6-3/8"	
J6500-73	Arm Assembly, Hold Open, Frame Reveals 6-1/2" to 7-3/8"	
J6600-7	Arm Assembly, Hold Open, Frame Reveals 0" to 3/8"	

## SLIDE TRACKS (INCLUDING STP) - 7500ST, 8000ST

MODEL NO.	PRODUCT DESCRIPTION	LIST PRICE
7701ST-1T	Pull Side Slide Track Assembly, Non-Hold Open	\$207.00
7701ST-5T	Push Side Slide Track Assembly, Non-Hold Open	
7701ST-1T180	Pull Side Slide Track Assembly, Non-Hold Open 180°	
7701ST-3T	Pull Side Slide Track Assembly, Hold Open	¢211.00
7701ST-8T	Push Side Slide Track Assembly, Hold Open	\$311.00
7701ST-1A	Arm Assembly (all except STP)	\$113.00
7701STP-1A	Arm Assembly (STP only)	\$113.00
7700STEC	End Cap (2 required)	\$8.00
7700SLD	Slider Assembly	\$109.00
7700ASR	Retaining Ring	\$3.70
7700AS	Arm Stud	\$7.60
7700ASC	Arm Stud Clip	\$9.80
7701PT-DE-1R	Double Egress Arm Assembly, Right Hand	¢207.00
7701PT-DE-1L	Double Egress Arm Assembly, Left Hand	\$207.00
7701ST-1ATR	Double Egress Arm Tube Assembly, Right Hand	¢150.00
7701ST-1ATL	Double Egress Arm Tube Assembly, Left Hand	\$150.00
7701ST-1AT	Arm Tube Assembly (all except STP)	
7701ST-1AR	Adjusting Rod Assembly (all units)	\$61.00
7701STP-1AT	Arm Tube Assembly (STP only)	
7700ALAS	Arm Length Adjusting Screw	\$7.30

### LOW PROFILE SLIDE TRACKS - 7540, 8041, 8051

MODEL NO.	PRODUCT DESCRIPTION	LIST PRICE
7740ST-1T	Pull Side Slide Track Assembly, Non-Hold Open	\$207.00
7740ST-5T	Push Side Slide Track Assembly, Non-Hold Open	\$207.00
7740ST-3T	Pull Side Slide Track Assembly, Hold Open	\$263.00
7740ST-8T	Push Side Slide Track Assembly, Hold Open	\$203.00
7740ST-1A	Arm Assembly	\$113.00
7740SLD	Slider Assembly, Non-Hold Open	\$102.80
7740HSLD	Slider Assembly, Hold Open	\$150.00
7701ST-1AT	Arm Tube Assembly	¢C1.00
7740ST-1AR	Adjusting Rod Assembly	\$61.00

#### **SLIDE TRACKS ASSEMBLIES & PARTS - 9500**

MODEL NO.	PRODUCT DESCRIPTION	LIST PRICE
9501ST-1T	Pull Side Track (Non-Hold Open)	\$207.00
9501ST-5T	Push Side Track and Arm Assembly (Non-Hold Open)	\$207.00
9501ST-3T	Pull Side Track (Hold Open)	¢211.00
9501ST-8T	Push Side Track and Arm Assembly (Hold Open)	\$311.00
9501ST-1A	Push or Pull Side Arm (Non-Hold Open or Hold Open)	\$113.00

### **ARM ASSEMBLIES - 78-B/F**

MODEL NO.	PRODUCT DESCRIPTION	LIST PRICE
B/F-1	Regular Arm Assembly, Non-Hold Open	\$108.00
B/F-1M	Main Arm	\$59.00
B/F-1W	Main Arm Less Rod and Shoe	\$96.00
B/F-11	Rod and Shoe	\$41.00
B/F-5	Parallel Arm Assembly, Non-Hold Open	\$108.00
B/F-1M	Main Arm	\$59.00
B/F-5W	Main Arm Less Rod and Soffit Plate	\$96.00
B/F-15	Rod and Soffit Plate	\$41.00
78PRA-5	Parallel Rigid Arm Assembly, Non-Hold Open	\$179.00
78PRA-8R	Parallel Rigid Arm Assembly, Hold Open (Right Hand)	\$193.00
78PRA-8L	Parallel Rigid Arm Assembly, Hold Open (Left Hand)	\$193.00
7701-HS	Hex Screw and Washer Assembly	\$1.20
7701-HSS	Square Head Set Screw	\$9.00
7701-ES	Elbow Screw	\$9.50

and more open world

Experience a safer

#### **PARTS - 78-B/F**

MODEL NO.	PRODUCT DESCRIPTION	LIST PRICE
24BD	B/D Spring	\$164.00
56EF	E/F Spring	\$183.00
1543R	Jackscrew - Right Hand	\$14.20
1543L	Jackscrew - Left Hand	
455	Locknut	\$13.20
1554	Friction Disc	\$8.00
78-SW	Spanner Wrench	\$20.00

#### **ARM ASSEMBLIES AND PARTS - 7900**

MODEL NO.	PRODUCT DESCRIPTION	LIST PRICE
7900PK	Dress Plate Kit	\$97.00
7950-1L	Arm Assembly, Non-Hold Open, Left Hand	
7950-1R	Arm Assembly, Non-Hold Open, Right Hand	\$154.00
7950-3	Arm Assembly, Hold Open	1
7950ST	Track Assembly, Non-Hold Open	\$276.00
7950STH	Track Assembly, Hold Open	\$276.00
7900SLD	Non-Hold Open Slider	¢117.00
7950SLD	Hold Open Slider	\$117.00
7900SP	Complete Screw Pack	\$27.20
7950H	Hold Open Assembly	\$116.00

#### **ARM ASSEMBLIES AND PARTS - 7970 SECURITY**

MODEL NO.	PRODUCT DESCRIPTION	LIST PRICE
7970PK	Security Dress Plate Kit	\$106.00
7970-1L	Security Arm Assembly, Left Hand	¢150.00
7970-1R	Security Arm Assembly, Right Hand	\$158.00
7970ST	Security Track Assembly	\$285.00
7970SLD	Slider	\$117.00
7970SP	Complete Screw Pack	\$62.40
70TK	Torx® Tool Kit	\$194.00

#### **SLIDE TRACK ASSEMBLIES AND PARTS - 2800ST**

MODEL NO.	PRODUCT DESCRIPTION	LIST PRICE
28ST-IT	Pull Side Slide Track & Arm Assembly, Non-Hold Open	\$207.00
28ST-3T	Pull Side Slide Track & Arm Assembly, Hold Open	\$311.00
28ST-5T	Push Side Slide Track & Arm Assembly, Non-Hold Open	\$207.00
28ST-8T	Push Side Slide Track & Arm Assembly, Hold Open	\$311.00
2800LAP	Closer Body Only	\$471.00
SP2800B	Closer Screw Pack	\$12.20
SP2800S	Spline Screw Pack	\$30.60
SP28T	Track Screw Pack	\$16.30
2800P	Plastic Cover	\$43.00
28STHO	Hold Open Assembly	\$51.20
28STPB	Stop Mount Track Angle Bracket	\$54.30

USA & Canada Prices Effective May 1, 2021

#### **MOTOR AND MAIN ARM ASSEMBLIES - 5600**

MODEL NO.	PRODUCT DESCRIPTION	LIST PRICE
5610M	Motor and Main Arm Assembly	¢1 240 00
5630M	Motor, Main Arm and Tube Assembly	\$1,240.00

#### **PARTS - 5600**

MODEL NO.	PRODUCT DESCRIPTION	LIST PRICE
5600IN	Inverter	\$698.00
5700M	Motor Assembly	\$1,143.00
5600SP	Screw Pack	\$27.00
5600COV	Cover	\$110.00
5600PS	Power Supply	\$117.00
5700PC	Power Cord	\$24.00

### ARM AND TRACK ASSEMBLIES -5500, 5700

MODEL NO.	PRODUCT DESCRIPTION	LIST PRICE
5710-1	Arm and Track Assembly (Pull) (5700)	\$329.00
7701ST-1A	Arm Assembly (5700)	\$113.00
7200-1T	Track Assembly (5700)	\$230.00
7110-1A	Arm Assembly (Pull) (5500)	\$180.00
7100-1T	Track Assembly (Pull) (5500)	\$230.00
7701-1A	Arm Assembly (Push) (5500/5700)	\$108.00
7701-1W	Main Arm & Rod (Push) (5500/5700)	\$96.00
7701-11A	Adjusting Tube & Shoe (Push) (5500/5700)	\$41.00

#### **PARTS - 5700**

MODEL NO.	PRODUCT DESCRIPTION	LIST PRICE
1601LAP	Closer Body, Size 1-6	\$200.00
5700M	Motor Assembly	\$1,143.00
5700IN	Inverter	\$698.00
5700CVR	Cover	\$110.00
5700SW	On/Off Switch	\$6.50
5700RS	Reed Switch	\$23.00
5700PWS	RF Power Supply	\$117.00
5700PC	Power Cord	\$24.00

#### **UNIT SUB-ASSEMBLIES - 6000**

MODEL NO.	PRODUCT DESCRIPTION	LIST PRICE
6011LAP	Unit Sub-Assembly (6011, 6051)	
6021LAP	Unit Sub-Assembly (6021, 6031, 6061, 6071)	¢2.100.00
H6010LAP	Unit Sub-Assembly (6010, 6050)	\$3,109.00
H6020LAP	Unit Sub-Assembly (6020, 6030, 6060, 6070)	

#### **ARM AND TRACK ASSEMBLIES - 6000**

MODEL NO.	PRODUCT DESCRIPTION	LIST PRICE
6610-1	Arm and Track Assembly (6010, 6011)	\$345.00
7210-1A	Arm Assembly	\$180.00
7200-1T	Track Assembly	\$230.00
6020-1	Arm Assembly (6020, 6021)	\$192.00
6020-1W	Main Arm and Rod	\$167.00
6620-12	Adjusting Tube and Shoe	\$164.00
6030-1	Arm Assembly (6030, 6031)	\$352.00
6030-1W	Main Arm and Rod	\$181.00
6620-12	Adjusting Tube and Shoe	\$164.00
6050-1L	Arm and Track Assembly , Left Hand (6050, 6051)	\$561.00
7250-1L	Arm Assembly Left Hand	\$391.00
7200-1T	Track Assembly	\$230.00
6050-1R	Arm and Track Assembly, Right Hand (6050, 6051)	\$561.00
7250-1R	Arm Assembly Right Hand	\$391.00
7200-1T	Track Assembly	\$230.00
6051-1L	Arm and Track Assembly - Deep Reveal (LH)	\$561.00
6051-11L	Arm Assembly - Deep Reveal (LH)	\$391.00
6051-1R	Arm and Track Assembly - Deep Reveal (RH)	\$561.00
6051-11R	Arm Assembly - Deep Reveal (RH)	\$391.00
6660-1	Arm Assembly (6060, 6061)	\$401.00
6660-11	Rod and Snubber Assembly	\$181.00
6670-1	Arm Assembly (6070, 6071)	\$401.00
6670-11	Rod and Snubber Assembly	\$181.00
6061-1	Unitrol® Arm Assembly (D6001DE)	\$352.00
6660-11	Rod and Snubber Assembly	\$181.00
6071-1	Unitrol® Arm Assembly (D6001DE1, D6001DE2) Double Egress, Deep Reveal	\$352.00
6070-1	Rod and Snubber Assembly	\$181.00

PARTS - 6000 (MODELS ENDING IN "1" i.e. 6011, 6031, etc.)

MODEL NO.	PRODUCT DESCRIPTION	LIST PRICE
6001COV	Cover - Single	\$199.00
D6001COV-36	Cover - Double 36"	
D6001COV-38	Cover - Double 38"	
D6001COV-40	Cover - Double 40"	
D6001COV-42	Cover - Double 42"	\$245.00
D6001COV-44	Cover - Double 44"	
D6001COV-46	Cover - Double 46"	
D6001COV-48	Cover - Double 48"	
6001BP	Back Plate - Single	\$175.00
D6001BP-36-LH	Back Plate - Double 36" - Left Hand	
D6001BP-36-RH	Back Plate - Double 36" - Right Hand	
D6001BP-38-LH	Back Plate - Double 38" - Left Hand	\$221.00
D6001BP-38-RH	Back Plate - Double 38" - Right Hand	\$221.00
D6001BP-40-LH	Back Plate - Double 40" - Left Hand	
D6001BP-40-RH	Back Plate - Double 40" - Right Hand	
D6001BP-42-LH	Back Plate - Double 42" - Left Hand	
D6001BP-42-RH	Back Plate - Double 42" - Right Hand	
D6001BP-44-LH	Back Plate - Double 44" - Left Hand	\$276.00
D6001BP-44-RH	Back Plate - Double 44" - Right Hand	\$276.00
D6001BP-46-LH	Back Plate - Double 46" - Left Hand	
D6001BP-46-RH	Back Plate - Double 46" - Right Hand	
D6001BP-48-LH	Back Plate - Double 48" - Left Hand	£350.00
D6001BP-48-RH	Back Plate - Double 48" - Right Hand	\$350.00
6001DAB	Drop Angle Bracket - Single 36"	£100.00
6001DAB2	Drop Angle Bracket - Single 38" and up	\$199.00
D6001DAB-36	Drop Angle Bracket - Double 36"	
D6001DAB-38	Drop Angle Bracket - Double 38"	\$216.00
D6001DAB-40	Drop Angle Bracket - Double 40"	
D6001DAB-42	Drop Angle Bracket - Double 42"	
D6001DAB-44	Drop Angle Bracket - Double 44"	\$246.00
D6001DAB-46	Drop Angle Bracket - Double 46"	
D6001DAB-48	Drop Angle Bracket - Double 48"	\$272.00
6011TAB-1	Pull Transom, Single 36"	
6011TAB-2	Pull Transom, Single 38" and up	
D6011TAB-36	Pull Transom Double 36"	\$199.00
D6011TAB-38	Pull Transom Double 38"	
D6011TAB-40	Pull Transom Double 40"	
D6011TAB-42	Pull Transom Double 42"	
D6011TAB-44	Pull Transom Double 44"	\$246.00
D6011TAB-46	Pull Transom Double 46"	
D6011TAB-48	Pull Transom Double 48"	\$272.00
6021TAB-1	Push Transom Single 36"	
6021TAB-2	Push Transom Single 38" and up	
D6021TAB-36	Push Transom Double 36"	\$199.00
D6021TAB-38	Push Transom Double 38"	
D6021TAB-40	Push Transom Double 40"	
D6021TAB-42	Push Transom Double 42"	#3.4C.00
D6021TAB-44	Push Transom Double 44"	\$246.00

## PARTS - 6000 (MODELS ENDING IN "1" i.e. 6011, 6031, etc.) (cont.)

MODEL NO.	PRODUCT DESCRIPTION	LIST PRICE
D6021TAB-46	Push Transom Double 46"	\$246.00
D6021TAB-48	Push Transom Double 48"	\$272.00
6001PM	Power Module Sub-Assembly	\$939.00
6001ENLH	End Cap - Left Hand	\$65.00
6001ENRH	End Cap - Right Hand	·
6001U	Union - Single	\$225.00
D6001U	Union - Double	\$269.00
6001US	Union Spacer	\$15.00
6001CON	Conduit Assembly - Single	\$149.00
D6001CON	Conduit Assembly - Double	\$166.00
6000IN	Inverter	\$1,309.00
5700SW	On/Off Switch	\$6.50
6000CB	Circuit Breaker	\$45.70
6000SUP	Power Supply	\$225.00
7500LAP	7500 Closer Body	\$440.00
6000MS	Motor Support	\$141.00
6001SK	Shim Kit	\$30.00
6001SC-1	Screw Pack - Back Plate	\$17.00
6001SC-2	Screw Pack - Standard	\$48.00
D6001SYNC	Sync Cable	\$16.00

### PARTS - 6000 (MODELS ENDING IN "0"; i.e. 6010, 6030, etc.)

**Norton** 

MODEL NO.	PRODUCT DESCRIPTION	LIST PRICE
6000IN	Inverter	\$1,309.00
H6000COV	Cover	\$199.00
5700SW	On/Off Switch	\$6.50
6000DAB	Drop Angle Bracket	¢1C1 00
6000DAB180	Drop Angle Bracket - 180° Swing	\$161.00
6000CB	Circuit Breaker	\$45.70
6000SUP	Power Supply	\$225.00
6000SEC	Security Plate Pack	\$161.00
6000SFB	Aluminum Storefront Bracket	
SP6000	Screw Pack	\$52.60

#### **ARM AND TRACK ASSEMBLIES - 6300**

MODEL NO.	PRODUCT DESCRIPTION	LIST PRICE
6310-1	Arm and Track Assembly (6311, 6312)	\$345.00
6310-1W	Arm Assembly	\$345.00
7100-1T	Track Assembly	\$230.00
6330-1	Arm Assembly (6331, 6332)	\$352.00
6330-1W	Main Arm and Rod	\$181.00
6620-12	Adjusting Tube and Shoe	\$164.00
6350-1L	Double Egress Arm, Left Hand (6351, 6352)	\$561.00
6350-1LW	Arm Assembly, Left Hand	\$391.00
7100-1T	Track Assembly	\$230.00
6350-1R	Double Egress Arm, Right Hand (6351, 6352)	\$561.00
6350-1RW	Arm Assembly, Right Hand	\$391.00
7100-1T	Track Assembly	\$230.00

#### **PARTS - 6300**

MODEL NO.	PRODUCT DESCRIPTION	LIST PRICE
6300END	End Cap Kit	\$300.00
6300SP	Screw Pack	\$59.90
6300COV	Cover (6312, 6332, 6342, 6352)	\$199.00
6300CM2	Power Supply/Board Assembly	\$1,184.00
6300CAB2	Cable Kit	\$131.00
6300COV2	Cover (6311, 6331, 6341, 6351)	\$199.00

## **UNIT SUB-ASSEMBLIES - 6300**

MODEL NO.	PRODUCT DESCRIPTION	LIST PRICE
6300LAP	Pull or Push Sub-Assembly (All Models)	\$3,136.00

#### **CLOSER BODIES - SAFEZONE®**

MODEL NO.	PRODUCT DESCRIPTION	LIST PRICE
720XLAPS24L	Closer Body, 24V, Selective Hold Open, Left Hand	¢1 022 00
720XLAPS24R	Closer Body, 24V, Selective Hold Open, Right Hand	\$1,033.00

Note: "X" in part number - specify closer size.

#### SLIDE TRACKS AND ARM ASSEMBLIES - SAFEZONE®

MODEL NO.	PRODUCT DESCRIPTION	LIST PRICE
7100-1T	Slide Track (7110SZ, 7150SZ)	\$230.00
7110-1A	Slide Arm (7110SZ)	\$180.00
7150-1R	Double Egress Arm - Right Hand (7150SZ)	¢201.00
7150-1L	Double Egress Arm - Left Hand (7150SZ)	\$391.00
7701-1A	Double Lever Arm (7120SZ)	\$108.00
7701-1B	Double Lever Arm (7130SZ)	\$100.00
7100SLD	Slider Assembly (part of slide track assembly)	\$109.00
7100CB	Cushion Block	\$76.00

#### **COVERS - SAFEZONE®**

MODEL NO.	PRODUCT DESCRIPTION	LIST PRICE
7100CL	Left Hand	¢ 477 00
7100CR	Right Hand	\$477.00

#### PARTS - SAFEZONE®

MODEL NO.	PRODUCT DESCRIPTION	LIST PRICE
7100SK	Sensor Kit	\$526.00
7100PS	Power Supply (120V only)	\$213.00
7100REM	Remote	\$70.00

## Norton Hectrified Parts

#### **CLOSER BODIES - 7200**

MODEL NO.	PRODUCT DESCRIPTION	LIST PRICE
720XLAPS24L	Closer/Holder Assembly, 24V, Left Hand	¢1,022,00
720XLAPS24R	Closer/Holder Assembly, 24V, Right Hand	\$1,033.00

Note: "X" in part number - specify closer size.

#### **SLIDE TRACKS AND ARM ASSEMBLIES - 7200**

MODEL NO.	PRODUCT DESCRIPTION	LIST PRICE
7100-1T	Slide Track for 7210, 7240, 7250	\$230.00
7110-1A	Slide Arm for 7210	\$180.00
7140-1A	Connected Free Swing Arm Assembly for 7240	\$284.00
7150-1R	Double Egress Arm, Right Hand for 7250	\$201.00
7150-1L	Double Egress Arm, Left Hand for 7250	\$391.00
7701-1A	Double Lever Arm for 7220	\$108.00
7701-1B	Double Lever Arm for 7230	
7950-1L	Arm Assembly, Non-Hold Open, Left Hand - 7290	\$154.00
7950-1R	Arm Assembly, Non-Hold Open, Right Hand - 7290	
7950ST	Track Assembly, Non-Hold Open - 7290	\$276.00

#### **SLIDE TRACK AND ARM PARTS - 7200**

MODEL NO.	PRODUCT DESCRIPTION	LIST PRICE
7100CB	Cushion Block (part of slider assembly)	\$76.00
7240SP	Screw Pack for CFS Arm	\$105.00

#### **PARTS - 7200**

MODEL NO.	PRODUCT DESCRIPTION	LIST PRICE
MPSOCOV	Cover (Support Unit)	\$140.00
SHOK	Selective Hold Open Switch Assembly 24V	\$124.00
SHO	Switch 24V	\$119.00

# **Norton**

#### TRACK ASSEMBLIES - POWER TRACK®

MODEL NO.	PRODUCT DESCRIPTION	LIST PRICE
PTO24	Hinge Side Track, Support, 24V	¢446.00
PPTO24	Stop Side Track, Support, 24V	\$446.00

Note: Primary or Support Unit Assemblies include track, slider assembly and solenoid block assembly. Hook-up box not included.

#### TRACK PARTS - POWER TRACK®

MODEL NO.	MODEL NO. PRODUCT DESCRIPTION			
7700SLD	7700SLD Slider Assembly			
7700ASC	7700ASC Slider Arm Stud Clip (included in slider assembly)			
7700STEC	Track Assembly End Cap	\$8.00		
PT24SOL	Solenoid Block Assembly 24V	\$302.00		

#### **ARM ASSEMBLIES - POWER TRACK®**

MODEL NO.	PRODUCT DESCRIPTION	LIST PRICE
7701ST-1A	Standard Arm Assembly	\$113.00
7701ST-1AT	Adjusting Head and Tube Assembly	\$61.00
7701ST-1AR	Adjusting Rod Assembly	\$01.00
7701PT-DE-1R	Double Egress Arm Assembly, Right Hand	\$207.00
7701PT-DE-1L	Double Egress Arm Assembly, Left Hand	\$207.00
7701ST-1ATR	Double Egress Adjusting Arm and Tube Assembly, Right Hand	\$150.00
7701ST-1ATL	Double Egress Adjusting Head and Tube Assembly, Left Hand	\$130.00
7700AS	Arm Stud	\$7.60
7700ASR	Retaining Ring	\$3.70
7700ALAS	Arm Length Adjusting Screw	\$7.30

#### **HOOK-UP BOXES AND PARTS - POWER TRACK®**

MODEL NO.	PRODUCT DESCRIPTION	LIST PRICE	
PTOHB24	Hook-Up Box Support Unit, 24V, Hinge Side	\$276.00	
PTOHB120	Hook-Up Box Support Unit, 120V, Hinge Side	\$376.00	
PPTOHB24	Hook-Up Box Support Unit, 24V, Stop Side	\$357.00	
PPTOHB120	Hook-Up Box Support Unit, 120V, Stop Side	00.1ددد	
PTO125V	Fuse	\$20.50	
PTOHBCOV	Hook-Up Box Cover Kit (includes cover and screws), Support Unit	\$75.00	
PTOPCB24	Hook-Up Board, 24V, Support Units	\$176.00	
PTOPCB120	PTOPCB120 Hook-Up Board, 120V, Support Units		
P7700PB	Push Side Hook-Up Box Plug Button	\$9.00	
PT24SOL	Solenoid Block Assembly (24V)	\$302.00	

Note: Specify finish on all hook-up boxes. Specify finish on smoke detector cover.

Norton



Price List

USA and Canada Prices Effective March 16, 2020

#### Service Center Business Hours ASSA ABLOY Door Security Solutions Customer Service – Monroe

8:00 a.m. - 4:30 p.m. (Eastern)

1902 Airport Road Monroe, NC 28110

Telephone Number: (800) 457-5670 Fax Number: (800) 221-0489

# ASSA ABLOY Door Security Solutions Canada Customer Service – Vaughan

8:00 a.m. – 4:30 p.m. (Eastern)

160 Four Valley Drive Vaughan ON L4K 4T9

Telephone Number: (800) 461-3007 Fax Number: (800) 461-8989

# ASSA ABLOY Door Security Solutions Customer Service – West

5678 Concours Street Ontario, CA 91764 Tel: 909-593-2100 Fax: 909-593-2500

#### **Rixson TPS**

8:00 a.m. – 4:30 p.m. (Eastern) Telephone Number: (866) 474-9766

### Holiday Schedule\*

ASSA ABLOY Door Security Solutions Customer Service Center, Monroe, NC, and Rixson TPS, will be CLOSED on the following holidays:

USA Canada

April 2 April 2: Good Friday
May 31 May 24: Victoria Day
July 5 July 1: Canada Day
September 6 August 2: Civic Holiday
November 25, 26 September 6: Labour Day
December 23, 24 October 11: Thanksgiving Day
December 25: Christmas Day

October 29, 30 (Inventory)

December 25: Christmas Da

December 26: Boxing Day

#### ORDERING PROTOCOL

Please submit Quick Ship Program Items and Factory Items on separate purchase orders.

If you have a Quote, please include the quote number on the purchase order. Orders without this information may be delayed. Check all acknowledgements for accuracy.

Visit our website at www.rixson.com for current product information.

**ASSA ABLOY** 

USA & Canada Prices Effective May 1, 2021

#### Trademark Use Policy: ASSA ABLOY Americas

The following policy ("Policy") of ASSA ABLOY Americas ("ASSA ABLOY"), and all of its affiliated group companies (collectively, the "Group Companies"), applies to the use of certain intellectual property of all such Group Companies, including all trademarks, names, logos, product images, and related information (the "ASSA ABLOY Marks"). ASSA ABLOY Marks are proprietary and critical to the success of ASSA ABLOY and the Group Companies, and may only be used in strict compliance with this Policy.

This Policy covers any person or entity reselling any product of any Group Company with the consent of such Group Company (each, an "Approved Reseller"). Each Approved Reseller has a non-exclusive right to use certain of the ASSA ABLOY Marks relating to any of the Group Companies for which it is an Approved Reseller, subject to the following conditions:

- (1) Approved Reseller's use of ASSA ABLOY Marks must be truthful, fair, and not misleading;
- (2) Approved Reseller's advertising must clearly indicate that it is advertising of the Approved Reseller, and is not advertising of ASSA ABLOY;
- (3) Approved Reseller may not use any ASSA ABLOY Marks as part of or in connection with a domain name;
- (4) Approved Reseller's advertising must not imply or suggest an association between the Approved Reseller and ASSA ABLOY other than that of buyer and seller;
- (5) Approved Reseller's use of ASSA ABLOY Marks must be a positive representation of ASSA ABLOY, the Group Companies, and their products;
- (6) Approved Reseller's trade name must be more predominant on Approved Reseller's advertising than the ASSA ABLOY Marks;
- (7) Approved Reseller's use of ASSA ABLOY Marks must include the trademark symbol ® or ™, as appropriate, along with the following trademark legend printed in legible text on the Web page or document containing ASSA ABLOY Marks: "[describe ASSA ABLOY Marks] are trademarks or registered trademarks of ASSA ABLOY, Inc. or one of its affiliates in the United States and other countries.";
- (8) Approved Reseller must not make modifications of any ASSA ABLOY Marks; and
- (9) Approved Reseller may use only ASSA ABLOY Marks associated with the Group Companies for which it is an Approved Reseller (e.g., an Approved Reseller that sells Group Company X products but not Group Company Y products may use Group Company X trademarks in connection with its sale of Group Company X products, but may not use Group Company Y trademarks).

ASSA ABLOY reserves the right to review Approved Reseller's usage of ASSA ABLOY Marks at any time and may:

- (a) require changes to the use of ASSA ABLOY Marks at any time in its sole discretion, which changes must be implemented within 30 days of written notice to Approved Reseller;
- (b) condition the use of ASSA ABLOY Marks on ASSA ABLOY's prior approval of such use, which approval may be withheld in its sole discretion:
- (c) revoke permission to use ASSA ABLOY Marks at any time for any or no reason upon 30 days prior written notice to Approved Reseller; and
- (d) revoke permission to use ASSA ABLOY Marks immediately upon notice to Approved Reseller in the event Approved Reseller is in violation of this Policy, or of any other agreement with ASSA ABLOY or any Group Company. Approved Reseller's right to use ASSA ABLOY Marks in no way conveys to Approved Reseller any proprietary or economic interest in any ASSA ABLOY Marks.

Use of ASSA ABLOY Marks in violation of this Policy may result in severe civil and criminal liabilities. ASSA ABLOY will vigorously enforce this Policy by seeking all appropriate legal remedies, including, but not limited to, pecuniary damages and injunctive relief.

If there are any questions on this policy, please contact Linda Dean at Idean@assaabloyusa.com or 203-498-5596



#### ASSA ABLOY Door Security Solutions Website and eBusiness -

Rixson's website at www.rixson.com is the place to go for all your *Rixson* product information needs. Easy-to-navigate menus and intuitive icons allow simple and fast access to the latest on new products, as well as the most up-to-date catalogs, templates and installation instructions.

Another great benefit of the *Rixson* website is the ability to become an eBusiness member. Access gives you additional information for *Rixson* account customers only.

Visit www.rixson.com to sign up for ASSA ABLOY Door Security Solutions eBusiness access.

ASSA ABLOY Door Security Solutions Security Consultants provides sales, marketing and support for RIXSON.

To sign up for eBusiness, follow the simple instructions listed below. Register today and start enjoying the many benefits!

#### eBusiness offers anytime access to:

- Order Status
- Order Check by P.O.
- Stock Status Check
- · Cross Reference Guide
- Newsletters
- Contact WebPrimary
- Extended Literature (Price Books, Order Forms)
- Fax Program Sign Up
- Fax Order Acknowledgement
- Fax Invoice

#### How to sign up for eBusiness access:

- Step 1: Visit our website at www.rixson.com
- Step 2: Double-click eBusiness icon (top middle)
- Step 3: Complete ASSA ABLOY Door Security Solutions eBusiness sign-up form





### ASSA ABLOY Door Security Solution's Fax Program

Would you like to receive your acknowledgements and invoices quickly and efficiently?

If so, ASSA ABLOY Door Security Solutions offers the Order Acknowledgement and Invoice Fax Program. Please see the simple steps below to get signed up today!

Requirement: Valid eBusiness User ID and Password. (If you do not have an eBusiness User ID and Password, please refer to eBusiness Sign-up Section included in this Price Book.)

Step 1: Log into eBusiness.



- Step 2: Double-click on "Sign Up for ASSA ABLOY Door Security Solutions Fax Program Now!"
- Step 3: Fill in appropriate information.
- Step 4: Click on "Sign up for Fax Program!"



## **Limited Warranty**



# For Terms & Conditions and Warranty information pertaining to product sales in Canada, please visit www.www.assaabloy.ca/terms.

Yale Security Inc® (the "Company") warrants that its products sold under the Rixson® trade name in the United States of America and Canada are free from defects in workmanship and materials under normal use and service.

This warranty does not cover defects or damage arising from improper installation, lack of or improper maintenance, improper storage, shipping and handling, ordinary wear and tear, misuse, abuse, accident, unauthorized service, use with unauthorized non-Rixson products or parts, or the effects of erosion, or corrosion on the finish. This warranty is void if any modification is made to the product regardless of whether the modification causes or contributes to the alleged defect. All modifications are made at the risk of the party making the modification.

The only liability of the Company in tort or contract whether under this warranty or otherwise shall be limited to the repair or replacement of any product or component part which shall prove defective as covered by this warranty.

The warranty period after delivery to the original purchaser in all cases is as follows:

#### Rixson® door controls:

Series 27/28, 30/40 Heavy Duty Floor Closers	10 years
Series 91 Overhead Concealed Closers	5 years
Electrified Closer/Holders and Electromagnetic Holder/Releases	
All other Rixson ® products	2 years

The Company will not pay for the cost of repair performed other than in accordance with this warranty. Written notice of a product or component part believed to be defective as covered by this warranty should be sent to Yale Security Inc., 1902 Airport Road, Monroe, North Carolina 28110, and should include your name and address, an identification of the product or component part and a brief description of the defect. Upon receipt of such notice, the Company will inform you where to ship such product or component part, shipping charges prepaid, for examination and, in the event such examination reveals a defect covered by this warranty, the product will be repaired or replaced.

THIS WARRANTY IS IN LIEU OF ALL OTHER EXPRESS WARRANTIES. TO THE EXTENT PERMITTED BY LAW, ALL IMPLIED WARRANTIES ARE LIMITED TO THE DURATION OF THIS WARRANTY. YALE SECURITY INC. SHALL NOT BE LIABLE FOR ANY INCIDENTAL OR CONSEQUENTIAL DAMAGES.

SOME STATES DO NOT ALLOW LIMITATIONS ON HOW LONG AN IMPLIED WARRANTY LASTS OR THE EXCLUSION OR LIMITATION OF INCIDENTAL OR CONSEQUENTIAL DAMAGES, SO THE ABOVE LIMITATIONS OR EXCLUSIONS MAY NOT APPLY TO YOU.

THIS WARRANTY GIVES YOU SPECIFIC LEGAL RIGHTS, AND YOU MAY ALSO HAVE OTHER RIGHTS WHICH VARY FROM STATE TO STATE.



## **Terms and Conditions**

# For Terms & Conditions and Warranty information pertaining to product sales in Canada, please visit www.www.assaabloy.ca/terms.

#### **ACCEPTANCE**

RIXSON reserves the right to decline an order, in whole or in part, when the type or quantity of goods or creditworthiness of the Purchaser is not satisfactory to us in our sole and absolute discretion.

Purchase Orders, Quote Requests, Acknowledgements or the like issued by the Purchaser that have contrary standard terms and conditions are not binding on RIXSON, unless such terms and conditions are approved in a separate written agreement by RIXSON authorized representatives. In the event of an acceptance of Purchaser's Purchase Order by RIXSON, the Purchaser agrees that such acceptance is solely conditioned on Purchaser's acceptance of the terms and conditions set forth in this instrument, regardless of the terms and conditions specified in Purchaser's Purchase Order. The terms and conditions in Purchaser's Purchase Order which conflict with the terms and conditions of this instrument shall be disregarded and are hereby rejected, and this instrument shall constitute the entire agreement between RIXSON and the Purchaser.

In the event that RIXSON does not enforce or require strict performance of any term or condition hereof, or of any other document, instrument or other agreement relating to goods sold, such lack of enforcement or requirement of strict performance will not waive, affect or diminish any right of RIXSON to enforce or require strict performance of such term or condition in the future.

#### PRICES

All prices are subject to change without notice and are not guaranteed. All shipments will be made at prices in effect at the time of shipment. Possession of this price list does not constitute an agreement to sell. We reserve the right to correct clerical, stenographic and other obvious errors at any time.

#### **TERMS**

Invoices dated the 1st through the 15th will be due for 2% discount on the \*10th of the following month. Invoices dated the 16th through the 31st will be due for 2% discount on the \*25th of the following month. \*Net immediately thereafter. (RIXSON retains the right to sell or to decline to sell to any Customer for any reason whatsoever that in its judgment is deemed sufficient.)

It is understood that RIXSON may impose and charge a finance charge which is the lesser of one and one-half percent (1-1/2%) per month or the highest rate allowed by law on any amount which becomes past due and delinquent. Additionally the Customer shall be responsible for all collection costs, court costs and reasonable attorney's fees (where allowed by law) in connection with the recovery of any delinquent amount.

#### **FREIGHT**

All orders are shipped FOB factory/warehouse, except as expressly provided below. When delivered to the Transportation Company, the Purchaser assumes the risk of loss or damage in transit.

Customer orders with net product value in excess of \$3,000.00 will be shipped prepaid by RIXSON's carrier of choice to a single destination point in the United States. Orders for Norton and RIXSON goods can be combined on one purchase order to meet the \$3,000.00 minimum value for prepaid shipping.

Customer orders with net product value less than \$3,000.00 will be shipped prepaid by RIXSON's carrier of choice and freight and handling charges will be added to the customer's invoice.

A minimum freight and handling charge of \$25.00 will be charged on orders with net product value of \$600.00 or less.

For orders with net product value greater than \$600.00 and less than \$3,000.00, freight charges will be calculated as a percentage of the net invoice value and will be added to Customer's invoice. The percentage is based on the National U.S. Average On Highway Diesel Fuel Prices as reported by the US Department of Energy in effect at the beginning of each quarter. On the first Monday of each quarter, the new rate will be published on the RIXSON and Door Security Solutions extranet and will go into effect on the 2nd Monday of the quarter. Please refer to the

RIXSON distributor extranet for the rate chart and information on the current freight charge percentage. The percentage in effect at the time of shipment of the order will be charged.

If a customer provides their own freight account # for the freight charges, RIXSON will apply a handling fee of \$25.00 to the invoice.

Expedited shipping options – If the customer requests an expedited method of shipment such as "Next Day Air" the charges will be prepaid by RIXSON and the full rate for the service, as published by the carrier, will be added to the customer's invoice.

Packing – RIXSON will pack, mark and ship the products according to its standard procedures for shipment, unless the parties agree, in writing, that RIXSON will comply with any special instructions provided by the customer. Special instructions must be submitted, in writing, at time of order placement. Compliance with special instructions may result in an increased price.

#### MINIMUM ORDER

Minimum order value for complete product is \$250.00 net product value. The minimum order value for parts orders is \$100.00 net product value. In the event that the net product value does not meet the required net minimum, RIXSON may, at its sole discretion (a) apply a minimum order charge, (b) reject the order or (c) waive the minimum requirement provided that the waiver of the requirement for one order shall not constitute a waiver of the requirement for any future orders.

#### QUOTATIONS

If RIXSON elects to offer a quote, such quote will be valid until the expiration date on that quote. Complete shipment of the order must be accepted by Purchaser within standard lead times.

The quote number must be referenced on the order. Any invoiced order that has the incorrect discount applied to it and did not have the quote number written on the order will have a service fee of \$100.00 net DEDUCTED from any sales credit issued for the difference in discount.

The quote is null and void if the Purchase Order does not include ALL product lines listed on the quote or if the quantities for any item covered by the quote deviate by 10% or more. With the issuance and acceptance of a quote for the purchase of products, the Purchaser agrees that products so purchased will not be resold or transferred to any Distributor not authorized by RIXSON to sell its products. This would be inclusive of branches of the quoted Distributor. Failure to abide by this restriction may result in the Distributor's ineligibility for Quotations, or other actions in RIXSON's discretion.

RIXSON and its sales representatives reserve the right, in their sole discretion and for any reason, to refuse a Distributor's request to quote a price other than RIXSON's standard list price and regardless of whether RIXSON or its sales representatives have previously quoted discounted prices to the Distributor on some or all of its orders.

#### NON-CATALOGED PRODUCTS

Products not cataloged or listed in this price book will be considered as special products, and will not be manufactured without prior written approval from RIXSON. Non-catalogued products are not subject to buy programs. Contact factory for pricing. Special products require special handling, and therefore standard lead times may not apply. Special drawings to correct customer error for product already received, may carry a \$400.00 service charge. This fee must be paid prior to release of drawings.

#### **CHANGES/CANCELLATION OF ORDERS**

Changes or cancellations to an order will result in a charge of costs for material and labor expenses that have been incurred prior to notification from Customer. If products have already been made and or are located in the shipping room, the 45% change/cancellation fee will apply. Handling charges are billed on Customer's original order. All Non-Cataloged Goods and RIXSON Quick Ship Orders may not be changed or cancelled. All change requests for goods, other than for the reasons stated above, must be submitted in writing to Customer Service within two (2) business days of receipt of acknowledgment of the order.

USA & Canada Prices Effective May 1, 2021



Norton and Rixson are brands associated with ASSA ABLOY Accessories and Door Controls Group, Inc., an ASSA ABLOY Group company,

## **Terms and Conditions**

# For Terms & Conditions and Warranty information pertaining to product sales in Canada, please visit www.www.assaabloy.ca/terms.

#### ADD-ON ORDERS TO QUOTE

Any new order requesting special pricing to match an existing quote number, which has already been ordered, will be accepted up to sixty (60) days after the acknowledgement of the original order. All add-on orders must reference the original factory order number and the corresponding quote number to receive the quoted pricing discount. Add-on orders for stock will not be accepted.

#### **PACKAGING**

Many items are defined as to Case Lot Packaging or Minimum Order. The Case Lot policy does not apply to hardware to be used on a specific hardware project.

#### DFI IVFRY

Orders will be acknowledged and given a scheduled delivery date based on estimated manufacturing lead times. Complete information is required to process all orders. Orders with insufficient information for processing (i.e. door sizes, handing, etc.) may be subject to extended lead times which are relative to the time required in obtaining the necessary information for order processing. Manufacturing lead time will begin once all information is received to process an order. RIXSON will use reasonable efforts to deliver products as estimated, but makes no guarantees as to delivery dates. RIXSON will not be liable for back charges incurred based on availability of product or as a result of delays in delivery caused by insufficient information required to process an order. RIXSON will not be held responsible for delays in delivery caused by strikes, fires, floods or any other causes beyond our control, including the delivery of material to us. Under no circumstances shall RIXSON be liable or accountable for consequential damages due to failure of delivery.

#### CLAIMS

In the event of Company or Customer error, claims for shortages, pricing errors and/or incorrectly filled orders must be submitted in writing to Customer Service within thirty (30) days from receipt of material.

Any claims for shortages or damage by the Carrier must be made by the Customer directly to the Carrier.

#### INVOICE DEDUCTION

A RIXSON Sales Representative or Customer Service Representative must be notified of any disputed invoices within sixty (60) days from the date of invoice. Deductions should only be taken for the disputed amount and the balance of the invoice is due and payable within standard payment terms.

#### **RETURNED GOODS**

It is the policy of RIXSON to not accept returns of any materials that are correctly furnished as per the Distributor's Purchase Order. Return of product due to customer order error or accommodation must be prearranged with RIXSON and approved in writing by Sales Management. No Returns accepted for the following: Specials, Anything Used, Discountinued, Modified, or Damaged Product, Electrical Products, Incomplete Products (e.g. arms, covers brackets, etc) or 10B Finished products. All products returned as "Goodwill" must meet the following criteria to be considered a return:

- Be in original, unmarked and undamaged cartons.
- Be valued in excess of \$250.00 net.
- Shipped and invoiced within the previous 120 days.
- Can't be custom, non-cataloged, Rixson Quick Ship product or 10B Finished products

A MINIMUM reprocessing fee of 45% will be charged. Upon receipt and verification by RIXSON that the returned merchandise meets the foregoing conditions, a credit will be issued for the original invoice amount less the MINIMUM 45% reprocessing fee. Defective goods and "Goodwill" products that meet the foregoing criteria may be returned by fulfilling the following conditions:

- Send an RGA request in writing to the RIXSON Sales Representative serving the Purchaser's area.
- Ensure the RGA labels that are sent to Purchaser by RIXSON are visible on return goods shipment.

- Ensure that the RGA number appears on the return shipment label and is legible.
- Return the authorized merchandise within sixty (60) days from the date of RGA issuance date.
- Return shipments must be freight prepaid to the location specified on the RGA. RIXSON is not liable for damages to product during shipping.

No credit may be taken or issued prior to RGA approval and receipt of product.

All defective goods within the terms of our limited warranty may be returned for credit or replacement.

#### TAXES

Prices do not include any present or future Federal, State, or Local property, license, privilege, sales, use, excise, gross receipts or other like taxes or assessments, which may result from transactions or any services performed in connection herewith.

#### **GOVERNING LAW**

The rights and obligations of the parties shall be governed by the laws of the State of North Carolina, excluding any conflicts of law provisions. The United Nations Convention on Contracts for the International Sale of Goods shall not apply to this Agreement.

#### LIMITED WARRANTY

The Terms and Conditions outlined above are subject to RIXSON's Limited Warranty, which is included in this Price List and incorporated herein by reference.

#### PRODUCT MODIFICATIONS

RIXSON products are not designed or intended for aftermarket modification. The warranty on RIXSON products becomes void if the product is modified in any way, regardless of whether the modification causes or contributes to any alleged defect. Warranty voiding modifications include, but are not limited to, third-party electrification of non-electric products and/or the installation of non-approved or non-RIXSON components.

If a RIXSON product is modified it no longer meets industry certification and quality control standards applicable to the original product and is no longer a genuine RIXSON product. A modified product may not be sold as a RIXSON product and no RIXSON trademarks or certification marks based on the original RIXSON product, such as U.L. or ANSI/BHMA marks, may appear anywhere on the modified product or on any packaging, literature, or instructions sold with the modified product.

All original RIXSON packaging and literature that carries RIXSON trademarks must be destroyed if the original RIXSON product is modified. Portions of the product that carry a RIXSON trademark or certification mark must be discarded and/or replaced by the party making the modification. U.L. and other certification testing and marking are also the responsibility of the party making modification. The use of RIXSON trademarks on modified products constitutes trademark infringement.

#### **TECHNICAL INFORMATION AND ADVICE**

(a) All designs, data, and specifications provided by Company are proprietary and will not be disclosed or reused by Customer without the prior written consent of Company; (b) Company assumes no obligation or liability for any advice given by Company, the results obtained, or damages incurred, and all such advice is given and accepted at Customer's risk.

ASSA ABLOY

## Finish Symbol Designations -----

BHMA**	US	DESCRIPTION	
600   674	Р	PRIME COAT	
^605*/^632	3	BRIGHT BRASS	
^606 / ^633	4	SATIN BRASS	
^611 / ^637	9	BRIGHT BRONZE	
^612 / ^639	10	SATIN BRONZE	
^613 / ^640	10B	DARK BRONZE	
613E / 640E	10BE	DARK OXIDIZED SATIN BRONZE - EQUIVALENT	
^618	14	BRIGHT NICKEL	
^619	15	SATIN NICKEL	
622   693	19	FLAT BLACK	
^625 / ^651	26	BRIGHT CHROME	
^626 / ^652	26D	SATIN CHROME	
629*	32	BRIGHT STAINLESS	
630*	32D	SATIN STAINLESS	
689		ALUMINUM	
690		DARK BRONZE	
691		LIGHT BRONZE	
693		BLACK	
696		BRASS	
BSP		BLACK SUEDE	
WSP		WHITE SUEDE	

#### Blackened or hammered finishes are not available.

For any other finishes not listed, contact pricing department, 800-457-5670.

- Patch fittings are available in these finishes only.
- \*\* BHMA numbers are assigned by base metals on which finish is being applied. For more information see ANSI A156.18. Appearance should closely match old US numbers.
- ^ Plated finishes

For finish availability see product "how to order" pages.

#### **SPECIAL FINISHES:**

* Contact factory for availability * A set-up fee will be added to EACH purchase order that lists non-standard sprayed or powder coat finishes.	ADD \$874.00
Discount 50% only. Fee will appear as a separate line item on invoice: SETUPDCG.	

USA & Canada Prices Effective May 1, 2021

# Heavy Duty Offset Hung Floor Closers

Note that all fire rated openings must have a minimum of one intermediate pivot. See page 120 Options on page 93

## Heavy Weight/Duty 3/4" Offset ------

Model	Complete Closer Specify Model, Hand and Degree	LAP Specify Model, Hand and Degree	Top Pivot Pkg	Bottom Arm Pkg	Floor Plate Pkg	Cement Case Pkg
	271	2711140	100	252050R*	274050R*	252000 DVC
	27N	27N LAP	180	252050L*	274050L*	253000-PKG
	\$1,925.00	\$1,310.00	\$251.00	\$133.00	\$120.00	\$111.00
	275	27S LAP	180	252050R*	274750R*	253000-PKG
	213	213 LAP	180	252050L*	274750L*	253000-PKG
	\$2,056.00	\$1,441.00	\$251.00	\$133.00	\$120.00	\$111.00
	F27N <b>(l)</b>	27N LAP	F180	252050R*	274050R*	253000-PKG
#	FZ/IN VID	27N LAP	F18U	252050L*	274050L*	253000-PKG
	\$2,263.00	\$1,310.00	\$589.00	\$133.00	\$120.00	\$111.00
	27-180N	27-180N LAP	180	252050R*	274050R*	2E3000 DVC
	21-16UN		160	252050L*	274050L*	253000-PKG
	\$2,077.00	\$1,462.00	\$251.00	\$133.00	\$120.00	\$111.00
	27.1004	27-180A 27-180A LAP	180	252050R*	274050R*	253000-PKG
	27-180A			252050L*	274050L*	
	\$2,208.00	\$1,593.00	\$251.00	\$133.00	\$120.00	\$111.00
	F27-180N <b>(h</b> )	27.400\\\.AB	F4.00	252050R*	274050R*	252000 DVC
		27-180N LAP	F180	252050L*	274050L*	253000-PKG
	\$2,415.00	\$1,462.00	\$589.00	\$133.00	\$120.00	\$111.00
	127N	28N LAP	100	652050R*	274050R*	253000-PKG
	127N	28N LAP	180	652050L*	274050L*	253000-PKG
	\$2,012.00	\$1,300.00	\$251.00	\$230.00	\$120.00	\$111.00
	1275	28S LAP	180	652050R*	274750R*	253000-PKG
	1273	263 LAP	180	652050L*	274750L*	253000-PKG
	\$2,143.00	\$1,431.00	\$251.00	\$230.00	\$120.00	\$111.00
i * *	F127N <b>(</b>	28N LAP	F180	652050R*	274050R*	253000-PKG
	FIZIN YU	ZOIN LAP	ΓΙδΌ	652050L*	274050L*	233000-PKG
	\$2,350.00	\$1,300.00	\$589.00	\$230.00	\$120.00	\$111.00

\*Finish required, see page 94 N = Non-Hold open A = Automatic Hold Open LAP = Less All Parts

S = Selective Hold Open

## **Heavy Duty Offset Hung Floor Closers**

Note that all fire rated openings must have a minimum of one intermediate pivot. See page 120 Options on page 93

Heavy Weight/Duty 3/4" Offset -----

Model	Complete Closer Specify Model, Hand and Degree	LAP Specify Model, Hand and Degree	Top Pivot Pkg	Bottom Arm Pkg	Floor Plate Pkg	Cement Case Pkg		
	427N	28N LAP	LAP 180 x 102	652050R*	274050R*	253000-PKG		
		ZON LAP		652050L*	274050L*			
	\$2,147.00	\$1,300.00	\$386.00	\$230.00	\$120.00	\$111.00		
		4275	427S 28S LAP	206140	100 v 100	652050R*	274750R*	2E3000 DKC
		263 LAP	180 x 102	652050L*	274750L*	253000-PKG		
	\$2,278.00	\$1,431.00	\$386.00	\$230.00	\$120.00	\$111.00		

Heavy Weight/Duty 1-1/2" Offset

ricary rreign	icipacy i ijz	O1126f=====					
Model	Complete Closer Specify Model, Hand and Degree	LAP Specify Model, Hand and Degree	Top Pivot Pkg	Bottom Arm Pkg	Floor Plate Pkg	Cement Case Pkg	
	27N 1 1/20C	271140	180 x	252060R*	274050R*	252000 DVC	
	27N x 1-1/2OS	27N LAP	1-1/2OS	252060L*	274050L*	253000-PKG	
	\$2,200.00	\$1,310.00	\$454.00	\$205.00	\$120.00	\$111.00	
	275 x <b>(h</b> )	276 LAD	180 x	252060R*	274750R*	252000 DVC	
	1-1/2OS	27S LAP	1-1/2OS	252060L*	274750L*	253000-PKG	
	\$2,331.00	\$1,441.00	\$454.00	\$205.00	\$120.00	\$111.00	
Í	527N 1 1/205	271111	F180 x	252060R*	274050R*	252000 BVC	
	F27N x 1-1/2OS	27N LAP	1205   27N LAP	1-1/2OS	252060L*	274050L*	253000-PKG
	\$2,696.00	\$1,310.00	\$950.00	\$205.00	\$120.00	\$111.00	
	27 x180N x	27 100NII AD	180 x	252060R*	274050R*	252000 DVC	
	1-1/2OS	27 x 180N LAP	1-1/2OS	252060L	274050L*	253000-PKG	
	\$2,352.00	\$1,462.00	\$454.00	\$205.00	\$120.00	\$111.00	
	27-180A x 1-1/2OS	27 x 180A LAP	180 x 1-1/2OS	252060R* 252060L*	274050R* 274050L*	253000-pkg	
	\$2,483.00	\$1,593.00	\$454.00	\$205.00	\$120.00	\$111.00	
	F27-180N x	27 10011145	F180 x	252060R*	274050R*		
	1-1/2OS	27-180N LAP	1-1/2OS	252060L*	274050L*	253000-PKG	
	\$2,848.00	\$1,462.00	\$950.00	\$205.00	\$120.00	\$111.00	

## **Independently Hung** (HANGING MEANS AFFECT PRICING AND MUST BE NOTED WHEN ORDERING)

Model	Complete Closer Specify Model, Hand and Hanging Means	LAP Specify Model and Hand	Top Pivot Pkg	Bottom Arm Pkg	Floor Plate Pkg	Cement Case Pkg
	**F327N <b>()</b>	327N LAP	N/A	3252010-*	3274010R*	253000-PKG
	**F327N <b>(I)</b>	327 N LAP	IN/A	3232010-	3274010L*	233000-PKG
A A	\$2,032.00	\$1,406.00	N/A	\$395.00	\$120.00	\$111.00

\*Finish required, see page 94 N = Non-Hold open A = Automatic Hold Open S= Selective Hold Open

Note: Buying program discount on Pivots applies when Pivots are ordered separately LAP = Less All Parts

<sup>\*\*</sup>Pricing for Offset 1-3/4 thick doors hung on standard 4-1/2 x 4-1/2 butts or 3/4 offset pivots. For all other hanging means or door thicknesses, consult factory. Prices will be affected and will not carry any buy program or quote discounting.

# **Heavy Duty Offset Hung Floor Closers**

Note that all fire rated openings must have a minimum of one intermediate pivot. See page 120 Options on page 93

Extra Heavy Weight/Duty/Lead Lined 1-3/4" Door

Model	Complete Closer Specify Model, Hand and Degree	LAP Specify Model, Hand and Degree	Top Pivot Pkg	Bottom Arm Pkg	Floor Plate Pkg	Cement Case Pkg
	L27N	L27N LAP	L180	252051R*	274050R*	253001
	LZTIN	LZ / IN L/ (I	LIOU	252051L*	274050L*	233001
	\$2,817.00	\$1,817.00	\$408.00	\$236.00	\$120.00	\$236.00
	1.270	1270140	1100	252051R*	274750R*	252001
	L27S	L27S LAP	L180	252051L*	274750L*	253001
	\$2,948.00	\$1,948.00	\$408.00	\$236.00	\$120.00	\$236.00
	FL27N 🕦	L27N LAP	FL180	252051R*	274050R*	253001
	FLZ/IN (9)	L27N LAP	FLIOU	252051L*	274050L*	
	\$3,271.00	\$1,817.00	\$862.00	\$236.00	\$120.00	\$236.00
	127 1001	127 1000 140	1100	252051R*	274050R*	252001
	L27-180N	L27-180N LAP	L180	252051L*	274050L*	253001
	\$3,013.00	\$2,013.00	\$408.00	\$236.00	\$120.00	\$236.00
	127 1004	127 1004 140	1100	252051R*	274050R*	253001
	L27-180A	L27-180A LAP	L180	252051L*	274050L*	
	\$3,144.00	\$2,144.00	\$408.00	\$236.00	\$120.00	\$236.00
ľ	FL 27 100N (A)	137 100N LAD	FI 100	252051R*	274050R*	252001
	FL27-180N 🚇 L27-180N LAP FL180	252051L*	274050L*	253001		
	\$3,467.00	\$2,013.00	\$862.00	\$236.00	\$120.00	\$236.00

## Extra Heavy Weight/Duty/Lead Lined ALL OTHER DOOR THICKNESSES

Model	Complete Closer Specify Model, Hand and Degree	LAP Specify Model, Hand and Degree	Top Pivot Pkg	Bottom Arm Pkg	Floor Plate Pkg	Cement Case Pkg
				2" 252052R*	274050R*	
	L27N x door thickness	L27N LAP	L180 x door thickness	2" 252052L* 2-1/4" 252053R* 2-1/4" 252053L* 2-1/2" 252054R* 2-1/2" 252054L* 3" 252055R* 3" 252055L*	274050L*	253001
	\$3,246.00	\$1,817.00	\$615.00	\$458.00	\$120.00	\$236.00
	L27S x door	L27S LAP	L180 x door	See above	See above 274750R*	253001
‡	thickness	L213 LAI	thickness	ness See above	274750L*	
	\$3,377.00	\$1,948.00	\$615.00	\$458.00	\$120.00	\$236.00
	L27-180N x door	L27-180N LAP	L180 x door	See above	274050R*	252001
	thickness	L27-180N LAP	thickness	See above	274050L*	253001
	\$3,442.00	\$2,013.00	\$615.00	\$458.00	\$120.00	\$236.00
	L27-180A x door	L27-180A x door L27-180A LAP L180 x do	L180 x door	See above	274050R*	253001
	thickness	L21-100A LAI	thickness	See above	274050L*	255001
	\$3,573.00	\$2,144.00	\$615.00	\$458.00	\$120.00	\$236.00

\*Finish required, see page 94

N = Non-Hold open A = Automatic Hold Open S = Selective Hold Open A = Automatic Hold Open Automat



# **Heavy Duty Offset Hung Floor Closers**

Note that all fire rated openings must have a minimum of one intermediate pivot. See page 120 Options on page 93

## Heavy Weight/Duty Quick Install

Model	Complete Closer Specify Model, Hand and Degree	LAP Specify Model, Hand and Degree	Top Pivot Pkg	Bottom Arm Pkg	Floor Plate Pkg	Cement Case Pkg	Intermediate Pivot *Cannot be ordered less intermediate pivot
	Q27N	Q27N LAP	180	222050R*	294050R*	253000-PKG	M19
	Q27N	Q27N LAP	160	222050L*	294050L*	233000-PKG	WITS
	\$2,572.00	\$1,459.00	\$251.00	\$271.00	\$120.00	\$111.00	\$360.00
	0275	0275 LAD	100	222050R*	294750R*	253000-PKG	M19
	Q213	Q27S		222050L*	294750L*	253000-PKG	10119
	\$2,703.00	\$1,590.00	\$251.00	\$271.00	\$120.00	\$111.00	\$360.00
	FQ27N <b>(h</b> )	027N LAD	F180	222050R*	294050R*	252000 DVC	FM19
		Q27N LAP		222050L*	294050L*	253000-PKG	
	\$3,317.00	\$1,459.00	\$589.00	\$271.00	\$120.00	\$111.00	\$767.00
	OT27N	027N I AD	100	222050R*	NI/A	253000-PKG	M19
	QT27N	Q27N LAP	180	222050L*	N/A	253000-PKG	
	\$2,452.00	\$1,459.00	\$251.00	\$271.00	-	\$111.00	\$360.00
	QT27S	Q27S LAP	180	222050R*	NIA	253000-PKG	M19
	QIZI3	Q213 LAP	160	222050L*	N/A	233000-PKG	WITS
	\$2,583.00	\$1,590.00	\$251.00	\$271.00	-	\$111.00	\$360.00
	FOT37N ( <b>1</b> )	0271140	F100	222050R*	NUA	252000 DVC	FM10
	FQT27N 🕦	Q27N LAP	F180	222050L*	N/A	253000-PKG	FM19
	\$3,197.00	\$1,459.00	\$589.00	\$271.00	_	\$111.00	\$767.00

## Heavy Weight/Duty HM Door and Frame Preps -

Model	Complete Closer Specify Model, Hand and Degree	LAP Specify Model, Hand and Degree	Hinge Pkg (3 per pkg)	Bottom Arm Pkg	Floor Plate Pkg	Cement Case Pkg
HM27N & FHM27N W	HM27N & <b>⋒</b>	27N LAP	254545*-PK	222050R*HM	274050R*	253000-PKG
	FHM27N	27 N LAP	234343 -FN	222050L*HM	274050L*	233000-PNG
	\$2,514.00	\$1,310.00	\$702.00	\$271.00	\$120.00	\$111.00
	111.4276	276 LAD	25.45.45* DV	222050R*HM	274750R*	252000 DVC
	HM27S	27S LAP 2	254545*-PK	222050L*HM	274750L*	253000-PKG
	\$2,645.00	\$1,441.00	\$702.00	\$271.00	\$120.00	\$111.00

\*Finish required, see page 94
N=Non Hold Open A=Automatic Hold Open S=Selective Hold Open
Note: Buying program discount on <u>Pivots</u> applies when Pivots are ordered separately LAP = Less All Parts

# **Heavy Duty Offset Hung Floor Closers**

Note that all fire rated openings must have a minimum of one intermediate pivot. See page 120 Options on page 93

## Standard Weight/Duty 180° Swing -----

Model	Complete Closer Specify Model and Hand	LAP Specify Model and Hand	Top Pivot Pkg	Bottom Arm Pkg	Floor Plate Pkg	Cement Case Pkg
	20N	20N LAP	180	252050R*	204050R*	202000
	2019	ZUIN ZUIN LAF	180	252050L*	204050L*	203000 \$111.00 203000
	\$2,021.00	\$1,406.00	\$251.00	\$133.00	\$120.00	\$111.00
	520M	20N LAP	F1.00	252050R*	204050R*	203000
	F20N <b>(1)</b>		F180	252050L*	204050L*	
	\$2,359.00	\$1,406.00	\$589.00	\$133.00	\$120.00	\$111.00

\*Finish required, see page 94
N=Non Hold Open A=Automatic Hold Open S=Selective Hold Open
Note: Buying program discount on <u>Pivots</u> applies when Pivots are ordered separately LAP = Less All Parts

# **Heavy Duty Center Hung Floor Closers**

Options on page 93

## Heavy Weight/Duty Single Acting -----

Model	Complete Closer Specify Model, Hand and Degree	LAP Specify Model, Hand and Degree	Top Pivot Pkg	Bottom Arm Pkg	Floor Plate Pkg	Cement Case Pkg
	28N x 554	28N LAP	340	282554	284020R*	253000-PKG
- AO	2011 / 334	2011 1711	340	202334	284020L*	233000-1 KG
t	\$1,864.00	\$1,300.00	\$163.00	\$163.00	\$127.00	\$111.00
	28S x 554	28S LAP	340	282554	284720R*	253000-PKG
		203 LAP	340	202334	284720L*	255000-1 RG
	\$1,995.00	\$1,431.00	\$163.00	\$163.00	\$127.00	\$111.00
	28N	28N LAP	340	282026-*	284020R* 253000-PK	
	2011	ZOIN LAP	340	202020-	284020L*	233000-PKG
1	\$1,864.00	\$1,300.00	\$163.00	\$163.00	\$127.00	\$111.00
	285	28S LAP	340	282026-*	284720R*	252000 BKC
	283	203 LAP	340	202020-1	284720L*	253000-PKG
	\$1,995.00	\$1,431.00	\$163.00	\$163.00	\$127.00	\$111.00

\*Finish required, see page 94 N= Non-Hold open A= Automatic Hold Open Note: Buying program discount on <u>Pivots</u> applies when Pivots are ordered separately LAP = Less All Parts

# **Heavy Duty Center Hung Floor Closers**

Options on page 93

## Extra Heavy Weight/Duty Single Acting ------

Model	Complete Closer Specify Model Hand and Degree	LAP Specify Model Hand and Degree	Top Pivot Pkg	Bottom Arm Pkg	Floor Plate Pkg	Cement Case Pkg
	H28N	H28N LAP	H340	262022	284020R*	253001
	П2бІЛ	HZÖN LAP	П340	202022	284020L*	253001
	\$3,152.00	\$1,512.00	\$536.00	\$741.00	\$127.00	\$236.00
	H28S H28S LAP H340 26202	HOOGIAD	112.40	262022	284720R*	252001
		262022	284720L*	253001		
	\$3,283.00	\$1,643.00	\$536.00	\$741.00	\$127.00	\$236.00
	U20N F07	LIDON LAD	112.40	262507	284020R*	252001
	H28N x 587	H28N LAP	H340	262587	284020L*	253001
	\$3,152.00	\$1,512.00	\$536.00	\$741.00	\$127.00	\$236.00
a. a	1120C F07	HOCLAD	112.40	262507	284720R*	252001
	H28S x 587	H28S LAP	H340	262587	284720L*	253001
	\$3,283.00	\$1,643.00	\$536.00	\$741.00	\$127.00	\$236.00

\*Finish required, see page 94 N = Non-Hold open A = Automatic Hold Open S = Selective Hold Open Note: Buying program discount on Pivots applies when Pivots are ordered separately LAP = Less All Parts

# **Heavy Duty Center Hung Floor Closers**

Options on page 93

<b>Patch</b>	<b>Fittings</b>	/Single	Acting
ı accıı	I ICCIII S		/ \CCIIIS

Model	Complete Closer Specify Model, Hand and Degree	LAP Specify Model, Hand and Degree	Top Pivot Pkg	Bottom Arm Pkg	Floor Plate Pkg	Cement Case Pkg
	328N	328N LAP	N/A	N/A	284020R*	253000-PKG
	32011	JZON LAF	<u>'</u>	284020L*	233000-FRG	
	\$1,538.00	\$1,300.00	_	_	\$127.00	\$111.00
	3285	328S LAP	NI/A	284720R*	253000-PKG	
		3283 LAP	N/A N/A	N/A	284720L*	233000-FKG
	\$1,669.00	\$1,431.00	-	_	\$127.00	\$111.00
	428N	428N LAP	7494*PK	7495*PK	284020R*	253000-PKG
	428N	428N LAP	7494 PK	7495 PK	284020L*	253000-PKG
	\$2,249.00	\$1,300.00	\$350.00	\$361.00	\$127.00	\$111.00
	4285	428S LAP	7494*PK	7495*PK	284720R*	253000-PKG
	4283	4203 LAP	1494 PK	1493 PK	284720L*	233000-PKG
	\$2,380.00	\$1,431.00	\$350.00	\$361.00	\$127.00	\$111.00

### Thru-wire/Power Transfer Single Acting ------

Model	Specify Model, Hand, Degree and Number of Wires	LAP Specify Model, Hand, Degree and Number of Wires	Top Pivot Pkg	Bottom Arm Pkg	Floor Plate Pkg	Cement Case Pkg
0	EH28N	EH28N LAP	H340	262022	284020R* 284020L*	253001
	\$3,443.00	\$1,803.00	\$536.00	\$741.00	\$127.00	\$236.00
	EH28S	EH28S LAP	H340	262022	284720R* 284720L*	253001
	\$3,574.00	\$1,934.00	\$536.00	\$741.00	\$127.00	\$236.00
ф. –	EH28N x 587	EH28N LAP	H340	262587	284020R*	253001
	LI 1281N X 387	LI IZON LAF	11340	202381	284020L*	233001
	\$3,443.00	\$1,803.00	\$536.00	\$741.00	\$127.00	\$236.00
	EH28S x 587	EH28S LAP	H340	262587	284720R* 284720L*	253001
	\$3,574.00	\$1,934.00	\$536.00	\$741.00	\$127.00	\$236.00

\*Finish required, see page 94
N=Non Hold Open A=Automatic Hold Open S=Selective Hold Open
Note: Buying program discount on <u>Pivots</u> applies when Pivots are ordered separately LAP = Less All Parts

# **Heavy Duty Center Hung Floor Closers**

Options on page 93

Heavy	Weight	/Duty	Double	Acting =
-------	--------	-------	--------	----------

Model	Complete Closer Specify Model and Degree (If Hold Open)	LAP Specify Model & Degree (If Hold Open)	Top Pivot Pkg	Bottom Arm Pkg	Floor Plate Pkg	Cement Case Pkg
	30N	30N LAP	340	302026	304020-*	303000
	\$2,274.00	\$1,651.00	\$163.00	\$163.00	\$169.00	\$128.00
	30A	30A LAP	340	302026	304020-*	303000
***	\$2,405.00	\$1,782.00	\$163.00	\$163.00	\$169.00	\$128.00
	40N	40N LAP	340	302026	404020-*	403000
	\$2,338.00	\$1,682.00	\$163.00	\$163.00	\$162.00	\$168.00
	40A	40A LAP	340	302026	404020-*	403000
	\$2,469.00	\$1,813.00	\$163.00	\$163.00	\$162.00	\$168.00

## Extra Heavy Weight/Duty Double Acting •

Model	Complete Closer Specify Model and Degree (If Hold Open)	LAP Specify Model & Degree (If Hold Open)	Top Pivot Pkg	Bottom Arm Pkg	Floor Plate Pkg	Cement Case Pkg
	H40N	H40N LAP	H340	262022	404020-*	403000
	\$4,380.00	\$2,773.00	\$536.00	\$741.00	\$162.00	\$168.00
	H40A	H40A LAP	H340	262022	404020-*	403000
	\$4,511.00	\$2,904.00	\$536.00	\$741.00	\$162.00	\$168.00
	H40N X 587	H40N LAP	H340	262587	404020-*	403000
	\$4,380.00	\$2,773.00	\$536.00	\$741.00	\$162.00	\$168.00
	H40A X 587	H40A LAP	H340	262587	404020-*	403000
	\$4,511.00	\$2,904.00	\$536.00	\$741.00	\$162.00	\$168.00

\*Finish required, see page 94

N=N on-Hold open A= Automatic Hold Open Note: Buying program discount on <u>Pivots</u> applies when Pivots are ordered separately LAP = Less All Parts

Experience a safer and more open world

# Heavy Duty Floor Closers Options

Quick Reference Options -----

Prefix	Description	Price
PH	Physically Handicapped 5 lbs. of opening force for ADA compliance for interior doors. If used on exterior or fire doors, the low opening force may not be enough to close the door. PH is also available in 8.5 lbs. of opening force. Suffix 8.5 lbs. when ordering. Rixson will not be responsible if exterior or fire doors will not completely close when PH products are supplied.	\$0.00
DA	Delayed Action holds door open at 70 degrees for up to 40 seconds. DA cannot be ordered with hold open closers. Not available in Models 30 and 40.	\$145.00
SC	Sealing a closer protects it from moisture. Cement case and closer body are gasketed and fastened together. Closer must be ordered with cement case and shipped at the same time.	\$162.00
w	Reinforcement bracket that protects door skin for center hung wood doors using arm 282026, 302026.	\$0.00

Suffix	Description	Price
Ext Spdl	To accommodate special floor conditions, the spindle can be ordered in 1/2" increments up to and including 2" longer. Closer must be ordered with longer spindle, it cannot be field adjusted.	\$149.00
Torx	Security screws. Only provided for screws visible.	\$281.00
CWF	Cold weather fluid for temperatures consistently below 0 degrees.	\$65.00
-20	20 minute UL listing for smoke doors. Do not prefix F.	\$28.00
8.5#	Prefix PH when ordering this light opening force. Rixson will not be responsible if door will not completely close when PH products are supplied.	\$0.00
SPLO	Special layout that may require special templating and/or products	Excluded from buying program Contact factory for pricing

# Heavy Duty Floor Closers Accessories How To Order

### Door Control Accessories

			Price
	1101	Cement Case for use with expansion joints, (handed)	\$541.00
	79501	Cement Case for use with shallow floors (non-handed)	\$323.00
	25204	Twin Cement Case 1-7/8" Mullion for back to back closers. Must be ordered with closers.	<b>#250.00</b>
	25304	Twin Cement Case 2" Mullion for back to back closers. Must be ordered with closers.	\$259.00
	846*	Cover Pan for 27 closer, specify depth, hand 1-3/4 doors only	
	3910*	Cover Pan for L27 closer, specify depth, hand 1-3/4 doors only	
	2237*	Cover Pan for 28 closer x 554 flat arm, specify depth, hand.	\$800.00
	841*	Cover Pan for 28 closer, centering arm, specify depth, hand.	
	841B*	Cover Pan for H28 and H28 x 587 arm closers, specify depth, hand	
VO B	60131	Lock edge applied stop for center hung doors. Specify finish.	
	1859001	Quickspotter Installation 25, 27, 28, 30, 40	¢11C 00
	1859501	Quickspotter Installation for Q27	\$116.00

<sup>\*</sup> Specify stainless steel or brass

#### How To Order

F	27	90 Degree	N	х	1/2" Ext Spindle	x RH	x 626
Prefix	Model	of Swing	Hold Open		Suffix	Hand	Finish
DA Delaye Action PH Lighte Spring (ADA) F Fire Rated Doors W Wood Door (cente hung)	127 427 327 L27 Q27 QT27 HM27 20 28	85 90 95 105 100 – (30 and 40 Series) 180 – (20 and 27-180 only)	N = Non-Hold Open A = Automatic Hold Open S = Selective Hold Open	1-1/2OS 2" 2-1/4" 2-1/2" 3" 554 587 Ext Spdl -20 8.5# LAP LFP LCC LTP CWF	1-1/2" Offset  Door Thickness L Series Product Only  Concealed Arm (28) H Arm (H28, H40) Extended Spindle 20 Minute label Optional PH Spring Less All Parts Less Floor Plate Less Cement Case Less Top Pivot Cold Weather Fluid - Depth for Cover Pan - # of Wires for Electrified Product Security Screws (Offset Only) Special Layout	Blank (30 & 40) RH Right Hand LH Left Hand	605 Bright Brass 606 Satin Brass 611 Bright Bronze 612 Satin Bronze 613 Dark Bronze 613E Dark Oxidized Satin Bronze - Equivalent 618 Bright Nickel 619 Satin Nickel 622 Flat Black 625 Bright Chrome 626 Satin Chrome BSP Black Suede WSP White Suede

# **Shallow Depth Offset Hung Floor Closers**

Note: All fire rated openings must have a minimum of one intermediate pivot. See page 120 Options on page 101

## Standard Weight/Duty 3/4" Offset ------

Model	Complete Closer Specify Model, Hand & Degree (If Hold Open)	LAP Specify Model, Hand & Degree (If Hold Open)	Top Pivot Pkg	Bottom Arm Pkg	Floor Plate Pkg	Cement Case Pkg
	5103NBC 5104NBC	5103NBC LAP 5104NBC LAP	180	252050R*	4000500R*XXE	4000301
	5105NBC	5105NBC LAP	100	252050L*	4000500L*XXE	1000301
	\$1,917.00	\$1,279.00	\$251.00	\$133.00	\$127.00	\$127.00
	5103ABC 5104ABC	5103ABC LAP 5104ABC LAP	180	252050R*	4000500R*XXE	4000301
	5105ABC	5105ABC LAP	100	252050L*	4000500L*XXE	1000301
	\$1,974.00	\$1,336.00	\$251.00	\$133.00	\$127.00	\$127.00
	F5103NBC F5104NBC	5103NBC LAP 5104NBC LAP	F180	252050R*	4000500R*XXE	4000301
	F5104NBC <b>(</b> F5105NBC <b>(</b> C)	5105NBC LAP	1.00	252050L*	4000500L*XXE	
	\$2,255.00	\$1,279.00	\$589.00	\$133.00	\$127.00	\$127.00

\*Finish required, see page 102 NBC = Non-Hold open with backcheck ABC = Automatic Hold Open with backcheck Note: Buying program discount on <u>Pivots</u> applies when Pivots are ordered separately

<sup>\*\*</sup>Pricing for Offset 1-3/4 thick doors hung on standard 4-1/2 x 4-1/2 butts or 3/4 offset pivots. For all other hanging means or door thicknesses, consult factory. Prices will be affected and will not carry any buy program or quote discounting.

# **Shallow Depth Offset Hung Floor Closers**

Note: All fire rated openings must have a minimum of one intermediate pivot. See page 120 Options on page 101

## Standard Weight/Duty 1-1/2" Offset -----

Model	Complete Closer Specify Model, Hand & Degree (If Hold Open)	LAP Specify Model, Hand & Degree (If Hold Open)	Top Pivot Pkg	Bottom Arm Pkg	Floor Plate Pkg	Cement Case Pkg
	5103NBC x 1-1/2OS 5104NBC x 1-1/2OS	5103NBC LAP 5104NBC LAP	180 x 1-1/2OS	252060R*	4000500R*XXE	4000301
	5105NBC x 1-1/20S	5105NBC LAP	180 X 1-1/203	252060L*	4000500L*XXE	4000301
	\$2,192.00	\$1,279.00	\$454.00	\$205.00	\$127.00	\$127.00
<b>+</b>	5103ABC x 1-1/2OS	5103ABC LAP 5104ABC LAP	1001 1/200	252060R*	4000500R*XXE	4000301
	5104ABC x 1-1/2OS 5105ABC x 1-1/2OS	5105ABC LAP	180 x 1-1/2OS	252060L*	4000500L*XXE	
	\$2,249.00	\$1,336.00	\$454.00	\$205.00	\$127.00	\$127.00
	F5103NBC x 1-1/2OS	5103NBC LAP	F100 v 1 1/200	252060R*	4000500R*XXE	4000201
	F5104NBC x 1-1/2OS F5105NBC x 1-1/2OS	5104NBC LAP 5105NBC LAP	F180 x 1-1/2OS	252060L*	4000500L*XXE	4000301
	\$2,688.00	\$1,279.00	\$950.00	\$205.00	\$127.00	\$127.00

## Independently Hung (Hanging Means Affect Pricing and Must be noted when ordering)

Model	Complete Closer Specify Model, Hand and Hanging Means	LAP Specify Model & Hand	Top Pivot Pkg	Bottom Arm Pkg	Floor Plate Pkg	Cement Case Pkg
Parallel to Frame	**F5303NBC **F5304NBC **F5305NBC <b>(</b>	5303NBC LAP 5304NBC LAP 5305NBC LAP	N/A	3252010-*	4000600-*XXE	4000301
	\$1,928.00	\$1,279.00	_	\$395.00	\$127.00	\$127.00
Perpendicular to Frame	**F5313NBC <b>(</b> ) **F5314NBC **F5315NBC	5313NBC LAP 5314NBC LAP 5315NBC LAP	FM19	3252010-*	4000600-*XXE	4000301
	\$2,761.00	\$1,345.00	\$767.00	\$395.00	\$127.00	\$127.00

<sup>\*</sup>Finish required, see page 102

NBC = Non-Hold open with backcheck ABC = Automatic Hold Open with backcheck Note: Buying program discount on <u>Pivots</u> applies when Pivots are ordered separately LAP= Less All Parts

<sup>\*\*</sup>Pricing for Offset 1-3/4 thick doors hung on standard 4-1/2 x 4-1/2 butts or 3/4 offset pivots. For all other hanging means or door thicknesses, consult factory. Prices will be affected and will not carry any buy program or quote discounting.



USA & Canada Prices Effective May 1, 2021

# **Shallow Depth Offset Hung Floor Closers**

Note: All fire rated openings must have a minimum of one intermediate pivot. See page 120 Options on page 101

## Standard Weight/Duty Quick Install

Model	Complete Closer Specify Model, Hand & Degree (If Hold Open)	LAP Specify Model, Hand & Degree (If Hold Open)	Top Pivot Pkg	Bottom Arm Pkg	Floor Plate Pkg	Cement Case Pkg	Intermediate Pivot
	Q5103NBC Q5104NBC	Q5103NBC LAP Q5104NBC LAP	180	222050R*	4000501R*XXE	4000301	M19
	Q5104NBC Q5105NBC	Q5105NBC LAP	100	222050L*	4000501L*XXE	4000301	IVITS
	\$2,500.00	\$1,364.00	\$251.00	\$271.00	\$127.00	\$127.00	\$360.00
	Q5103ABC O5104ABC	Q5103ABC LAP O5104ABC LAP	180	222050R*	4000501R*XXE	4000301	M19
г.	Q5104ABC Q5105ABC	Q5105ABC LAP	180	222050L*	4000501LXXE*	4000301	
	\$2,557.00	\$1,421.00	\$251.00	\$271.00	\$127.00	\$127.00	\$360.00
	FQ5103NBC	Q5103NBC LAP Q5104NBC LAP F1	F180	222050R*	4000501R*XXE	4000301	FM10
	FQ5104NBC FQ5105NBC	Q5105NBC LAP	F180	222050L*	4000501L*XXE	4000301	FM19
	\$3,245.00	\$1,364.00	\$589.00	\$271.00	\$127.00	\$127.00	\$767.00
	QT5103NBC	Q5103NBC LAP	100	222050R*	NI/A	4000301	M10
	QT5104NBC QT5105NBC	Q5104NBC LAP Q5105NBC LAP	180	222050L*	N/A	4000301	M19
	\$2,373.00	\$1,364.00	\$251.00	\$271.00	_	\$127.00	\$360.00
	QT5103ABC	Q5103ABC LAP	100	222050R*	NI/A	4000201	M10
	QT5104ABC QT5105ABC	Q5104ABC LAP Q5105ABC LAP	180	222050L*	N/A	4000301	M19
	\$2,430.00	\$1,421.00	\$251.00	\$271.00	-	\$127.00	\$360.00
	FQT5103NBC	Q5103NBC LAP	F100	222050R*	NI/A	4000201	FM10
	FQT5104NBC FQT5105NBC	Q5104NBC LAP Q5105NBC LAP	F180	222050L*	N/A	4000301	FM19
	\$3,118.00	\$1,364.00	\$589.00	\$271.00	-	\$127.00	\$767.00

\*Finish required, see page 102 NBC = Non-Hold open with backcheck ABC = Automatic Hold Open with backcheck Note: Buying program discount on <u>Pivots</u> applies when Pivots are ordered separately LAP= Less All Parts

# **Shallow Depth Offset Hung Floor Closers**

Note: All fire rated openings must have a minimum of 3 hinges. Options on page 101

## Standard Weight/Duty HM Door and Frame Preps -

Model	Complete Closer Specify Model, Hand & Degree (If Hold Open)  LAP Specify Model, Hand & Degree (If Hold Open)		Hinge Pkg (3 per pkg)	Bottom Arm Pkg	Floor Plate Pkg	Cement Case Pkg
	HM5103NBC HM5104NBC	5103NBC LAP 5104NBC LAP	254545*PK	222050R*HM	4000501R*XXE	4000301
0	HM5105NBC	5105NBC LAP	234343 PK	222050L*HM	4000501L*XXE	4000301
	\$2,506.00	\$1,279.00	\$702.00	\$271.00	\$127.00	\$127.00
	HM5103ABC HM5104ABC	5103ABC LAP 5104ABC LAP	254545*PK	222050R*HM	4000501R*XXE	4000301
0	HM5105ABC	5105ABC LAP	234343 PK	222050L*HM	4000501L*XXE	4000301
	\$2,563.00	\$1,336.00	\$702.00	\$271.00	\$127.00	\$127.00
	FHM5103NBC	5103NBC LAP	25 45 45*DV	222050R*HM	4000501R*XXE	4000201
	FHM5104NBC FHM5105NBC	5104NBC LAP 5105NBC LAP	254545*PK	222050L*HM	4000501L*XXE	4000301
	\$2,506.00	\$1,279.00	\$702.00	\$271.00	\$127.00	\$127.00

\*Finish required, see page 102 NBC = Non-Hold open with backcheck ABC = Automatic Hold Open with backcheck Note: Buying program discount on pivots applies when pivots are ordered separately. LAP= Less All Parts

# **Shallow Depth Center Hung Floor Closers**

Options on page 101

## Standard Weight / Duty Single Acting -

Model	Complete Closer Specify Model, Hand & Degree (If Hold Open)	LAP Specify Model, Hand & Degree (If Hold Open)	Top Pivot Pkg	Bottom Arm Pkg	Floor Plate Pkg	Cement Case Pkg
	5013NBC x 554 5014NBC x 554 5015NBC x 554	5013NBC LAP 5014NBC LAP 5015NBC LAP	340	282554	4000600-*XXE	4000301
	\$1,859.00	\$1,279.00	\$163.00	\$163.00	\$127.00	\$127.00
	5013ABC x 554 5014ABC x 554 5015ABC x 554	5013ABC LAP 5014ABC LAP 5015ABC LAP	340	282554	4000600-*XXE	4000301
	\$1,916.00	\$1,336.00	\$163.00	\$163.00	\$127.00	\$127.00
_	5013NBC 5014NBC 5015NBC	5013NBC LAP 5014NBC LAP 5015NBC LAP	340	282026*	4000600-*XXE	4000301
	\$1,859.00	\$1,279.00	\$163.00	\$163.00	\$127.00	\$127.00
***************************************	5013ABC 5014ABC 5015ABC	5013ABC LAP 5014ABC LAP 5015ABC LAP	340	282026*	4000600-*XXE	4000301
	\$1,916.00	\$1,336.00	\$163.00	\$163.00	\$127.00	\$127.00

\*Finish required, see page 102 NBC = Non-Hold open with backcheck ABC = Automatic Hold Open with backcheck Note: Buying program discount on <u>Pivots</u> applies when Pivots are ordered separately LAP= Less All Parts

# **Shallow Depth Center Hung Floor Closers**

Options on page 101

## Standard Weight/Duty Double Acting -----

Model	Complete Closer Specify Model, Hand & Degree (If Hold Open)	LAP Specify Model, Hand & Degree (If Hold Open)	Top Pivot Pkg	Bottom Arm Pkg	Floor Plate Pkg	Cement Case Pkg
	5023NBC 5024NBC 5025NBC	5023NBC LAP 5024NBC LAP 5025NBC LAP	340	282026*	4000600-*XXE	4000301
	\$1,946.00	\$1,366.00	\$163.00	\$163.00	\$127.00	\$127.00
	5023ABC 5024ABC 5025ABC	5023ABC LAP 5024ABC LAP 5025ABC LAP	340	282026*	4000600-*XXE	4000301
	\$2,003.00	\$1,423.00	\$163.00	\$163.00	\$127.00	\$127.00

### Patch Fittings Single Acting

Model	Complete Closer Specify Model, Hand & Degree (If Hold Open)	LAP Specify Model, Hand & Degree (If Hold Open)	Top Patch	Bottom Patch	Floor Plate	Cement Case
	5043NBC 5044NBC 5045NBC	5043NBC LAP 5044NBC LAP 5045NBC LAP	7494*PK	7495*PK	4000600-*XXE	4000301
	\$2,244.00	\$1,279.00	\$350.00	\$361.00	\$127.00	\$127.00
	5043ABC 5044ABC 5045ABC	5043ABC LAP 5044ABC LAP 5045ABC LAP	7494*PK	7495*PK	4000600-*XXE	4000301
	\$2,301.00	\$1,336.00	\$350.00	\$361.00	\$127.00	\$127.00

NBC = Non-Hold open with backcheck ABC = Automatic Hold Open with backcheck Note: Buying program discount on pivots applies when pivots are ordered separately. LAP= Less All Parts

# Shallow Depth Floor Closers Options Accessories

## **Quick Reference Options** -----

Prefix	Description	Price
DA	Delayed Action holds door open at 70 degrees for up to 40 seconds. Closers with this feature will not have backcheck. DA cannot be ordered with hold open closers	\$170.00
W	For center hung wood doors using arm 282026.	\$0.00
Suffix	Description	Price
Ext Spdl	To accommodate special floor conditions, the spindle can be ordered with longer spindle 1/2" increments up to and including 2" longer.	\$85.00
Torx	Security screws. Only provided for screws visible.	\$281.00
-20	20 minute UL listing for smoke doors. Do not prefix F.	\$28.00
SPLO	Special layout that may require special templating and/or products	Excluded from buying program Consult factory for pricing
SC	Sealing a closer protects it from moisture. Cement case and closer body are gasketed and fastened together. Closer must be ordered with cement case and shipped at the same time	\$162.00

#### **Door Control Accessories**

	2637*	Cover Pan for 51 closer, specify depth.	
	2807D*	Cover Pan for 53 closer, specify depth.	64.472.00
	2807B*	Cover Pan for 50 closer x 554 flat arm, specify depth.	\$1,172.00
	2807A*	Cover Pan for 50 closer, centering arm, specify depth.	
Vo e	60131	Lock edge applied stop for center hung doors, specify finish	\$87.00
	1855051	50/51/53 Quickspotter. Quickspotter Installation Tool for 50/51/53	\$116.00

<sup>\*</sup>Specify stainless steel or brass

F Prefix	510 Model	3 Spring Size	NBC Function	x.	1-1/2" Offset Suffix	x RH Hand		x 626 Finish
DA Delayed Action  F Fire Rated Doors  W Wood Dr (center hung)	<ul> <li>510 Offset</li> <li>530 Independently Hung Parallel to Frame</li> <li>531 Independently Hung Perpendicular to Frame</li> <li>501 Center Hung Single Acting</li> <li>502 Center Hung Double Acting</li> <li>504 Center Hung with Patch Fittings</li> </ul>	2 3 4 5	NBC = Non-Hold Open ABC = Automatic Hold Open Specify Degree	1-1/2" -20 LAP LFP LCC LTP	Flat Arm Extended Spindles Offset 20 Minute Label Closer Body Only Less Floor Plate Less Cement Case Less Top Pivot - Cover Pan (x Depth) Special Layout #	Blank (5020) RH Right Hand LH Left Hand	605 606 611 612 613 613E 618 619 622 625 626 BSP WSP	Bright Brass Satin Brass Bright Bronze Satin Bronze Dark Bronze Dark Oxidized Satin Bronze - Equivalent Bright Nickel Satin Nickel Flat Black Bright Chrome Satin Chrome Black Suede White Suede

Options, see page 105

## **Duo Chek® Double Acting** -----

Model	Complete Closer Specify Model	LAP Specify Model	Top Pivot Pkg	Bottom Arm Pkg	Floor Plate Pkg	Cement Case Pkg
	10 15	10 LAP 15 LAP	101020*	102026-*	104020-*	103000*
<u> </u>	\$1,296.00	\$750.00	\$179.00	\$127.00	\$90.00	\$150.00
	12 16	12 LAP 16 LAP	101020*	102026-*	104020-	103000-*
	\$1,230.00	\$684.00	\$179.00	\$127.00	\$90.00	\$150.00

## Gate Closers ---

Model	Complete Closer Specify Model	LAP Specify Model	Top Pivot Pkg	Bottom Arm Pkg	Floor Plate Pkg	Cement Case Pkg
	354	V03540370 *	3541020-*	3542026-*	N/A	N/A
	355	X03540370-*	3551020-*	3542026*	N/A	N/A
	\$1,595.00	\$1,016.00	\$286.00	\$293.00	-	-
	356	X03540370-*	3541020-*	3562020-*	N/A	N/A
	357	703340370-	3551020-*	3562020*	N/A	N/A
	\$1,595.00	\$1,016.00	\$286.00	\$293.00	-	-
Independently Hung	359	X03540370-*	N/A	3592010-*	N/A	N/A
	\$1,596.00	\$1,016.00	-	\$580.00	-	_

## Security Closers

Model	Complete Closer Specify Model, Hand	LAP Specify Model, Hand	Top Pivot Pkg	Bottom Arm Pkg	Floor Plate Pkg	Cement Case Pkg
	SEC27-180N	SEC27-180N LAP	FA180	252056R*	274056*	253001SEC
	JEC27-180IN	SEC27-100IN EAR	17100	252056L*	274030	2550013EC
	\$3,569.00	\$1,472.00	\$647.00	\$236.00	\$821.00	\$393.00

\*Finish required, see page 105 Note: Buying program discount on pivots applies when pivots are ordered separately. LAP= Less All Part

Options, see page 105

## Exterior Gate Closer ----

Model	Complete Closer Specify Model				
	1351				
	\$681.00				

\*Finish required, see page 105 Non-Hold open Only Note: Buying program discount on pivots applies when pivots are ordered separately. LAP= Less All Parts

# Specialty Closers Options How To Order

## Quick Reference Options ----

Prefix	Description	Price
РН	Physically Handicapped 5 lbs. of opening force in compliance to ADA standard for interior doors. If used on exterior or fire doors, the low opening force may not be enough to close the door.  Not available on gate closers or SEC closers.	\$102.00
Suffix	Description	
Ext Spdl	To accommodate special floor conditions, the spindle can be ordered in 1/2" increments up to and including 2" Closer must be ordered with longer spindle, it cannot be field adjusted.  Not available on gate closers.	\$85.00
SPLO	Special layout that may require special templating and/or products	Excluded from buying programs - contact factory for pricing

#### How To Order -

Prefix		Sec 27 Model	N Hold Open	x LTP Suffix	x RH Hand		x 689 Finish
PH Lighter Spring (ADA)	10 12 15 16 354 355 356 357 359 SEC27 -180 1351	Duo Chek (Hold Open) Duo Chek Duo Chek (Hold Open) Duo Chek Gate Gate Gate Gate Security Exterior Gate	Blank = Not Applicable N = Non-Hold Open	1-1/2" Offset Extended Spindle Less All Parts Less Floor Plate Less Cement Case Less Top Pivot Depth for Cover Pan Special Layout	Blank (10, 12, 15, 16, 354, 355, 356, 357, 359) RH Right Hand LH Left Hand	605 606 611 612 613 613E 618 619 622 625 626 689 690 691 693^ 696 BSP WSP	Bright Brass Satin Brass Bright Bronze Satin Bronze Dark Bronze Dark Oxidized Satin Bronze - Equivalent Bright Nickel Satin Nickel Flat Black Bright Chrome Satin Chrome (Sprayed finishes 350 Series gate closers only) Sprayed Aluminum Sprayed Dark Bronze Sprayed Light Bronze Sprayed Black Sprayed Brass Black Suede White Suede

^1351 only available in 693





#### Roller Mate® Caster ----

Mc	odel	Description	Price
	10600	Single Roller Caster	
	10602	Double Roller Caster	See Page 125
	10600-025 for 10600 10600-028 for 10602	Hollow Metal Reinforced Plate	

Special Cement Cases -----

M	odel	Description	Price
	1101	Cement Case for use with expansion joints, handed	
	79501	Cement Case for use with shallow floors	5 0 04
	25204	Twin Cement Case 1-7/8" Mullion for back to back closers. Must be ordered with closers	See Page 94
	25304	Twin Cement Case 2" Mullion for back to back closers. Must be ordered with closers.	

#### Cover Pans ----

Model		Description	Price	
	846*	Cover Pan for 27 closer, specify depth, hand. 1-3/4 doors only.		
	3910*	Cover Pan for L27 closer, specify depth, hand. 1-3/4 doors only		
	2237*	Cover Pan for 28 closer x 554 flat arm, specify depth, hand.	See Page 94	
	841*	Cover Pan for 28 closer, centering arm, specify depth, hand.		
	841B*	Cover Pan for H28 and H28 x 587 arm closers, specify depth, hand.		
	2637*	Cover Pan for 51 closer, specify depth, hand. 1-3/4 doors only.		
	2807D*	Cover Pan for 53 closer, specify depth, hand.	Con Dago 101	
	2807B*	Cover Pan for 50 closer x 554 flat arm, specify depth, hand.	See Page 101	
	2807A*	Cover Pan for 50 closer, centering arm, specify depth, hand.		

\*Finish required, stainless steel or brass

USA & Canada Prices Effective May 1, 2021

## Applied Stop

Model		Description	Price
		Lock edge applied stop for single acting center hung doors	See Page 101

#### Installation Tools -----

Model		Description	Price
	2604	Pivot Alignment Tool	- See Page 125
	2608	Pivot Alignment Tool for H340 and H345	
	1859001	27/28/30/40 Quickspotter Installation Tool	See Page 94
	1859501	Q27 Quickspotter Installation Tool	
	1855051	50/51/53 Quickspotter Installation Tool	See Page 101

# Overhead Concealed Closers Offset Commodity Grade

Options, see page 111

Offset Hung

Model	Complete Closer Specify Model and Degree (If Hold Open)	LAP Specify Model and Degree (If Hold Open)	Mounting Bracket/ Channel	Top Arm & Rail Package	Cover Plate Pkg
	0608	608 LAP	608019	06082012-*	N/A
	\$788.00	\$504.00	\$55.00	\$229.00	-
/ o o o A	M0608	608 LAP	608049PKG	06082012-*	6084000*
	\$1,069.00	\$504.00	\$208.00	\$229.00	\$128.00
	MW0608	608 LAP	608049PKG	06082012-*	6084000*
	\$1,069.00	\$504.00	\$208.00	\$229.00	\$128.00
	W0608	608 LAP	608049PKG	06082012-*	6084000*
(a)	\$1,069.00	\$504.00	\$208.00	\$229.00	\$128.00
	AW0608	608 LAP	608019	06082012-*	N/A
	\$788.00	\$504.00	\$55.00	\$229.00	-

See model 547 pivot set on page 118 as a method to hang doors.

Pricing for 1-3/4 thick doors hung on standard 4-1/2 x 4-1/2 butts or 3/4 offset pivots. For all other hanging means or door thicknesses, consult factory. Prices will be affected and will not carry any buy program or quote discounting.

\*Finish required, sprayed finishes only see page 111 - Arms are sprayed finishes only N= Non-Hold open A= Automatic Hold Open LAP = Less All Parts

### **Overhead Concealed Closers Center Hung Commodity Grade**

Options, see page 111

#### Center Hung

Model	Complete Closer Specify Model and Degree (If Hold Open)	LAP Specify Model and Degree (If Hold Open)	Mounting Bracket/ Channel	Top Arm Package	Bottom Pivot Package	Cover Plate Pkg
	608EL	608 LAP	608019	6002020	608011A	N/A
	\$796.00	\$504.00	\$55.00	\$81.00	\$156.00	-
	608SL	608 LAP	608019	608005S	608011A	NA
	\$796.00	\$504.00	\$55.00	\$81.00	\$156.00	
	M608	608 LAP	608049PKG	6002020	608011A	6084000*
	\$1,077.00	\$504.00	\$208.00	\$81.00	\$156.00	\$128.00
	MW608	608 LAP	608049PKG	6002021	608011A	6084000*
	\$1,077.00	\$504.00	\$208.00	\$81.00	\$156.00	\$128.00
( 2 0 0 0 0 0 0 0 0 0 0 0 0 0 0 0 0 0 0	W608	608 LAP	608049PKG	6002021	608011A	6084000*
	\$1,077.00	\$504.00	\$208.00	\$81.00	\$156.00	\$128.00
	AW608	608 LAP	608019	6002021	608011A	N/A
200000000000000000000000000000000000000	\$796.00	\$504.00	\$55.00	\$81.00	\$156.00	-

\*Finish required, sprayed finishes only see page 111 N = Non-Hold open A = Automatic Hold Open LAP = Less All Parts



### Overhead Concealed Closers Commodity Grade Options How to Order

Quick Reference Options -----

Suffix	Description	Price
1/2 Ext Spdle	Longer spindle for unique head conditions	\$190.00

Commodity Grade Closer Model							
M608 Model		90A Hold Open or Not		x 1/2" Ext Spdl Suffix		x 626 Finish	
Aluminum Dr & Fr Metal Dr & Fr Wood Dr & Metal Fr Wood Dr and Fr Wood Dr and Alum Fr  g End Load Arm Alum Dr & Fr Side Load Arm Alum Dr & Fr Metal Dr & Fr Wood Dr & Metal Fr Wood Dr & Metal Fr Wood Dr and Alum Fr	90A 105A N	Hold Open Hold Open Non-Hold Open	1/2"	Extended Spindle	605 606 611 612 613 613E 618 619 622 625 626 For Arm 689 690 691 696 BSP	Bright Brass Satin Brass Bright Bronze Satin Bronze Dark Bronze Dark Oxidized Satin Bronze - Equivalent Bright Nickel Satin Nickel Flat Black Bright Chrome Satin Chrome Sonly Sprayed Aluminum Sprayed Dark Bronze Sprayed Light Bronze Sprayed Brass Black Suede	
1;	Model  S Aluminum Dr & Fr Metal Dr & Fr Wood Dr & Metal Fr Wood Dr and Fr Wood Dr and Alum Fr  S End Load Arm Alum Dr & Fr Side Load Arm Alum Dr & Fr Metal Dr & Fr Wood Dr & Metal Fr Wood Dr & Metal Fr Wood Dr & Fr	Model  90A Aluminum Dr & Fr  Metal Dr & Fr  Wood Dr & Metal Fr  Wood Dr and Fr  Wood Dr and Alum Fr  g End Load Arm Alum Dr & Fr  Side Load Arm Alum Dr & Fr  Metal Dr & Fr  Wood Dr & Metal Fr  Wood Dr & Fr  Wood Dr & Fr	M608 Model  90A Hold Open or Not  90A Hold Open or Not  90A Hold Open 105A Hold Open 105A Hold Open Non-Hold Open Non-Hold Open  Non-Hold Open Non-Hold Open Non-Hold Open Non-Hold Open Non-Hold Open Non-Hold Open Non-Hold Open Non-Hold Open Non-Hold Open Non-Hold Open Non-Hold Open Non-Hold Open Non-Hold Open Non-Hold Open Non-Hold Open Non-Hold Open Non-Hold Open Non-Hold Open Non-Hold Open Non-Hold Open Non-Hold Open Non-Hold Open Non-Hold Open Non-Hold Open Non-Hold Open Non-Hold Open Non-Hold Open Non-Hold Open Non-Hold Open Non-Hold Open Non-Hold Open Non-Hold Open Non-Hold Open Non-Hold Open Non-Hold Open Non-Hold Open Non-Hold Open Non-Hold Open Non-Hold Open Non-Hold Open Non-Hold Open Non-Hold Open Non-Hold Open Non-Hold Open Non-Hold Open Non-Hold Open Non-Hold Open Non-Hold Open Non-Hold Open Non-Hold Open Non-Hold Open Non-Hold Open Non-Hold Open Non-Hold Open Non-Hold Open Non-Hold Open Non-Hold Open Non-Hold Open Non-Hold Open Non-Hold Open Non-Hold Open Non-Hold Open Non-Hold Open Non-Hold Open Non-Hold Open Non-Hold Open Non-Hold Open Non-Hold Open Non-Hold Open Non-Hold Open Non-Hold Open Non-Hold Open Non-Hold Open Non-Hold Open Non-Hold Open Non-Hold Open Non-Hold Open Non-Hold Open Non-Hold Open Non-Hold Open Non-Hold Open Non-Hold Open Non-Hold Open Non-Hold Open Non-Hold Open Non-Hold Open Non-Hold Open Non-Hold Open Non-Hold Open Non-Hold Open Non-Hold Open Non-Hold Open Non-Hold Open Non-Hold Open Non-Hold Open Non-Hold Open Non-Hold Open Non-Hold Open Non-Hold Open Non-Hold Open Non-Hold Open Non-Hold Open Non-Hold Open Non-Hold Open Non-Hold Open Non-Hold Open Non-Hold Open Non-Hold Open Non-Hold Open Non-Hold Open Non-Hold Open Non-Hold Open Non-Hold Open Non-Hold Open Non-Hold Open Non-Hold Open Non-Hold Open Non-Hold Open Non-Hold Open Non-Hold Open Non-Hold Open Non-Hold Open Non-Hold Open Non-Hold Open Non-Hold Open Non-Hold Open Non-Hold Open Non-Hold Open Non-Hold Open Non-Hold Open Non-Hold Open Non-Hold Open Non-Hold Open Non-Hold Open Non-Hold Open Non-Hold Open Non-Hold Open	M608 Model  90A Hold Open or Not  1/2"  90A Hold Open Or Not  1/2"  90A Hold Open 105A Hold Open Non-Hold Open Non-Hold Open Non-Hold Open Non-Hold Open Non-Hold Open  Wood Dr and Fr Wood Dr and Alum Fr  8 End Load Arm Alum Dr & Fr Side Load Arm Alum Dr & Fr Metal Dr & Fr Wood Dr & Metal Fr Wood Dr & Metal Fr Wood Dr & Metal Fr Wood Dr & Fr	M608 Model  Book Model  M608 Model  Book M	M608 Model  Box 1/2" Ext Spdl Suffix  90A Hold Open or Not  1/2" Extended Spindle 605 606 Metal Dr & Fr Mood Dr & Metal Fr Wood Dr and Fr Wood Dr and Alum Fr  End Load Arm Alum Dr & Fr Mood Dr & Fr Wood Dr and Alum Fr  Galla 613E  618 619 619 622 625 626 626 626 627 627 629 690 691 696	

# **Overhead Concealed Closers Offset Architectural Grade**

Options, see page 115

#### Offset Hung •

	Complete Closer Specify Hand and Finish	689, 690, 691, 693, 696, 613E, BSP, WSP	626	605, 606, 613, 618, 619, 625
	PH91NDCP	£1.104.00	£1 400 00	¢1 504 00
	91NDCP	\$1,104.00	\$1,488.00	\$1,594.00
	PH91HDCP	¢1 124 00	¢1 E00 00	¢1.614.00
	91HDCP	\$1,124.00	\$1,508.00	\$1,614.00
	WPH91NDCP	¢1 204 00	¢1 E00 00	¢1 604 00
	W91NDCP	\$1,204.00	\$1,588.00	\$1,694.00
	WPH91HDCP	£1.224.00	\$1,608.00	¢1.714.00
	W91HDCP	\$1,224.00		\$1,714.00
	Less All Parts Specify Hand and Finish	689, 690, 691, 693, 696, 613E, BSP, WSP	626	605, 606, 613, 618, 619, 625
	PH91NDCP LAP			
	91NDCP LAP			
	PH91HDCP LAP			
	91HDCP LAP	¢011.00	¢1 100 00	¢1 257 00
	PH91NDCP LAP	\$811.00	\$1,180.00	\$1,257.00
	91NDCP LAP			
	PH91HDCP LAP			
	91HDCP LAP			

See model 547 pivot on page 118 as a method to hang doors.

Pricing for 1-3/4 thick doors hung on standard  $4-1/2 \times 4-1/2$  butts or 3/4 offset pivots. For all other hanging means or door thicknesses, consult factory. Prices will be affected and will not carry any buy program or quote discounting.

\*Finish required, see page 115 N = Non-Hold Open H = Hold Open LAP = Less All Parts

# **Overhead Concealed Closers Center Architectural Grade**

Options, see page 115

#### Center Hung Single Acting -----

	ı	1		1	Γ	
Model	Complete Closer Specify Model Size, Hand and Degree	LAP Specify Model Size, Hand and Degree	Mounting Bracket/ Channel/ Plate	Top Arm Package	Bottom Pivot Package	Cover Plate Package
	706 707 708	706 LAP 707 LAP 708 LAP	1639000	8002020	2183020	N/A
	\$2,029.00	\$1,640.00	\$63.00	\$138.00	\$188.00	-
	M706	706 LAP	1020000	8002020	2183020	7004000R
	M707 M708	707 LAP 708 LAP	1929000	8002020	2183020	7004000L*
( o	\$2,318.00	\$1,640.00	\$199.00	\$138.00	\$188.00	\$153.00
	MW706 MW707	706 LAP	1070000	8002021	2183020	7004000R*
	MW707 MW708	707 LAP 1929000 708 LAP		8002021	2163020	7004000L*
Tow of	\$2,358.00	\$1,640.00	\$199.00	\$178.00	\$188.00	\$153.00
	W706	706 LAP	100000	9002024	2102020	7004000R*
	W707 W708	707 LAP 708 LAP	1989000	8002021	2183020	7004000L*
الم المعالم ال	\$2,358.00	\$1,640.00	\$199.00	\$178.00	\$188.00	\$153.00

\*Finish required, see page 115 N = Non-Hold open A = Automatic Hold Open LAP= Less All Parts

### Overhead Concealed Closers Center Hung Architectural Grade

Options, see page 115

#### Center Hung Double Acting -----

Model Model	Complete Closer Specify Model Size and Degree	LAP Specify Model Size and Degree	Mounting Bracket/ Channel/ Plate	Top Arm Package	Bottom Pivot Package	Cover Plate Package
	806 807 808	806 LAP 807 LAP 808 LAP	1639000	8002020	2183020	N/A
(a)	\$2,029.00	\$1,640.00	\$63.00	\$138.00	\$188.00	-
	M806 M807 M808	806 LAP 807 LAP 808 LAP	1929000	8002020	2183020	8004000*
	\$2,356.00	\$1,640.00	\$199.00	\$138.00	\$188.00	\$191.00
	MW806 MW807 MW808	806 LAP 807 LAP 808 LAP	1929000	8002021	2183020	8004000*
	\$2,396.00	\$1,640.00	\$199.00	\$178.00	\$188.00	\$191.00
	W806 W807 W808	806 LAP 807 LAP 808 LAP	1989000	8002021	2183020	8004000*
	\$2,396.00	\$1,640.00	\$199.00	\$178.00	\$188.00	\$191.00

\*Finish required, see page 115 N = Non-Hold open A = Automatic Hold Open LAP = Less All Parts

# Overhead Concealed Closers Architectural Grade Options How to Order

#### Quick Reference Options ---

Suffix	Description	Price
1/2 Ext Spdle	Longer spindle for unique frame conditions	\$398.00
199	Decorative end caps for center hung wood doors (608, 700 & 800 models only)	\$97.00
SPLO	Special templating and products	Excluded from buying programs - contact factory for pricing

#### How To Order -----

			Architectura	Grade Closer Models 70	0 & 800	
Mod	M706 el (specify size 6, 7, or 8)		90A Degree	x 1/2" Ext Spdl Suffix	x RH Hand	x 626 Finish
700 M700 MW700 W700	ing Center Hung Aluminum Dr. & Fr Metal Dr & Fr Wood Dr & Metal Fr Wood Dr & Fr ting Center Hung Aluminum Dr & Fr Metal Dr & Fr Wood Dr & Fr Wood Dr & Fr	90A 105A 90N 105N	Hold Open Hold Open Non-Hold Open Non-Hold Open	1/2" Extended Spindle SPLO Special Material Layout	Blank Dbl Acting RH Right Hand LH Left Hand	<ul> <li>605 Bright Brass</li> <li>606 Satin Brass</li> <li>611 Bright Bronze</li> <li>612 Satin Bronze</li> <li>613 Dark Bronze</li> <li>613E Dark Oxidized Satin Bronze - Equivalent</li> <li>618 Bright Nickel</li> <li>619 Satin Nickel</li> <li>622 Flat Black</li> <li>625 Bright Chrome</li> <li>626 Satin Chrome</li> <li>ALL ARMS</li> <li>689 Sprayed Aluminum</li> <li>690 Sprayed Dark Bronze</li> <li>691 Sprayed Light Bronze</li> <li>696 Sprayed Brass</li> <li>BSP Black Suede</li> <li>WSP White Suede</li> </ul>

	Architectural Grade Closer Model 91							
W91 (Model)	N (Function)	DCP	x 1/2" Extended Spdl (Suffix)	x RH Hand	x 626 Finish			
91 - 3-6 Spring PH - ADA, 1-3 Spring W - Wood Frame	N - Non-Hold Open H - Hold Open	Dress Cover Plate	1/2" Extended Spindle	RH Right Hand LH Left Hand	689 Sprayed Aluminum 690 Sprayed Dark Bronze 691 Sprayed Light Bronze 693 Sprayed Black 696 Sprayed Brass 605 Bright Brass 606 Satin Brass 611 Bright Bronze 613 Dark Bronze 613 Dark Bronze 613E Dark Oxidized Satin Bronze - equivalent 618 Bright Nickel 619 Satin Nickel 625 Bright Chrome 626 Satin Chrome 68P Black Suede WSP White Suede			



### Pivots and Pivot Sets Offset Hung Pivot Sets

Options on page 125

Offset Hung Pivot Sets -----

Mode		Description	Painted	Plated
	117-1/4	3/4 Offset (includes 180 top pivot)	N/A	\$520.00
	117	3/4 Offset (includes 180 top pivot)	N/A	
	117 x 1-1/2OS	1-1/2 Offset (includes 180 x 1-1/2OS top pivot)	N/A	\$868.00
	F117	Fire rated 3/4 Offset (includes F180 top pivot)	\$544.00	\$915.00
	F117 x 1-1/2OS	Fire rated 1-1/2 Offset (includes F180 top pivot)	\$840.00	\$1,365.00
<u> </u>	117-20	3/4 Offset x 20 min (includes 180 - 20 top pivot)	N/A	\$541.00
	173	3/4 Offset (includes 180 top pivot)	N/A	\$349.00
	147	3/4 Offset (includes 180 top pivot)	N/A	\$733.00
6 2	147 x 1-1/2OS	1-1/2 Offset (includes 180 x 1-1/2OS top pivot)	N/A	\$1,011.00
9-6-3	F147	Fire rated 3/4 Offset (includes F180 top pivot)	\$776.00	\$1,109.00
	F147 x 1-1/2OS	Fire rated 1-1/2 Offset (includes F180 x 1-1/2OS top pivot)	\$1,036.00	\$1,478.00
	147-20	3/4 Offset x 20 min (includes 180-20 top pivot)	N/A	\$751.00
	147-20 x 1-1/2OS	1-1/2 Offset (includes 180-20 top pivot)	N/A	\$1,020.00
6000	L147	3/4 Offset x1-3/4 door (includes L180 top pivot)	N/A	\$1,029.00
	L147	3/4 Offset x 2, 2-1/4, 2-1/2 or 3 doors (includes L180 top pivot)	N/A	\$1,484.00
	FL147	Fire rated 3/4 Offset x 1-3/4 door (includes FL180 top pivot)	\$1,065.00	\$1,469.00
	L147-20	3/4 Offset x 1-3/4 door (includes L180-20 top pivot)	N/A	\$1,040.00

<sup>\*</sup>Finish required, see page 125

### Pivots and Pivot Sets Offset Hung Pivot Sets

Options on page 125

Offset Hung Pivot Sets •

Mode	·I	Description	Painted	Plated
	547	3/4 Offset (includes 2 each M190 intermediate pivots)	N/A	\$823.00
	F547	Fire rated 3/4 Offset (includes 2 each FM190 intermediate pivots)	\$823.00	\$1,161.00
	165	3/4 Offset (includes 180 top pivot and 2 each M190 intermediate pivots)	N/A	\$1,108.00
	195	3/4 Offset (includes 180 top pivot)	N/A	\$718.00
	F195	Fire rated ¾ Offset (includes F180 top Pivot)	N/A	\$1,094.00
	117-1/2	3/4 Offset (includes 180 top pivot)	N/A	\$1,096.00
	117-1/2 x 1-1/2OS	1-1/2 Offset (includes 180 x 1-1/2OS top pivot)	N/A	\$1,355.00
	117-1/2-20	3/4 Offset 20 min (includes 180-20 top pivot)	N/A	\$1,118.00
	F117-1/2	Fire rated 3/4 Offset (includes F180 top pivot)	\$1,113.00	\$1,365.00
· ·	F117-1/2 x 1-1/2OS	Fire rated 1-1/2 Offset (includes F180 x 1-1/2OS top pivot)	\$1,388.00	\$1,846.00
So o	L117	3/4 Offset x 1-3/4 door (includes L180 top pivot)	N/A	\$1,494.00
	L117	3/4 Offset x 2, 2-1/4, 2-1/2 or 3 doors (includes L180 top pivot)	N/A	\$1,949.00
	FL117	Fire rated 3/4 Offset x 1-3/4 door (includes FL180 top pivot)	\$1,534.00	\$1,947.00
	L117-20	3/4 Offset x 20 min x 1-3/4 door (includes L180-20 top pivot)	N/A	\$1,515.00

<sup>\*</sup>Finish required, see page 125

### **Pivots and Pivot Sets Offset Hung Top Pivots**

Options on page 125

M	odel	Description	Painted	Plated
	180	3/4 Offset	N/A	\$251.00
	180 x 1-1/2OS	1-1/2 Offset	N/A	\$454.00
	H180	3/4 Offset	N/A	\$323.00
	H180 x 1-1/2OS	1-1/2 Offset	N/A	\$512.00
	F180	Fire rated 3/4 Offset	\$269.00	\$589.00
	F180 x 1-1/2OS	Fire rated 1-1/2 Offset	\$452.00	\$950.00
	FH180	Fire rated 3/4 Offset	\$350.00	\$689.00
	180-20	3/4 Offset x 20 min	N/A	\$258.00
	180-20 x 1-1/2OS	1-1/2 Offset x 20 min	N/A	\$444.00
	H180-20	3/4 Offset x 20 min	N/A	\$342.00
	L180	3/4 Offset x 1-3/4 door	N/A	\$408.00
SÓ Ó	L180	3/4 Offset x 2, 2-1/4, 2-1/2, or 3 doors	N/A	\$615.00
	L180-20	3/4 Offset x 20 min x 1-3/4 door only	N/A	\$410.00
	FL180	Fire rated 3/4 Offset x 1-3/4 door only	\$412.00	\$862.00
	FA180	3/4 Offset	\$314.00	\$647.00
/\$0 %	180 x 102	3/4 Offset	N/A	\$386.00
	180 x 102 x 1-1/2OS	1-1/2 Offset	N/A	\$589.00
	280	3/4 Offset	N/A	\$340.00
	F280	Fire rated 3/4 Offset	\$381.00	\$765.00
	280-20	3/4 Offset x 20 min	N/A	\$354.00
	380	3/4 Offset	N/A	\$340.00
000	F380	Fire rated 3/4 Offset	\$381.00	\$751.00
	380-20	3/4 Offset x 20 min	N/A	\$354.00
^	L380	3/4 Offset x 1-3/4 door only	N/A	\$570.00
	H L380	3/4 Offset x 2, 2-1/4, 2-1/2, or 3 doors	N/A	\$788.00
	FL380	Fire rated 3/4 Offset x 1-3/4 door only	\$607.00	\$1,000.0
	L380-20	3/4 Offset x 20 min x 1-3/4 door only	N/A	\$586.00
900	480	3/4 Offset	N/A	\$416.00
	F480	Fire rated 3/4 Offset	\$461.00	\$856.00
	480-20	3/4 Offset x 20 min	N/A	\$444.00
	680	3/4 Offset	N/A	\$456.00

\*Finish required, see page 125

### Pivots and Pivot Sets Intermediate Pivots

Note that all fire rated openings must have a minimum of one intermediate pivot

#### Intermediate Pivots =

Mod	lel	Description	Painted	Plated	
	M19	3/4 Offset	N/A	\$360.00	
	M19 x 1-1/2OS	1-1/2 Offset	N/A	\$534.00	
	FM19	Fire rated 3/4 Offset	\$385.00	\$767.00	
	FM19 x 1-1/2OS	Fire rated 1-1/2 Offset	\$577.00	\$1,119.00	
	M190	3/4 Offset	N/A	\$438.00	
	M190 x 1-1/2OS	1-1/2 Offset	N/A	\$610.00	
	FM190	Fire rated 3/4 Offset	\$481.00	\$917.00	
	FM190 x 1-1/2OS	Fire rated 1-1/2 Offset	\$664.00	\$1,113.00	
	M19-20	3/4 Offset x 20 min	N/A	\$357.00	
	M19-20 x 1-1/2OS	1-1/2 Offset x 20 min	N/A	\$560.00	
	M190-20	3/4 Offset x 20 min	N/A	\$446.00	
	ML19	3/4 Offset x 1-3/4 door only	N/A	\$514.00	
	ML19	3/4 Offset x 2, 2-1/4, 2-1/2, or 3 doors	N/A	\$730.00	
	FML19	Fire rated 3/4 Offset x 1-3/4 door only	\$558.00	\$1,077.00	
	ML19-20	3/4 Offset x 20 min x 1-3/4 door only	N/A	\$540.00	
	FA19	3/4 Offset	\$438.00	\$830.00	
	FA190	3/4 Offset	\$547.00		
	119	3/4 Offset	N/A	\$264.00	
	219	3/4 Offset	N/A	\$408.00	
	219-20	3/4 Offset x 20 min	N/A	\$419.00	
	319	3/4 Offset	N/A	\$400.00	
	319-20	3/4 Offset x 20 min	N/A	\$446.00	
	L319	3/4 Offset x 1-3/4 door only	N/A	\$660.00	
	L319-20	3/4 Offset x 20 min x 1-3/4 door only	N/A	\$685.00	
	419	3/4 Offset	N/A	\$475.00	
	419-20	3/4 Offset x 20 min	N/A	\$496.00	

\*Finish required, see page 125

### **Pivots and Pivot Sets Electrified Intermediate Pivots & Pocket Pivots**

#### Pocket Pivot -----

Model Number		Description	Painted	Plated
	F519	Pocket Pivot	\$540.00	\$659.00
	EF519	Electrified Power Transfer Pivot Available in 4 wires only	NA	\$1,222.00

#### Electrified Intermediate Pivots ----

Model	Number	Description	Price
	EFM19	Fire Rated 3/4" Offset Power Transfer Pivot Specify number of wires (4, 6, 8, 12)	\$1,353.00
	EM19 x 1-1/2OS	1-1/2" Offset Power Transfer Pivot Specify number of wires (4, 6, 8, 12)	\$904.00
	EFML19	Fire rated 3/4" Offset Power Transfer Pivot Heavy Weight/High Traffic 1-3/4" Dr. Specify number of wires (4, 6, 8, 12)	\$2,045.00
	EML19	3/4" Offset Power Transfer Pivot Heavy Duty/Weight/High Traffic 1-3/4 Dr Specify number of wires (4, 6, 8, 12)	\$1,446.00
	EML19-20	3/4" Offset Power Transfer Pivot, Heavy Duty/Weight/High Traffic, 1-3/4" Door, 20 Minute Specify number of wires (4, 6, 8,12)	\$1,473.00
	EM19	3/4" Offset Power Transfer Pivot Specify number of wires (4, 6, 8, 12)	\$638.00
	EM19U	3/4" Offset Power Transfer High Inrush Pivot (2 wires only) Electolynx not available	\$1,230.00
	EFM19 x 1-1/2	Fire Rated 1-1/2" Offset Power Transfer Pivot	\$2,056.00

ElectroLynx add \$36.00. Specify # of wires (4, 6, 8, 12).

\*Finish required, see page 125

#### ElectroLynx®

As part of their promise to provide innovative, fast and effective, and higher security solutions to their customers, ASSA ABLOY Group companies offer ElectroLynx®, a universal quick-connect system that simplifies the electrification of the door opening.

ElectroLynx® is a registered trademark of ASSA ABLOY, Inc.

### Pivots and Pivot Sets Center Hung Pivot Sets

Options on page 125

**Center Hung Pivot Sets** 

Center Hung Pivot S		Description	Price	
	127-3/4	Center Hung side jamb attached (includes 320 top pivot)	\$340.00	
	128-3/4	Center Hung (includes 320 top pivot)	\$540.00	
	370	Center Hung (includes 340 top pivot)	\$503.00	
	375	Center Hung (includes 345 top pivot)	\$864.00	
	117-3/4	Center Hung (includes 340 top pivot)	\$1,033.00	
	H117-3/4	Center Hung for doors 2" or greater (includes H340 top pivot)	£3.510.00	
	H117-3/4 587	Center Hung for doors 1-3/4 (includes H340 top pivot)	\$2,519.00	
	178	Patch fitting pivot (includes 7494 top pivot)	\$735.00	
	176	Center Hung Light Duty Pivot	\$349.00	

\*Finish required, see page 125

### Pivots and Pivot Sets Center Hung Top Pivots

Options on page 125

#### Center Hung Top Pivots

Model		Description	Price	
	320	Center Hung	\$169.00	
	340	Center Hung	\$163.00	
	H340	Center Hung	\$536.00	
	345	Center Hung long throw pivot pin	\$536.00	
	H345	Center Hung long throw pivot pin	\$871.00	
	340 x AP3	Center Hung gate pivot	\$490.00	
	320 x 102	Center Hung for deep reveal (No finish plate included)	\$304.00	
	340 x 102	Center Hung for deep reveal (No finish plate included)	\$298.00	

<sup>\*</sup>Finish required, see page 125

### Pivots and Pivot Sets Electrified Center Hung Top Pivots

**Electrified Center Hung Top Pivots** 

Model		Description	Price
	EH340	Center Hung Heavy Duty for Power Transfer Top Pivot	\$698.00
	EH345	Center Hung Longer Throw Pin Heavy Duty for Taller Doors for Power Transfer	\$1,191.00

<sup>\*</sup>Finish required, see page 125

Specify # of wires (4,6,8,12) ElectroLynx add \$36.00.

#### ElectroLynx®

As part of their promise to provide innovative, fast and effective, and higher security solutions to their customers, ASSA ABLOY Group companies offer ElectroLynx®, a universal quick-connect system that simplifies the electrification of the door opening.

ElectroLynx® is a registered trademark of ASSA ABLOY, Inc.

# Pivots and Pivot Sets Options Accessories How To Order

**Quick Reference Options** 

Suffix	Description	Price
Ext Spdl	To accommodate special floor conditions, the spindle can be ordered in 1/2" increments up to and including 2". Pivots must be ordered with longer spindle.	\$63.00
	Extended spindles for 117-1/4, 117, 147, 547,195, 127-3/4, 128-3/4, 370	
	Extended spindles for 117-1/2, L117, 117-3/4, H117-3/4 and H117-3/4 x 587	\$116.00
Longer Pivot Pin	For top pivots with special ceiling condition, longer pins are available in 1/4 inch increments up to 3/4 longer. Not available for electrified pivots	Add \$47.00
Torx	Security Screws Not available for center hung models	Pivot Set Add \$230.00
TOTA	Not available for center many models	Intermediate Pivots Add \$150.00
SPLO	Special layout that may require special templating and/or products	Excluded from buying programs - contact factory for pricing

#### Accessories ----

Model		Description	Price
	10600	Single Roller Caster	\$793.00
	10602	Double Roller Caster	\$1,191.00
	10600-025 for 10600 10600-028 for 10602	Hollow Metal Reinforced Plate	\$241.00
	10600-019	End Cap	\$31.00
	2604 2608 for 180, H340 and H345	Pivot Alignment Tool	\$116.00

#### How To Order -

F	L147	x 2-1/4" Door				x 626		
Prefix	Model	Suffix				Finish		
Doors 1 1 1 1 1 1 1 1 1 1 1 1 1 1 1 1 1 1 1	117-1/4 117 173 147 147 547 165 195 117-1-1/2 L117 127-3/4 128-3/4 370 375 117-3/4 H117-3/4 178	1-1/2OS 2" 2-1/4" 2-1/2" 3" 587 Ext Spdl -20 LTP TORX SPLO#	1-1/2" Offset  Door Thickness L Series Product Only  H Arm (H117-3/4) Extended Spindle 20 Minute label Less Top Pivot # of Wires for Electrified Product Security Screws (Offset Only) Special Layout	Blank RH LH	(Center Hung) Right Left	605 606 611 612 613 613E 618 619 622 625 626 689 690 691 696 BSP WSP	Bright Brass Satin Brass Bright Bronze Satin Bronze Dark Bronze Dark Oxidized Satin Bronze - Equivalent Bright Nickel Satin Nickel Flat Black Bright Chrome Satin Chrome Sprayed Aluminum Sprayed Dark Bronze Sprayed Light Bronze Sprayed Brass Black Suede White Suede	

#### **ASSA ABLOY**

USA & Canada Prices Effective May 1, 2021



126

### Checkmate® Stops and Holders Concealed Stops and Holders

Options, see page 131

#### 1 Series Concealed Heavy Duty (1) =

Model				ning (inches)	Finishes		
Friction	Hold Open	Stop	**Butts Offset Pivots	Center Hung Pivots	689, 690, 691, 696, 652, BSP, WSP	606, 612, 613, 630	605, 611, 618, 619, 622, 629
1-116	1-126	1-136	*24-28	NA	\$356.00	\$392.00	\$588.00
1-216	1-226	1-236	28 1/16-33	30-36			
1-316	1-326	1-336	33 1/16-38	36 1/16-41			
1-416	1-426	1-436	38 1/16-43	41 1/16-46			
1-516	1-526	1-536	43 1/16-48	46 1/16-50			

#### 1ADJ Series Concealed Adjustable Heavy Duty (1) ---

Model			Door Oper	ning (inches)	Finishes		
	Hold Open	Stop	**Butts Offset Pivots	Center Hung Pivots	689, 690, 691, 696, 652, BSP, WSP	606, 612, 613, 630	605, 611, 618, 619, 622, 629
14	1ADJ-126	1ADJ-136	*24-28	NA		\$410.00 \$6	\$618.00
	1ADJ-226	1ADJ-236	28 1/16-33	30-36	\$375.00		
	1ADJ-326	1ADJ-336	33 1/16-38	36 1/16-41			
	1ADJ-426	1ADJ-436	38 1/16-43	41 1/16-46			
	1ADJ-526	1ADJ-536	43 1/16-48	46 1/16-50			

#### 2 Series Concealed Adjustable Standard Duty (1)

		Me	odel			Door Open	ning (inches)	Finishes		
		Friction Hold Open Stop		Stop	Multi- Function	**Butts Offset Pivots	Center Hung Pivots	689, 690, 691, 696, 652**, BSP, WSP	606, 612, 613, 630	605, 611, 618, 619, 622, 629
١,		2-116	2-126	2-136	2-146	*18-24	NA		\$191.00	\$246.00
		2-216	2-226	2-236	2-246	24 1/16-30	27-32	\$161.00		
	[	2-316	2-326	2-336	2-346	30 1/16-36	32 1/16-38-1/2			
		2-416	2-426	2-436	2-446	36 1/16-42	38 9/16-45			
		2-516	2-526	2-536	2-546	42 1/16-48	45 1/16-48			

#### 5 Series Concealed Standard Duty ------

	Model		Door Open	ing (inches)	Finishes		
	Hold Open	Stop	**Butts Offset Pivots	Center Hung	689, 690, 691, 696, 652, BSP, WSP		
4	5-126	5-136	*18-24	NA			
	5-226	5-236	24 1/16-30	27-32			
	5-326	5-336	30 1/16-36	32 1/16-38 1/2	\$149.00		
	5-426	5-436	36 1/16-42	38 9/16-45			
	5-526	5-536	42 1/16-48	45 1/16-48			

<sup>\*</sup> Butt hung only

<sup>\*\* 652</sup> Not available in multi-function models

<sup>\*\*</sup>Pricing for Offset 1-3/4 thick doors hung on standard 4-1/2 x 4-1/2 butts or 3/4 offset pivots. For all other hanging means or door thicknesses, consult factory. Prices will be affected and will not carry any buy program or quote discounting.

### Checkmate® Stops and Holders Concealed Stops and Holders

Options, see page 131

#### 6 Series Concealed Low Profile -

Mode	·I	Door Openi	ing (inches)	Finishes				
	Stop	**Butts Offset Pivots	Center Hung Pivots	689, 690, 691, 696, BSP, WSP				
	6-136	5-136 *24-28 N						
	6-236	28 1/16-33	30-36		\$527.00			
	6-336	33 1/16-38	36 1/16-41	\$488.00		\$611.00		
	6-436	38 1/16-43	41 1/16-46					
	6-536	43 1/16-48	46 1/16-50					

#### 6ADJ Series Concealed Adjustable Low Profile -

	Model		Door Open	ing (inches)	Finishes			
		Stop	**Butts Offset Pivots	Center Hung Pivots	689, 690, 691, 696, BSP, WSP	606, 612, 613, 630	605, 611, 619, 622, 629	
		6ADJ-136 *24-28		NA				
7		6ADJ-236	28 1/16-33	30-36		\$550.00	\$639.00	
	ļΙ	6ADJ-336	33 1/16-38	36 1/16-41	\$513.00			
		6ADJ-436	38 1/16-43	41 1/16-46				
		6ADJ-536	43 1/16-48	46 1/16-50				

<sup>\*</sup> Butt hung only

<sup>\*\*</sup> Pricing for Offset 1-3/4 thick doors hung on standard 4-1/2 x 4-1/2 butts or 3/4 offset pivots. For all other hanging means or door thicknesses, consult factory. Prices will be affected and will not carry any buy program or quote discounting.

### Checkmate® Stops and Holders Surface Stops and Holders

Options, see page 131

#### 7 Series Surface Heavy Duty

Model							
Friction	Hold Open	Stop	**Butts or Offset Pivots	689, 690, 691, 696, BSP, WSP			
NA	7-126	NA	24-30				
NA	7-226	NA	30 1/16-34	¢2C1.00			
NA	7-326	NA	34 1/16-39	\$361.00			
NA	7-426	NA	39 1/16-48				

#### 8 HD Series Surface Extra Heavy Duty (1)=

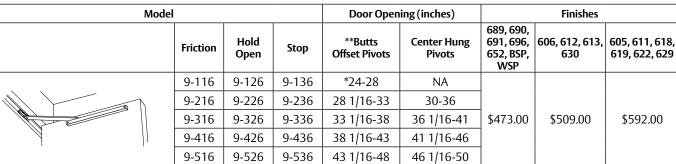
TID Series surface Extra ricary Daty		<b></b>								
Model		Door Open	ning (inches)		Finishes					
	Hold Open	**Butts Offset Pivots	Center Hung Pivots	689, 690, 691, 696, BSP, WSP		605, 622, 629				
	8-226	27 1/16- 32 1/2	29 9/16-35		1					
	8-326	33 9/16- 38 3/4	35-1/16- 41-1/2	\$497.00	\$537.00	\$625.00				
	8-426	38 13/16- 42 1/2	41 9/16-45							
	8-526	42 9/16-48	45 1/16-48	1						
	Stop									
	8-236	27 1/16- 32 1/2	29 9/16-35		<u></u>					
	8-336	33 9/16- 38 3/4	35 1/16- 41 1/2	\$445.00	\$473.00	\$559.00				
	8-436	38 13/16- 42 1/2	41 9/16-45		, 					
	8-536	42 9/16-48	45 1/16-48	]	<u>L</u> '					

<sup>\*\*</sup>Pricing for Offset 1-3/4 thick doors hung on standard 4-1/2 x 4-1/2 butts or 3/4 offset pivots. For all other hanging means or door thicknesses, consult factory. Prices will be affected and will not carry any buy program or quote discounting.

### Checkmate® Stops and Holders Surface Stops and Holders

Options, see page 131

#### **9 Series Surface Heavy Duty**



#### 9ADJ Series Surface Adjustable Heavy Duty

Model			Door Ope	ening (inches)	Finishes		
	Hold Open	Stop	**Butts Offset Pivots	Center Hung Pivots	689, 690, 691, 696, 652, BSP, WSP	606, 612, 613, 630	605, 611, 618, 619, 622, 629
	9ADJ-126	9ADJ-136	*24-28	NA		\$530.00	\$623.00
	9ADJ-226	9ADJ-236	28 1/16-33	30-36			
	9ADJ-326	9ADJ-336	33 1/16-38	36 1/16-41	\$493.00		
	9ADJ-426	9ADJ-436	38 1/16-43	41 1/16-46			
	9ADJ-526	9ADJ-536	43 1/16-48	46 1/16-50			

#### 10 Series Surface Adjustable Standard Duty

	Model				Door Open	ing (inches)		Finishes		
	Friction	Hold Open	Stop	Multi- Function	**Butts Offset Pivots	Center Hung Pivots	689, 690, 691, 696, 652^, BSP, WSP	606, 612, 613, 630	605, 611, 618, 619, 622, 629	
	10-116	10-126	10-136	10-146	*18-24	21-26 1/2			\$293.00	
	10-216	10-226	10-236	10-246	24 1/16-30	26 9/16-32				
3)	10-316	10-326	10-336	10-346	30 1/16-36	32 1/16-38 1/2	\$191.00	\$241.00		
	10-416	10-426	10-436	10-446	36 1/16-42	38 9/16-45	^652 Not available on			
	10-516	10-526	10-536	10-546	42 1/16-48	45 1/16-48	multi-function holders			

#### 55 Series Surface Standard Duty •

Model			Door Openir	ng (inches)	Finishes	
	Hold Open	Stop	**Butts Offset Pivots	Center Hung	689, 690, 691, 696, 652, BSP, WSP	
	55-126	55-136	*18-24	NA		
	55-226	55-236	24 1/16-30	27-32		
	55-326	55-336	30 1/16-36	32 1/16-38 1/2	\$149.00	
	55-426	55-436	36 1/16-42	38 9/16-45		
	55-526	55-536	42 1/16-48	45 1/16-48		

<sup>\*</sup> Butt hung only

#### **ASSA ABLOY**

<sup>\*\*</sup> Pricing for Offset 1-3/4 thick doors hung on standard 4-1/2 x 4-1/2 butts or 3/4 offset pivots. For all other hanging means or door thicknesses, consult factory. Prices will be affected and will not carry any buy program or quote discounting.

### Checkmate® Stops and Holders Options How To Order

#### **Quick Reference (Options & Accessories)**

	Suffix	Description	Price	
	LS	Less Spring Models 1 and 9 only	Add \$30.00	
	TORX	Security Screws. All Models. Only provided for screws visible.	Add \$114.00	
© © ©	5458*	LH Flush Mounting Brackets Models 8 & 9		
5459*		RH Flush Mounting Brackets Models 8 & 9	\$74.00	
© 0 0 0	5258*	Flush Mounting Brackets Models 10 & 55		
	SPLO	Special layout that may require special templating and/or products	Excluded from buying programs - contact factory for pricing	

<sup>\*</sup>Specify finish when ordering.

1 Series	3 Door Size Symbol	2 Function	6 Filler		x LS Options		x 630 Finish
1 Hvy Dty Concealed 1ADJ Hvy Dty Concealed Adj 2 Std Dty Concealed Adj 5 Std Dty Concealed 6 Low Profile Concealed 6ADJ Low Profile Concealed Adjustable 7 Surf Cantilever Holder 8HD Extra Hvy Dty Dbl Lever 9 Hvy Dty Surface 9ADJ Hvy Dty Surface Adj 10 Std Dty Surface Adj 55 Std Dty Surface	1 2 3 4 5 See Catalog for Sizing	1 Friction 2 Holder 3 Stop 4 Multi function		LS Torx ARM SPLO#	Less Spring Security Screws Arm Only Special Layout	605 606 611 612 613 618 619 622 629 630 652 689 690 691 696 BSP WSP	Bright Brass Satin Brass Bright Bronze Satin Bronze Dark Bronze Bright Nickel Satin Nickel Flat Black Bright Stainless Satin Stainless Satin Chrome on Steel Sprayed Aluminum Sprayed Dark Bronze Sprayed Brass Black Suede White Suede



Note: Threshold prices include preparations for Rixson floor closers and pivots.

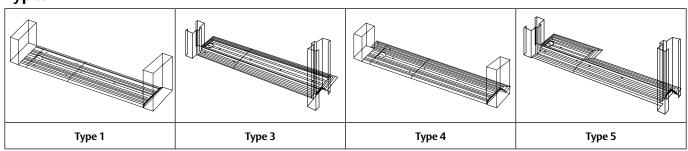
Add \$100 to threshold prepped for any other manufacturers product

#### Sizes •

Materials	Sizes Available	Single Doors to 36"	Pair of Doors to 72"	Add Per Inch
Mill Aluminum	400, 500, 600, 700, 800	\$774.00	\$1,548.00	\$21.80
Polished Aluminum	400, 500, 600, 700, 800	\$973.00	\$1,946.00	\$27.70
Mill Bronze	400, 500, 600, 700, 800	\$2,120.00	\$4,240.00	\$61.00
605, 606, 613 on Bronze	400, 500, 600, 700, 800	\$2,914.00	\$5,828.00	\$78.00

6"	5"	4" 6" Type 1	3"
800 Profile	700 Profile	600 Profile	500 Profile
2"  4"  Type 5			
400 Profile			

#### Types •

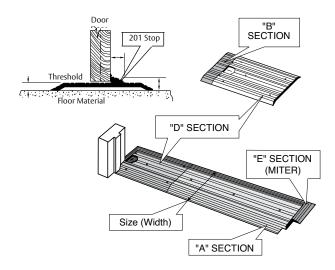


### Thresholds Component

Note: Threshold prices include preparations for Rixson floor closers and pivots Add \$100 to threshold prepped for any other manufacturers product

#### **Components**

Descriptions	Sizes Available	Price
A Section Mill Aluminum	400, 500, 600, 700, 800	\$21.80 per inch
A Section Polished Aluminum	400, 500, 600, 700, 800	\$27.70 per inch
A Section Mill Bronze	400, 500, 600, 700, 800	\$60.90 per inch
B Section Mill Aluminum	600, 700, 800	\$81.00
B Section Polished Aluminum	600, 700, 800	\$100.00
B Section Mill Bronze	400, 500, 600, 700, 800	\$218.00
B Section 605, 606, 613 on Bronze	700, 800	\$201.00
D Section Mill Aluminum	700, 800	\$298.00
D Section Polished Aluminum	700, 800	\$395.00
D Section Mill Bronze	700, 800	\$692.00
D Section 605, 606, 613 on Bronze	400, 500, 600, 700, 800	\$882.00
E Section Mill Aluminum		\$176.00
E Section Polished Aluminum		\$204.00
E Section Mill Bronze		\$234.00
E Section 605, 606, 613 on Bronze		\$285.00



### Thresholds Options How To Order

Note: Threshold prices include preparations for Rixson floor closers and pivots. Add \$100 to threshold prepped for any other manufacturers product

	Prefix	Description		Add	
	PH	1/4" high - for ADA compliance 700 & 800 only		\$0.00	
	Suffix	Description			
	Abrs Ctg	Abrasive Coating		50%	
	Ext Miters	Miters in addition to those normally supplied - give qua	ntity and location	Consult Factory	
	MSES	Makel Carerra and Francisco Chiefda	Single Opening	\$8.20	
	IVISES	Metal Screws and Expansion Shields	Double Opening	\$16.40	
Characteristics of the	201	Aluminum ADD \$3.30 per inch to list of threshold Bronze ADD \$20.02 per inch to list of threshold 605 ADD \$24.09 per inch to list of threshold 613 ADD \$28.05 per inch to list of threshold 606 ADD \$23.10 per inch to list of threshold			
	301	Step Down; not available for type 5		Add \$10.00 to standard door width threshold: \$2.00 per extra inch	
<u>(स्वयायक्रीयक्र</u> ाय	501	Step Down; not available for type 5		Add \$10.00 to standard door width threshold \$2.00 per extra inch	
	Straight Ends	Specify length needed if more than 2"		Consult Factory	
	SPLO	Special layout that may require special templating and/or products		uded from buying programs - act factory for pricing	

#### **How To Order**

PH X	3	X 700 X	201	X 36	X 1-3/4	RH	27N	AL
Prefix	Туре	Size (width)	Options	Opening (Jamb to Jamb)	Door Thickness	Hand	Closer or Pivot Model	Material
Blank 1/2" High PH 1/4" High	1 Center Hung 3 Offset Hung 4 Center Hung 5 Offset Hung	400 3-3/4" (used with Type 5 or doors without floor closers) 500 4-3/4" (used with Type 5 or doors without floor closers) 600 5-3/4" (can't be used with Type 5 or floor closers) 700 6-3/4" (cannot be used with Type 5) or 201 stop strip 800 7-3/4" (cannot be used with Type 5)	Abrasive Coating Extra Miters (specify qty & location) MSES Machine screws and lead shield 201 Applied stop 301 Step Down (specify location) 501 Step Down (specify location) Straight Ends (specify qty & location)	Canno ordere 5 type		Blank Pair RH Right LH Left		AL Mill Aluminum BZ Mill Bronze 605 Polished Brass 606 Satin Brass 613 Bronze

#### **ASSA ABLOY**



136

Options, see page 138

#### **Electromagnet Door Holder/Releases**

Model		Description	Price
	980M	Floor Mounted	\$903.00
T T	981M	Floor Mounted Back to Back Doors	\$1,191.00
	989	Low Projection Wall	\$470.00
	990M	Low Projection Wall	\$509.00
	991M	Hazardous Location Wall	\$860.00
	993M	High Hold Wall (with switch)*	#000.00
	9930M	High Hold Floor Mounted (with switch)*	\$990.00
	994M	Wall Mounted Adjustable Armature	\$509.00
Log	996M	Surface Mounted	\$539.00
	997M	Wall Mounted	
	998M	Wall Mounted	\$509.00
	999M	Universal Wall Mounted	\$681.00
	972H	Swinging Door	
	972S	Sliding Door	\$1,000.00
	972U	Overhead Door	

<sup>\*</sup> With no switch option, deduct \$59.00

Model

996XK

Description

1-1/2" Wall Extension/conversion kit

Price

\$125.00

\$102.00

\$54.00

\$67.00

\$102.00

	900	Armature Extension Base 1-1/2"
1/2 (13)	900-50	1/2" Spacer MUST BE USED WITH 900 BASE
3/4 (19)	900-75	3/4" Spacer MUST BE USED WITH 900 BASE
(25)	900-100	1" Spacer MUST BE USED WITH 900 BASE
(51)	900-200	2" Spacer MUST BE USED WITH 900 BASE
(76)	900-300	3" Spacer MUST BE USED WITH 900 BASE
4 (102)	900-400	4" Spacer MUST BE USED WITH 900 BASE
(127)	900-500	5" Spacer MUST BE USED WITH 900 BASE
6 (152)	900-600	6" Spacer MUST BE USED WITH 900 BASE
7 (178)	900-700	7" Spacer MUST BE USED WITH 900 BASE
- \frac{1-1/2}{(38)}	900-Z	90° Bend Spacer MUST BE USED WITH 900 BASE

	998M Series	Х		x 689 Finish
981M Flood 989 Low 990M Low 991M Haz 993M High 9930M High 994M Wal 996M Surf 997M Wal 998M Wal 999M Univ 972H Swii	or Mounted or Mounted Back to Back Doors or Projection Wall Mounted or Projection Wall Mounted or Projection Wall Mounted or Projection Wall Mounted or Hold Wall Mounted or Hold Floor Mounted or Hold Floor Mounted or Hold Floor Mounted or Hold Wall Wall Mounted or Hold Wall Wall Wall Wall Wall Wall Wall Wa	Blank Tri-volt  For single voltage higher holding force products specify: 24VAC 24V/DC 12VDC 12VAC 120VAC specify 12VDC, 24VDC or 120VDC for 972H, 972S, or 972U	689 690 691 693 696 BSP WSP	Sprayed Aluminum Sprayed Dark Bronze Sprayed Light Bronze Sprayed Black Sprayed Brass Black Suede

#### Smok Chek® V

Model		Description	Price
	0600	Non-Detectored Pull Side Mounting	
	0601	Non-Detectored Push Side Mounting	\$1,097.00
	0602	Non-Detectored Holder on Pull Side Closer on Push Side	
	0100	Non-Detectored Pull Side Mounting Holder Only	¢005.00
	0101	Non-Detectored Push Side Mounting Holder Only	\$985.00

#### **Quick Reference Options**

Suffix	Description	Price
LC	Less Closer	Deduct \$337.00
TORX	Torx Screws	Add \$112.00
550789	550789 Deep Reveal/180° Swing Arm	\$370.00

		I	1		
	0601 Series	x 120VAC Voltage		x 550789 Options	x 689 Finish
0600 0601 0602 0100 0101	Non-Detectored Pull Side Mounting Non-Detectored Push Side Mounting Non-Detectored Holder on Pull Side/ Closer on Push Side Non-Detectored Pull Side Mounting Holder Only Non-Detectored Push Side Mounting Holder Only	120VAC 24VAC/DC	LC Torx 550789	Less Closer Body Security Screw	689 Sprayed Aluminum 690 Sprayed Dark Bronze 691 Sprayed Light Bronze 693 Sprayed Black 696 Sprayed Brass BSP Black Suede WSP White Suede

### Electrified Closer/Holders Options How to Order

#### Smok Chek® VI

Model		Description	Price
	4 PULL	Non-Detectored Pull Side Mounting	\$1,724.00
	4 PUSH	Non-Detectored Push Side Mounting	\$1,724.00

#### Quick Reference Options -----

Prefix		Price
FS	Free Swing Arm (Pull Side Only)	Add \$49.00
DE	Double Egress Arm (Pull Side Only)	Add \$78.00
Suffix		
Torx	Security Screws	Add \$112.00

FS		4 PULL		x 24VDC	x Torx	x RH x 689	
Prefix		Series		Voltage	Options	Hand Finish	
FS DE	Free Swing Arm Double Egress Arm	4 PULL 4 PUSH	Non-Detectored Pull Side Mounting Selective Hold Open Non-Detectored Push Side Mounting Selective Hold Open	24VDC 120VAC	Torx	RH Right LH Left	689 Sprayed Aluminum 690 Sprayed Dark Bronze 691 Sprayed Light Bronze 696 Sprayed Brass BSP Black Suede WSP White Suede

#### **CHECKMATE® 99 -----**

Model	Description	Price	
	99-726	Non-Detectored Push Side Mounting	\$624.00
	99-926	Non-Detectored Pull Side Mounting	\$624.00

99-726 Series	x 24VDC Voltage	x 689 Finish
99-726 Non-Detectored Push Side Mounting	24VAC/DC	689 Sprayed Aluminum
99-926 Non-Detectored Pull Side Mounting	120VAC	690 Sprayed Dark Bronze
		691 Sprayed Light Bronze
		696 Sprayed Brass
		BSP Black Suede
		WSP White Suede





### Parts Price List

USA and Canada Prices Effective March 16, 2020

# **Table of Contents Parts**

# **RIXSON**

Contents Page	•
Finishes145	
Heavy Duty Floor Closers	
Shallow Depth Floor Closers	
Specialty Closers	
Overhead Concealed Closers	
Pivots and Pivot Sets. 183  Top Pivots Intermediate Pivots Pocket Pivots Offset Hung Sets Center Hung Sets	
Checkmate® Stops & Holders	
Electromagnetic Door Holder/Releases195	
Electrified Closer/Holders	

### Finish Symbol Designations -----

BHMA**	US	DESCRIPTION
600   674	Р	PRIME COAT
605* / 632	3	BRIGHT BRASS
606 / 633	4	SATIN BRASS
611 / 637	9	BRIGHT BRONZE
612 / 639	10	SATIN BRONZE
613 / 640	10B	DARK BRONZE
613E / 640E	10BE	DARK OXIDIZED SATIN BRONZE - EQUIVALENT
618	14	BRIGHT NICKEL
619	15	SATIN NICKEL
622   693   BSP	19	BLACK SUEDE POWDER COAT
625 / 651	26	BRIGHT CHROME
626   652	26D	SATIN CHROME
629*	32	BRIGHT STAINLESS
630*	32D	SATIN STAINLESS
689		SPRAYED ALUMINUM
690		SPRAYED DARK BRONZE
691		SPRAYED LIGHT BRONZE
696		SPRAYED BRASS
WSP		WHITE SUEDE

#### Blackened or hammered finishes are not available.

For any other finishes not listed, contact pricing department, 800-457-5670.

- \* Patch fittings are available in these finishes only.
- \*\* BHMA numbers are assigned by base metals on which finish is being applied. For more information see ANSI A156.18. Appearance should closely match old US numbers.

For finish availability see product "how to order" pages.

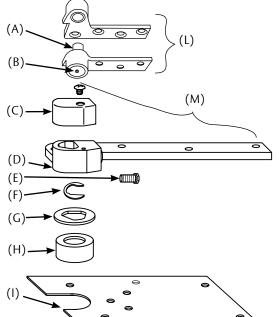
### **Heavy-Duty Floor Closers Parts Drawings**

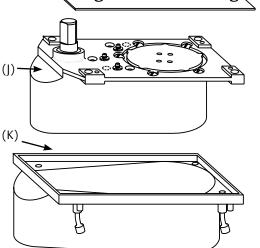
#### Model 27 ■

Right Hand Shown 3/4" Offset

(A) Pivot Stud 181770-ASY	\$8.80
(B) Hex Cap 181778-*	\$9.20
(C) Arm Cap & Screw 012142R*AS (RH, BRS) 012142L*AS (LH, BRS) 012144R*AS (RH, SS) 012144L*AS (LH, SS)	\$53.80
(D) 3/4" Offset Arm x Locking Screw 275177 (RH) 275176 (LH)	\$107.00
(E) Arm Locking Screw Only 88905-PKG (5) (F) Arm Shims 275065-PKG (5)	\$40.30
(G) Arm Bearing Washer 275062-PKG (5)	\$21.30
(H) Spindle Shoulder Collar 259000-*	\$35.50

For 27 x 1-1/2" Offset	
1-1/2" Offset Top Pivot 180 x 1-1/2" F180 x 1-1/2" Fire Rated 180 x 20 x 1-1/2 20 Minute	See Page 85
1-1/2" Offset Arm x Locking Screw 275167-*	\$167.00
1-1/2" Bottom Arm Package 252060R* 252060L*	See Page 85





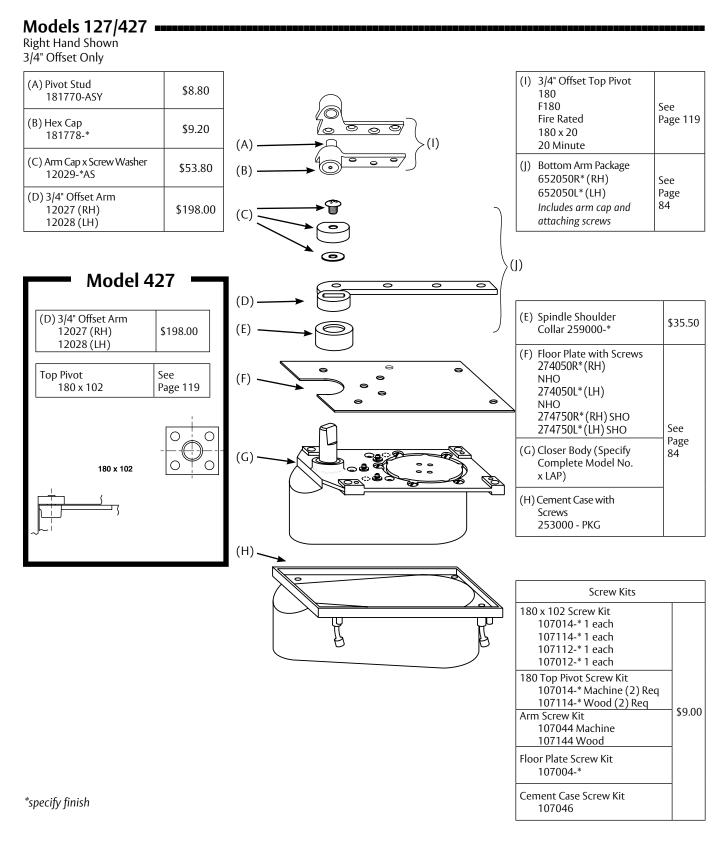
(L) 3/4" Offset Top Pivot Assembly 180 (standard) F180 Fire Rated 180-20 (20 minutes)	See Page 119
(M) Bottom Arm Package 252050R* (RH) 252050L* (LH) Package includes: arm locking screw, arm cap and screw, spindle shoulder collar and attaching screws.	
(I) Floor Plate x Screws 274050R* (RH) NHO/AHO 274050L* (LH) NHO/AHO 274750R* (RH) SHO 274750L* (LH) SHO	See Page 84
(J) Closer Body LAP Specify Complete Model	

Screw Kits	
180 Top Pivot Screw Kit 107014-* Machine (2) Req 107114-* Wood (2) Req Arm Screw Kit 107044 Machine 107144 Wood	\$9.00
Floor Plate Screw Kit 107004 -*	\$3.00
Cement Case Screw Kit 107046	

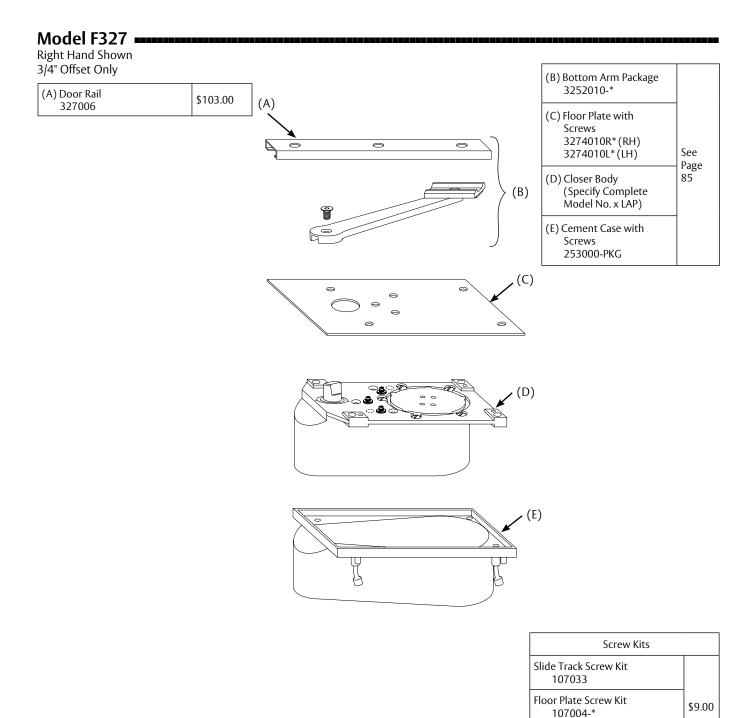
(K) Cement Case x Screws 253000-PKG

\*specify finish

### Heavy-Duty Floor Closers Parts Drawings



### Heavy-Duty Floor Closers Parts Drawings



\*specify finish

Cement Case Screw Kit 107046

### Heavy-Duty Floor Closers Parts Drawings

Model L27 Right Hand Shown For L27 x 3/4" Offset 3/4" Offset Only 0 (L) 3/4" Offset Top Pivot F180 (L) (A) Pivot Stud FL180 See \$8.80 181770-ASY Fire Rated Page 119 (B) L180 x 20 20 Minute (B) Hex Cap (M) Bottom Arm Package 1-3/4" Door \$9.20 181778-\* 252051R\* (RH) 252051L\* (LH) (C) Arm Cap & Screw 2" Door 252052R\* (RH) 252052L\* (LH) 012142R\*AS (RH, BRS) 012142L\*AS (LH, BRS) \$53.80 (D) 2-1/4" Door 252053R\* (RH) 252053L\* (LH) **(E)** 012144R\*AS (RH, SS) (M) 012144L\*AS (LH, SS) 2-1/2" Door 252054R\* (RH) 252054L\* (LH) (D) Arm x Locking Screw 1-3/4" Door \$201.90 18550-Asy (RH) 3" Door 18650-Asy (LH) 252055R\*(RH) 252055L\*(LH) (D) Arm x Locking Screw Package includes: arm, arm 2" Door locking screw, arm cap and 18551-Asy (RH) screw, shoulder collar and See 18651-Asy (LH) attaching screws. Page 86 (D) Arm x Locking Screw (H) Floor Plate with Screws 2-1/4" Door 274050R\*(RH) 18552-Asy (RH) 18652-Asy (LH) NHO \$445.90 274050L\*(LH) (D) Arm x Locking Screw NHO 2-1/2" Door 274750R\*(RH)SHO 18553-Asy (RH) 274750L\* (LH) SHO 18653-Asy (LH) (I) Closer Body (Specify (D) Arm x Locking Screw Complete Model No. 3" Door x LAP) includes 18554-Asy (RH) 41204- PKG 18654-Asy (LH) (E) Arm Locking Screw Only (J) Cement Case with \$40.30 Screws 88905-PKG (5) 253001 (F) Spindle Shoulder Collar \$103.00 259500-\* Screw Kits (G) Heavy-Duty Thrust L180 Screw Kit Bearing 107016-\* Machine (2) Req \$10.20 \$114.00 41204-PKG (includes 107116-\* Wood (2) Req 41207N spacer) Arm Screw Kit 107048 Machine 107144 Wood Floor Plate Screw Kit \$9.00 107004-\* Cement Case Screw Kit 107046

\*specify finish

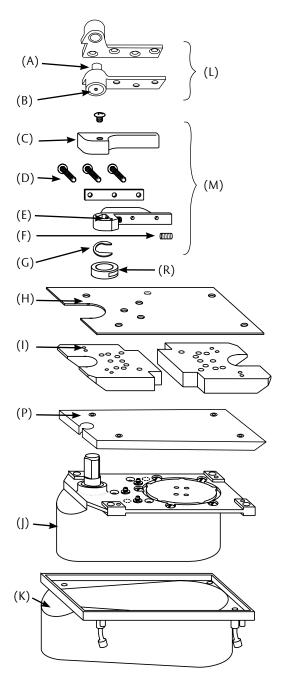
Norton and Rixson are brands associated with ASSA ABLOY Accessories and Door Controls Group, Inc., an ASSA ABLOY Group company,

### **Heavy-Duty Floor Closers Parts Drawings**

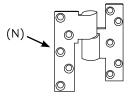
# Model Q27/QT27 ■ Right Hand Shown

3/4" Offset Only

,	
(A) Pivot Stud 181770-ASY	\$8.80
(B) Hex Cap 181778-*	\$9.20
(C) Arm Cap & Screw 73035R*AS (RH) 73035L*AS (LH)	\$53.80
(D) Arm Mounting Screws and Plate 73014-*	\$9.00
(E) Removable Arm 73001R-ASY (RH) 73001R-ASY (RH)	\$203.00
(F) Arm Locking Screw Only - 88905-PKG (5)	\$40.30
(G) Arm Washer/Shim Package - 275179 Includes 275065 and 275178 Torque Washer	\$41.20
(I) Q27 Styrofoam Filler 73009	\$43.20
(P) QT Styrofoam Filler 73017	\$9.00
(R) Spindle Shoulder Collar 259000-*	\$35.50



For Q27/QT27 x 3/4" Offset	t
(L) 3/4" Offset Top Pivot 180 F180 Fire Rated 180 x 20 20 Minute	See Page 119
(M) Bottom Arm Package 222050R* (RH) 222050L* (LH) Package includes: arm, arm locking screw, arm cap and screw, arm mounting plate, shoulder collar and attaching screws	See Page 87
3/4" Offset Intermediate Pivot M19 FM19 M19-20	See Page 120
(N) M19 Intermediate Pivot Screw Kit 107015-* Machine (2 Req) 107115-* Wood (2 Req)	\$9.00



Intermediate Pivot

(H) Q Floor Plate with Screws 294050R* (RH) NHO 294050L* (LH) NHO 294750R* (RH) SHO 294750L* (LH) SHO	See Page 87
(J) Closer Body (Specify Complete Model No. x LAP)	
(K) Cement Case with Screws 253000-PKG	

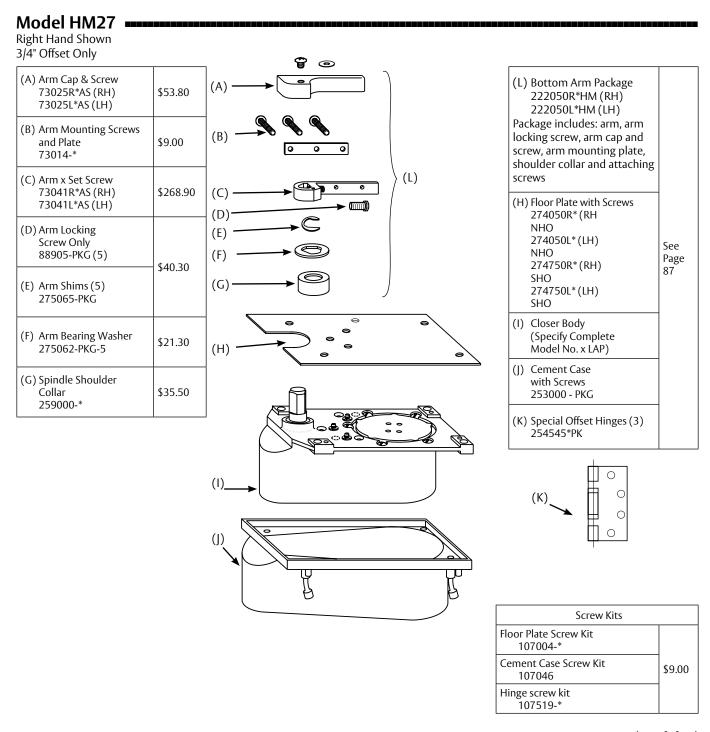
Screw Kits	
180 Screw Kit 107014-* Machine (2) Req 107114-* Wood (2) Req	
Q Floor Plate Screw Kit 107010-*	\$9.00
Cement Case Screw Kit 107046	

\*specify finish



USA & Canada Prices Effective May 1, 2021

# Heavy-Duty Floor Closers Parts Drawings

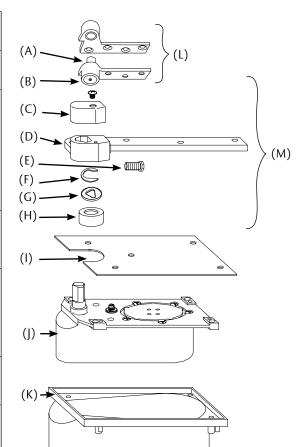


### **Medium-Weight Floor Closers Parts Drawings**

#### Model 20 ■

Right Hand Shown 3/4" Offset Only

(A) Pivot Stud 181770-ASY	\$8.80
(B) Hex Cap 181778-*	\$9.20
(C) Arm Cap & Screw 012142R*AS (RH, BRS) 012142L*AS (LH, BRS) 012144R*AS (RH, SS) 012144L*AS (LH, SS)	\$53.80
(D) 3/4" Offset Arm x Locking Screw 275177 (RH) 275176 (LH)	\$107.00
(E) Arm Locking Screw Only 88905-PKG (5)	\$40.30
(F) Arm Shims 275065-PKG (5)	
(G) Arm Bearing Washer 275062-PKG (5)	\$21.30
(H) Spindle Shoulder Collar 259000-*	\$35.50



(L) 3/4" Offset Top Pivot 180 FL180 Fire Rated 180 - 20 20 Minute	See Page 119
(M)Bottom Arm Package 252050R* (RH) 252050L* (LH) Package includes: arm, arm locking screw,arm cap and screw, shoulder collar and attaching screws.	
(I) Floor Plate with Screws 204050-*	See Page 88
(J) Closer Body (Specify Complete Model No. x LAP)	
(K) Cement Case with Screws	

203000

Screw Kits	
180 Screw Kit 107014-* Machine (2) Req 107114-* Wood (2) Req	
Arm Screw Kit 107044-* Machine (2) Req 107144-* Wood (2) Req	\$9.00
Floor Plate Screw Kit 107004-*	
Cement Case Screw Kit 107046	

# Heavy-Duty Floor Closers Parts Drawings

#### Model 28 -----

(A) Jamb Portion 3065	\$132.00	(A) See Page 123	
(B) Finish Plate 012202-*PK(BRS) 012204-*PK(SS)	\$53.80	(B) (C) (C)	
(C) Door Portion 30243	\$132.00	(D) W28 Wood Door Plate & Shim Pkg (includes 46145 & 46445)	\$84.0
(E) Arm Plate Shims (.062) 46045-PKG (5) Arm Plate Shims (.187) 46145-PKG (5)	\$30.60	107066  Wood Door Arm Parkara	
(F) Arm Plate & Stud Assy 46445		(D, E, F, J) 282126	\$177
(G) Arm Spindle Screw 01244010-PKG (5)	\$15.10		
(H) Arm Spindle Washer 01030-PKG (5)	\$25.90	(P) (P) Bottom arm package 282026-* includes E-L and attaching screws	See Page
(I) Arm Set Screw Only 26087-PKG (5)	\$22.90	$(K) \longrightarrow \emptyset$	
(J) Arm & Arm Set Screw 282026	\$82.00		
(K) Arm Alignment Screw & Washer (2) of each 107032-*	\$39.10		
(L) Arm Spindle Collar included in arm package) 259000-*	\$35.50	(N) 554 Concealed A	rm
		Package 282554 Includes	1070
		See Page 89	>
		(O) (M)Floor Plate with	
Screw Kits		Screws	
340 Screw Kit 107329 Machine & Wood		NHO 284020R*(RH) 284020L*(LH)	
Arm Screw Kit 107048 Machine 107144 Wood		SHO 284720R*(RH) 284720L*(LH) See Page	e 89
554 Arm Screw Kit 107064	\$9.00	(N) Closer Body (Specify Complete	
Floor Plate Screw Kit 107004-*		Model No. x LAP)  (O) Cement Case	
Cement Case Screw Kit 107046		with Screws 253000-PKG	

\*specify finish

#### USA & Canada Prices Effective May 1, 2021

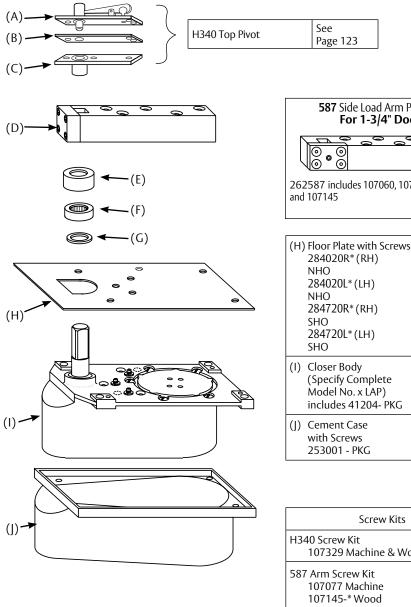
# **Heavy-Duty Floor Closers Parts Drawings**

See

Page 123

#### Model H28 ■

(A) Jamb Portion 308548	\$460.00
(B) Finish Plate 012202-*PK (BRS) 012204-*PK (SS)	\$53.80
(C) Door Portion 30141	\$460.00
(D) Standard End Load Arm Package (minimum 2" door thickness) 262022 includes 107060, 107045, and 107145	See Page 90
(E) Arm Spindle Collar 259500-*	\$103.00
(F) Heavy-Duty Thrust Bearing 41204-PKG	\$114.00
(G) Arm Shim Kit 107060	\$12.40



<b>587</b> Side Load Arm Package				
For 1-3/4" Door				
,				
	9			
<u> </u>				
262507:     107060 1070	<b></b>			
262587 includes 107060, 1070	11,			
and 107145				
	See Page 90			

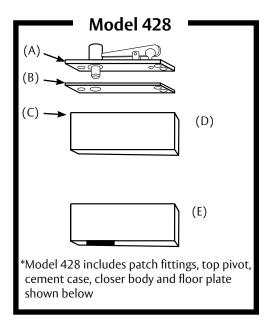
(11)	284020R* (RH) NHO 284020L* (LH) NHO	
	284720R* (RH) SHO 284720L* (LH) SHO	See Page
(I)	Closer Body (Specify Complete Model No. x LAP) includes 41204- PKG	90
(J)	Cement Case with Screws 253001 - PKG	

Screw Kits		
H340 Screw Kit 107329 Machine & Wood	\$9.00	
587 Arm Screw Kit 107077 Machine 107145-* Wood	\$14.70 \$9.00	
Arm Screw Kit 107045 Machine 107145 Wood		
Floor Plate Screw Kit 107004-*	\$9.00	
Cement Case Screw Kit 107046		

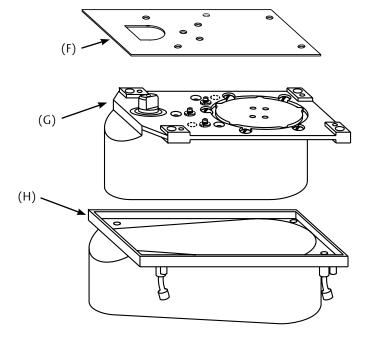
### Heavy-Duty Floor Closers Parts Drawings

### Model 328/428

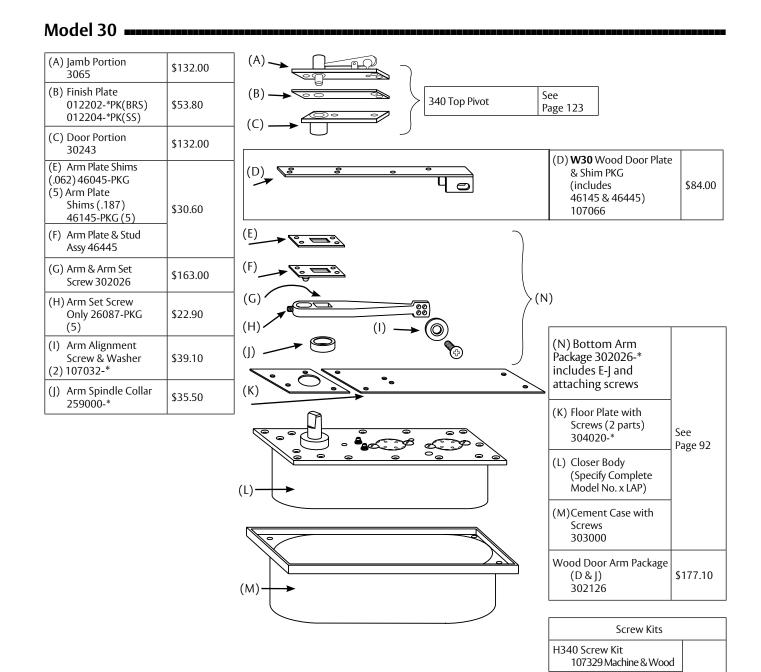
(A) Jamb Portion 42801	\$132.00
(B) Finish Plate 012202-*PK (BRS) 012204-*PK (SS)	\$53.80
(C) Door Portion 7495 - *	\$188.00
Bottom Insert Pivot 74101	- \$50.60
Top Pivot Insert 74102	00.00



(D) Top Patch 7494-* PK (includes items C & K)	
(E) Bottom Patch 7495-* PK (includes items C & J)	
(F) Floor Plate with Screws NHO - 284020R* (RH) 284020L* (LH) SHO- 284720R* (RH) 284720L* (LH)	See Page 91
(G) Closer Body (Specify Complete Model No. x LAP)	
(H)253000-PKG Cement Case with Screws	



### Heavy-Duty Floor Closers Parts Drawings



\*specify finish

\$9.00

Arm Screw Kit

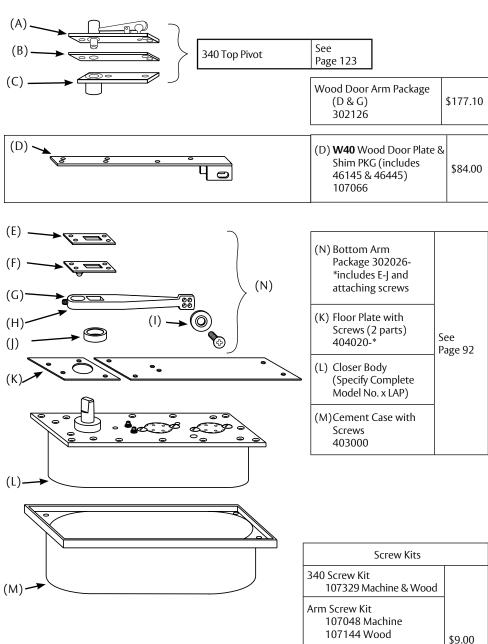
107048 Machine 107144 Wood

Floor Plate Screw Kit (2 required) 107004-\* Cement Case Screw Kit 107014

### Heavy-Duty Floor Closers Parts Drawings

#### Model 40 -----

(A) Jamb Portion 3065	\$132.00	(A)
(B) Finish Plate 012202-*PK (BRS) 012204-*PK (SS)	\$53.80	(B) ——
(C) Door Portion 30243	\$132.00	
(E) Arm Plate Shims (.062) 46045-PKG (5)		(D) 🛰
(E) Arm Plate Shims (.187) 46145-PKG (5)	\$30.60	
(F) Arm Plate & Stud Assy 46445		
(G) Arm & Arm Set Screw 302026	\$163.00	(E) —
(H) Arm Set Screw Only 26087-PKG (5)	\$22.90	(F) —
(I) Arm Alignment Screw & Washer (2)107032-*	\$39.10	(G)————————————————————————————————————
(J) Arm Spindle Collar 259000	\$35.50	(J) —

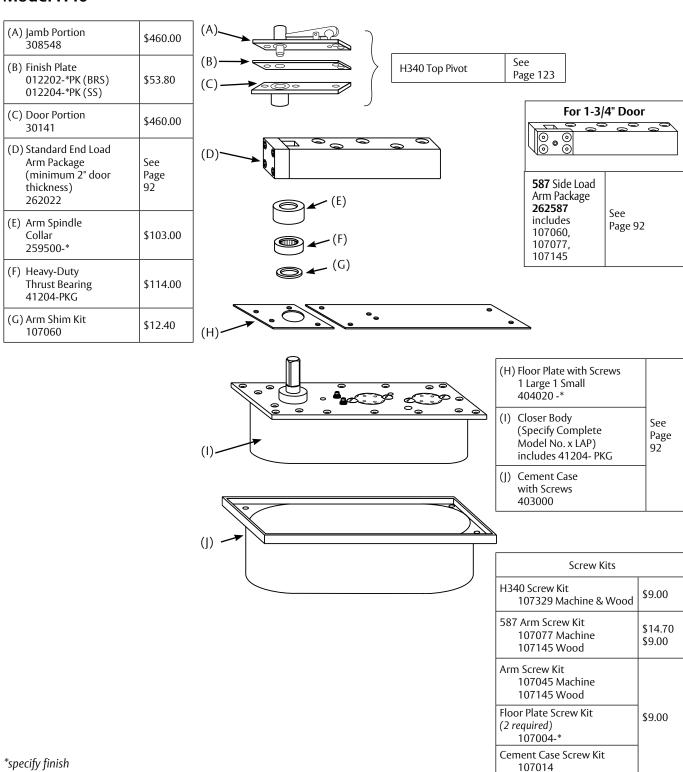


\*specify finish

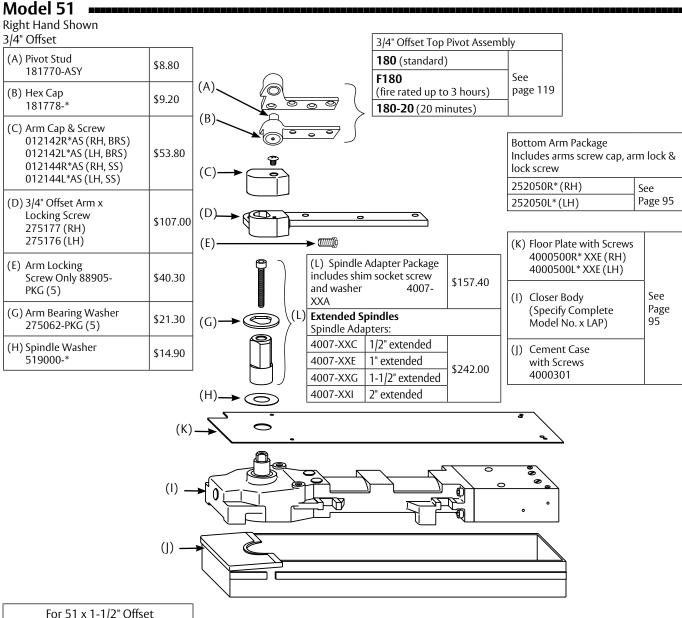
Floor Plate Screw Kit (2 required) 107004-\* Cement Case Screw Kit 107014

### **Heavy-Duty Floor Closers Parts Drawings**

### Model H40 •



### Shallow Depth Floor Closers Parts Drawings



For 51 x 1-1/2" Offset	
180x1-1/2" (standard) F180x1-1/2" (fire rated up to 3 hours) 180-20x1-1/2" (20 minutes)	See Page 119
1-1/2" Offset Arm x Locking Screw 275167-*	\$167.00
1-1/2" Offset Bottom Arm pkg 252060-*	See Page 96

	Screw Kits		
	180 Screw Kit 107014 Machine(2) Req 107114 Wood (2) Req		
	Arm Screw Kit 107044 Machine 107144 Wood	\$9.00	
	Floor Plate Screw Kit 107004-*		
1	Cement Case Screw Kit 107075		

USA & Canada Prices Effective May 1, 2021

#### Model F5300 & F5310 -----

(A) Door Rail 327006	\$103.00	(A)	(B) Bottom Arm Package 3252010-*	
(C) Spindle Washer 539000-*	\$15.10	(B)	(D) Floor Plate with Screws 4000600-*XXA 4000600-*XXE ("BC")	
			(E) Closer Body (specify complete model no. x LAP)	See Page 96
		(C) (D)	(F) Cement Case with Screws 4000301	
		0.		•
		(E) (F)		

Spindle Adapter Package includes socket screw				
Extended Spindle Adapters				
4009-*XXC	1/2" extended			
4009-*XXE	1" extended	¢242.00		
4009-*XXG	1-1/2" extended	\$242.00		
4009-*XXI	2" extended			

Screw Kits	
Floor Plate Screw Kit 107004-*	
Cement Case Screw Kit 107075	\$9.00
Slide Track Screw Kit 107033	

See

Page

119

See Page 97

\$242.00

\$242.00

### **Shallow Depth Floor Closers Parts Drawings**

(L) 3/4" Offset Top Pivot

180

FL180

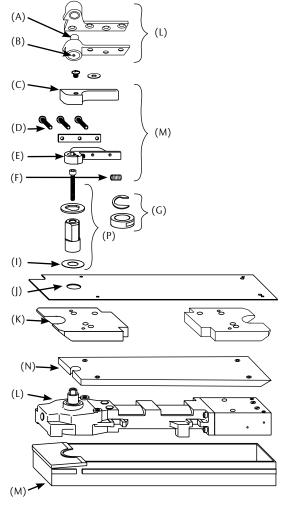
Fire Rated

180 - 20 20 Minute

# Model Q51/QT51 Right Hand Shown

3/4" Offset

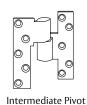
(A) Pivot Stud 181770-ASY	\$8.80
(B) Hex Cap 181778-*	\$9.20
(C) Arm Cap & Screw 73035R*AS (RH, BRS) 73035L*AS (LH, BRS)	\$53.80
(D) Q/QT27 Arm Mounting Screws & Plate 73014-*	\$9.00
(E) Removable Arm 73001R-ASY (RH) 73001L-ASY (LH)	\$203.00
(F) Arm Locking Screw Only 88905-PKG (5)	
(G) Arm Washer and Shim PKG 275179 (includes Shim 275065 and 275178 Torque Washer)	\$40.30
(I) Spindle Washer 519000-X	\$14.90



	(M)Bottom Arm Package 222050R* (RH) 222050L* (LH)		
	(P) Spindle Adapter Package includes shims & washer 4007-XXC		
	<b>Extended Sp</b> i Spindle Adap		
	4007-XXF	1/2" extende	
	4007-XXH	1" extended	
	4000501 (RH) 40005011 (LH), "BC" 40005011 (RH, "BC") 4000501 (LH, "BC") 4000501 (RH, "DA"	*XXE ) ) **XXE ) L*XXE ) R*XXI ) ) L*XXI	
•	(K) Q51 Styrofoam Filler		

]	(J) Floor Plate w/Screws 4000501R* XXA (RH) 4000501L* XXE (LH), "BC") 4000501R* XXE (RH, "BC") 4000501L* XXE (LH, "BC") 4000501R* XXI (RH, "DA") 4000501L* XXI (LH, "DA")	See Page 97
Ľ	(K) Q51 Styrofoam Filler 4000-023	\$78.00
(	(N) QT51 Styrofoam Filler 4000-019	
(	(L) Closer Body (Specify complete model no. x LAP)	See
(	(M)Cement Case w/Screws 4000301	Page 97

1/2" extended



3/4" Offset	
Intermediate Pivot (1)	
M19	See
FM19	Page
Fire Rated	120
M19-20	
20 Minute	

Screw Kits		
180 Screw Kit 107014 Machine(2) Req 107114 Wood (2) Req		
Q Floor Plate Screw Kit 107010-*		
Cement Case Screw Kit 107075	\$9.00	
M19 Intermediate Pivot Screw Kit		
107015 Machine (2) Req 107115 Wood (2) Req		

\*specify finish

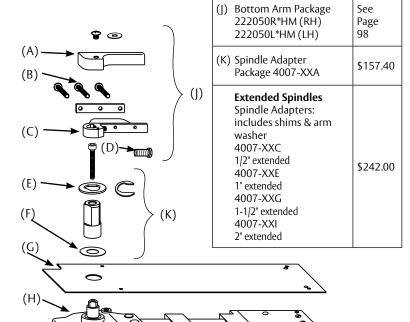
### **ASSA ABLOY**

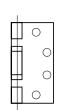
USA & Canada Prices Effective May 1, 2021 Norton and Rixson are brands associated with ASSA ABLOY Accessories and Door Controls Group, Inc., an ASSA ABLOY Group company.

#### Model HM51

Right Hand Shown 3/4" Offset Only

(A) Arm Cap & Screw 73025R*AS (RH) 73025L*AS (LH)	\$53.80
(B) HM51 Arm Mounting Screws & Plate 73014-*	\$9.00
(C) Arm Cap & Screw 73041R*AS (RH) 73041L*AS (LH)	\$268.90
(D) Arm Locking Screw Only 88905 - (5)	\$40.30
(E) Arm Bearing Washer 275062-PKG (5)	
(F) Spindle Washer 519000-*	\$14.90





(1)

Special Offset Hinges (3)	
254545R*PK (RH)	See
254545L*PK (LH)	Page 98

(G) Floor Plate w/Screws 4000500R\* XXE (RH) 4000501L\* XXE (LH) 4000501R\* XXE (RH, "BC") 4000501L\* XXE (LH, "BC") 4000501R\* XXI (RH, "DA") 4000501L\* XXI (LH, "DA")

See Page 98

(H) Closer Body (Specify complete model no. x LAP)

(I) Cement case with screws 4000301

Screw Kits	
Floor Plate Screw Kit 107004-*	
Cement Case Screw Kit 107075	\$9.00
Hinge screw kit 107519-*	

USA & Canada Prices Effective May 1, 2021



# **Shallow Depth Floor Closers Parts Drawings**

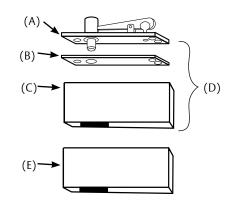
#### Model 50 & 5020 ---

(A) Jamb Portion 3065	\$132.00	(A) See  340 Top Pivot  See	
(B) Finish Plate 012202-*PK(BRS) 012204-*PK(SS)	\$53.80	(C) Page 123 (L)	0 0
(C) Door Portion 30243	\$132.00	(L) 554 Concealed Arm Package	See
(D) W28 Wood Door Plate/Shim Pkg (includes 46145 & 46445) 107066 Wood door arm pkg. 282126	\$84.00		Page 99
(E) Arm Plate Shims (.062) 46045-PKG (5) Arm Plate Shims (.187) 46145-PKG (5)	\$30.60	(H) (I) (N) Closer Body (Specify Complete Model No. x LAP) (O) Cement Case with	See Page 99 or 100
(F) Arm Plate & Stud Assy 46445		Screws 4000301	
(G) Arm & Arm Set Screw 282026	\$82.00	(E-I) Bottom Arm Package 282126	\$177.10
(H) Arm Set Screw Only 26087-PKG (5)	\$22.90		
(I) Arm Alignment Screw & Washer (107032 -*)	\$39.10		
(J) Spindle Adapter Package 4010-XXA	\$190.20		
<b>Extended Spindles</b> Spindle Adapters			
4010-XXC 1/2" extended		(0)	
4010-XXE 1" extended	\$272.00	Screw Kits	
4010-XXG 1-1/2" extended	\$212.00	554 Arm Screw Kit	1
4010-XXI 2" extended		107064	
(K) Spindle Washer 519000-*	\$14.90	Floor Plate Screw Kit 107004-*	
		Cement Case Screw Kit 107075	
		340 Screw Kit 107329 Machine & Wood	\$9.00
		Arm Screw Kit 107048 Machine 107144 Wood	

#### Model 5040

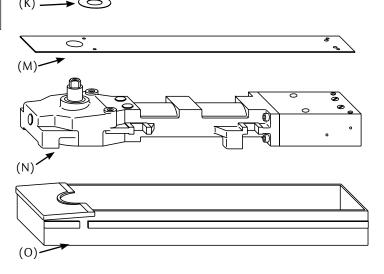
Right Hand Shown 3/4" Offset

(A) Jamb Portion 42801	\$132.00
(B) Finish Plate 012202-*PK (BRS) 012204-*PK (SS)	\$53.80
(C) Patch Filling 7495-*	\$188.00
Bottom Pivot Insert 74101	\$50.60
Top Pivot Insert 74102	00.00



(D) Top Patch 7494* PK	
(M)Floor Plate with Screws 4000600-*XXE BC") 4000600-*XXI("DA")	
(N) Closer Body (Specify Complete Model No. x LAP)	See Page 100
(O) Cement Case with Screws 4000301	
(E) Bottom Patch 7495-*PK (includes items C & J)	

(K) *Spindle washer 519000-*	\$14.90
washer	\$14.90

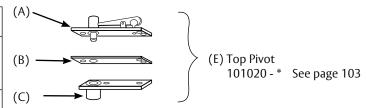


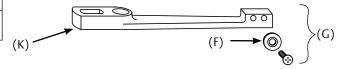
Screw Kits	
Floor Plate Screw Kit 107004-*	
Cement Case Screw Kit 107075	\$9.00
340 Screw Kit 107329 Machine & Wood	

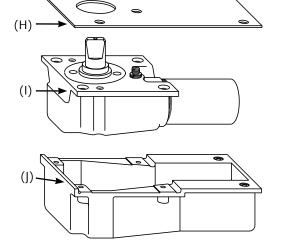
# SPECIALTY CLOSERS Parts Drawings

### Model 10, PH10, 12, PH12, 15, 16 Duo-Chek®

(A) Jamb Portion 3065	\$132.00
(B) Finish Plate 012202-*PK(BRS) 012204-*PK(SS)	\$53.80
(C) Door Portion 12716	\$135.00
(F) Alignment Screws & Washers 107032 - *	\$39.10
(K) 1004 Duo Arm	\$107.00







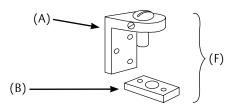
(G) Arm Package 102026 - * (includes K & F and attaching screws.)	See Page 103
(H) Floor Plate with Screws 104020 - *	
(I) Closer Body (Specify Complete Model No. x LAP)	
(J) Cement Case with Screws103000	

Screw Kits	
Top Pivot Screw Kit 107329	\$9.00
Arm Screw Kit 107054	\$10.60
Floor Plate Screw Kit 107004-*	\$9.00

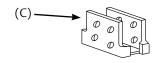
# SPECIALTY CLOSERS Parts Drawings

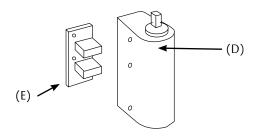
### Model 354 -----

(A) Jamb Portion 01960-*AS	\$208.00
(B) Gate Portion 35064-*AS	\$62.60
(E) Bracket 3549000-* Includes Closer Mtg. Screw Kit	\$111.00



(F) Top Pivot Package 3541020-*	
(C) Arm with Screws 3542026-*	See
(D) Closer Body X03540370-* Includes Bracket	Page 103



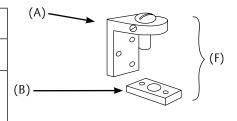


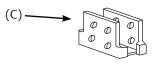
Screw Kits	
Top Pivot Screw Kit 107017-*	\$10.20
Closer Mtg. Screw Kit 107350	\$7.80

\*specify finish - sprayed finishes only

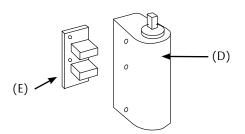
### Model 355

(A) Jamb Portion 0490-*AS	\$208.00
(B) Gate Portion 35064-*AS	\$62.60
(E) Bracket 3549000-* Includes Closer Mtg. Screw Kit	\$111.00





(F) Top Pivot Package 3551020-*	
(C) Arm with Screws 3542026-*	See Page 103
(D) Closer Body X03540370-* Includes Bracket	



Screw Kits	
Top Pivot Screw Kit 107017	\$10.20
Closer Mtg. Screw Kit 107350	\$7.80

\*specify finish

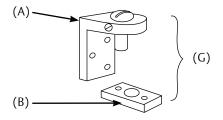
USA & Canada Prices Effective May 1, 2021

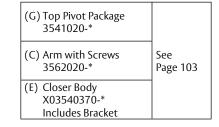


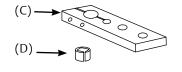
# SPECIALTY CLOSERS Parts Drawings

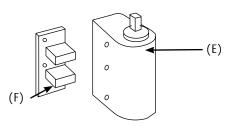
#### Model 356 -----

(A) Jamb Portion 01960-*AS	\$208.00
(B) Gate Portion 35064-*AS	\$62.60
(D) Bushing Only (included in arm package) 35051	\$32.10
(F) Bracket 3549000-* Includes Closer Mtg. Screw Kit	\$111.00









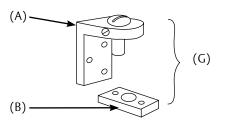
Screw Kits	
Top Pivot Screw Kit 107017 -*	\$10.20
Arm Screw Kit 107359	\$7.80
Closer Mtg. Screw Kit 107350	\$1.80

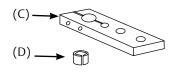
\*specify finish - sprayed finishes only

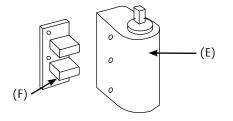
#### Model 357 -----

(A) Jamb Portion 0490-*AS	\$208.00
(B) Gate Portion 35064-*AS	\$62.60
(D) Bushing Only (included in arm package) 35051	\$32.10
(F) Bracket 3549000-* Includes Closer Mtg Screw Kit	\$111.00

Top Pivot Screw Kit 107017-*	\$10.20
Arm Screw Kit 107359	
Closer Mtg. Screw Kit 107350	\$7.80







(G) Top Pivot Package 3551020-*	
(C) Arm with Screws 3562020-*	See Page 103

(E) Closer Body X03540370-\* Includes Bracket

\*specify finish - sprayed finishes only

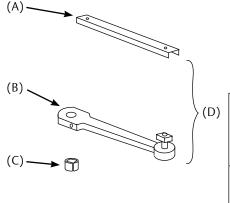
USA & Canada Prices Effective May 1, 2021

### **ASSA ABLOY**

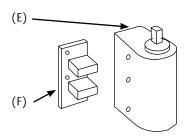
Experience a safer and more open world

### Model 359 ---

(A) Rail 35510-*	\$73.90
(B) Arm with Screw & Bushing 35535-*	\$433.00
(C) Bushing Only (included in arm package) 35051	\$32.10
(F) Bracket 3549000-* Includes Closer Mtg. Screw Kit	\$111.00

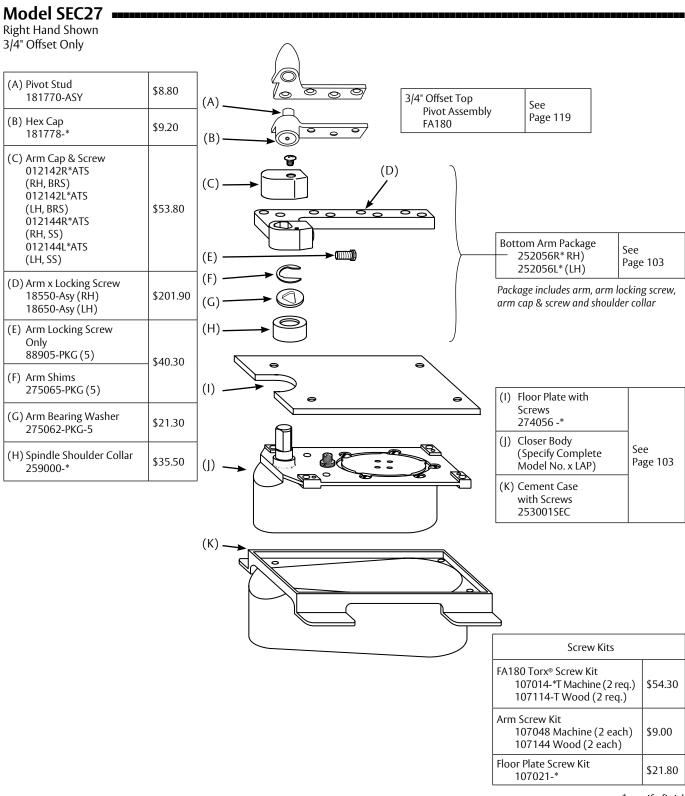


(D) Arm & Rail Package 3592010-* Includes ABC of Attaching Screws	See Page 103
(E) Closer Body X03540370-* Includes Bracket	



Screw Kits	
Arm Screw Kit 107003	\$16.10
Closer Mtg. Screw Kit 107350	\$7.80

### Specialty Floor Closers Parts Drawings



\*specify finish

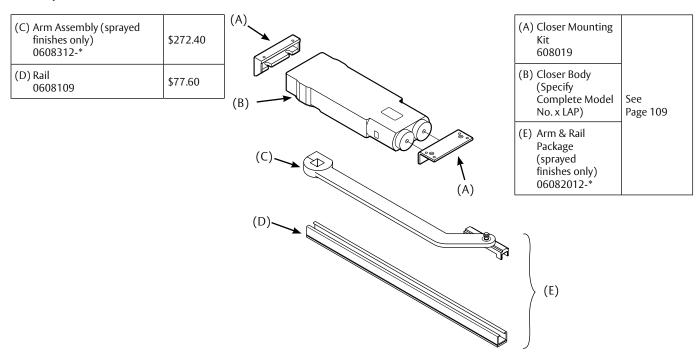
USA & Canada Prices Effective May 1, 2021

# **Specialty Closers Parts Drawings**

1350/1351 Gate Closer <b>=</b>	 	 
No parts available		

### Overhead Concealed Closer Parts Drawings

### 0608/AW0608 -----



Sci	ew Kit
Screw Kit 608064	\$33.20

# Overhead Concealed Closer Parts Drawings

### M0608/MW0608/W0608

(D) Arm Assembly (sprayed finishes only) 0608312-*	\$272.40
(E) Rail 0608109	\$77.60

(A)	(A) Closer Mounting Kit 608049PKG	
	(B) Closer Body (Specify Complete Model No. x LAP)	See
(B) O	(C) Cover Plate 6084000-*	Page 109
	(F) Arm & Rail Package (sprayed finishes only) 06082012-*	
(C)		
(D) °		
(E)		
	) (F)	

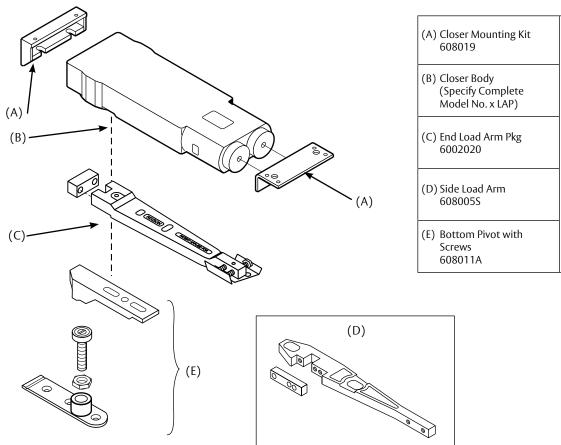
Screw Kits	
Cover Plate Screw Kit 107022-*	\$18.30
Screw Kit 608064	\$33.20

See

Page 110

### Overhead Concealed Closer Parts Drawings

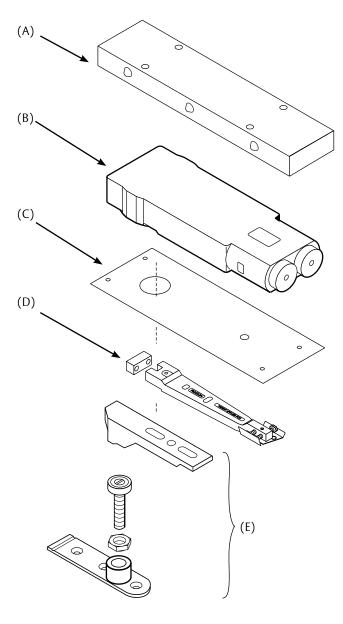
608EL/608SL -----



Screw Kit	
Arm Screw Kit (Includes arm end block) 107065	\$40.30
Bottom Pivot Screw Kit 107143	\$9.00

# Overhead Concealed Closer Parts Drawings

#### M608 -----

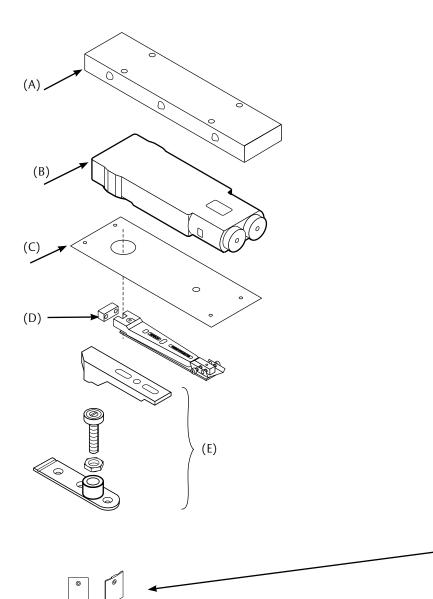


(A) Closer Mounting Kit 608049PKG	
(B) Closer Body (Specify Complete Model No. x LAP)	
(C) Cover Plate 6084000 - *	See Page 110
(D) Arm Package 6002020	
(E) Bottom Pivot 608011A	

Screw Kits	
Arm Screw Kit 107065	\$40.30
Cover Plate Screw Kit 107022-*	\$18.30
Bottom Pivot Screw Kit 107143	\$9.00

# Overhead Concealed Closer Parts Drawings

### MW608/W608 -----

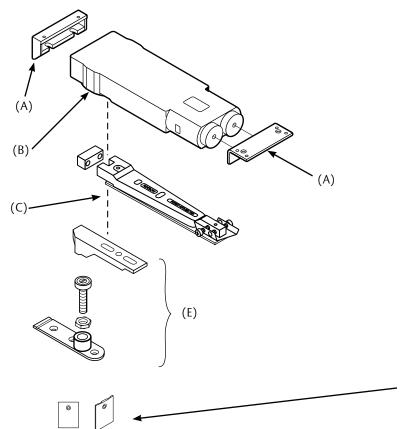


(A) Closer Mounting Kit 608049PKG	See Page 110
(B) Closer Body (Specify Complete Model No. x LAP)	
(C) Cover Plate 6084000 - *	
(D) Arm Package 6002021	
(E) Bottom Pivot 608011A	

Screw Kits	
Bottom Pivot Screw Kit 107143	\$9.00
Arm Screw Kit 107065 Includes arm end block	\$40.30
Cover Plate Screw Kit 107022-*	\$18.30

# Overhead Concealed Closer Parts Drawings

#### AW608 •



(A) Closer Mounting Kit 608019	
(B) Closer Body (Specify Complete Model No. x LAP)	
(C) End Load Arm Pkg 6002021	See Page 108
Side Load Arm 608005S	
(E) Bottom Pivot with Screws 608011A	

Decorative Arm Cap (contains 2 caps) 199	Order Separately See Page 113

Screw Kits	
Arm Screw Kit (Includes arm end block) 107065	\$40.30
Cover Plate Screw Kit 107022	\$18.30
Bottom Pivot Screw Kit 107143	\$9.00

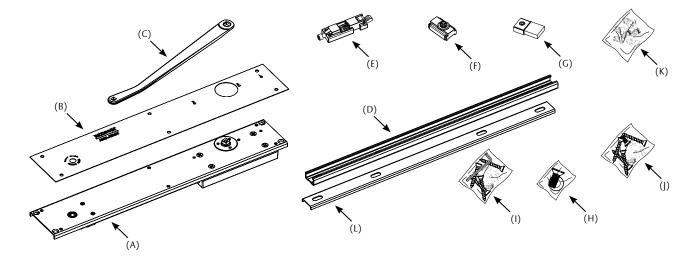
# Overhead Concealed Closer Parts Drawings

#### 91DCP

The packages in this box may use buy program discounts.

Right Hand Arm Package 90237-DCP***PKG (includes 90237, 90283 and 90253)	£202.00
Left Hand Arm Package 90236-DCP***PKG (includes 90236, 90283 and 90253)	\$202.00
Non-Hold Open Track Assembly 90255-ASY (includes 90255, 90242 and 90239)	\$134.00
Hold Open Track Assembly 90254-ASY (includes 90254, 90242 and 90239)	\$162.00

(A) Closer Body (Specify hand, function x LAP)	See Page 112
(B) Cover Plate 90272-*** (LH) 90275-*** (RH)	\$60.00 (painted) \$390.00 (plated)
(C) Arm 90272-*** (LH) 90275-*** (RH)	\$131.00
(D) Track 90239	\$72.00



(E) Hold Open Asembly 90254	\$96.00
(F) Slider 90253	\$71.00
(G) Non-Hold Open Stop Block 90255	\$71.00
(H) Arm Screw Kit 90283-***	\$16.00
(I) Closer Screw Kit 90241-***	\$21.00
(J) Track Screw Kit 90242	\$4.00
(K) Cover Plate Screw Pack 90278-***	\$60.00
(L) Optional Track Spacer for Retrofit Applications 90260	\$25.00

Left hand shown
\*\*\* - specify finish (ex. 689)

Revised June 1, 2020

USA & Canada Prices Effective May 1, 2021

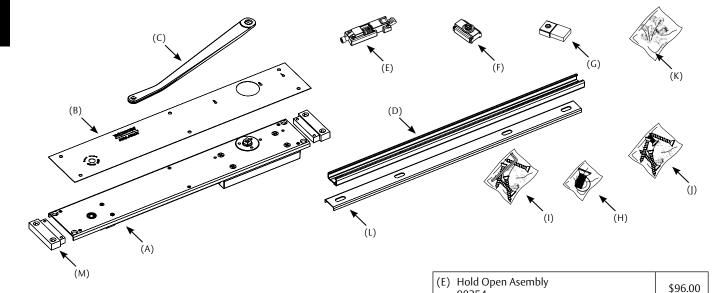
### Overhead Concealed Closer Parts Drawings

#### W91DCP ----

The packages in this box may use buy program discounts.

Right Hand Arm Package 90237-DCP***PKG (includes 90237, 90283 and 90253)	\$202.00
Left Hand Arm Package 90236-DCP***PKG (includes 90236, 90283 and 90253)	
Non-Hold Open Track Assembly 90255-ASY (includes 90255, 90242 and 90239)	\$134.00
Hold Open Track Assembly 90254-ASY (includes 90254, 90242 and 90239)	\$162.00

(A) Closer Body (Specify hand, function x LAP)	See Page 112	
(B) Cover Plate 90272-*** (LH) 90275-*** (RH)	\$60.00 (painted) \$390.00 (plated)	
(C) Arm 90236-DCP*** (LH) 90237-DCP*** (RH)	\$131.00	
(D) Track 90239	\$72.00	



Left hand shown
\*\*\* - specify finish (ex. 689)

#### USA & Canada Prices Effective May 1, 2021

\$71.00

\$16.00

\$21.00

\$4.00

\$25.00

\$25.00

\$186.00

90254

90255
(H) Arm Screw Kit

90283-\*\*\*
(I) Closer Screw Kit

90241-\*\*\*

(J) Track Screw Kit

(K) Cover Plate Screw Pack

(M) Wood Mounting Clips

(L) Optional Track Spacer for Retrofit

90242

90278

90260

90257-\*\*\*

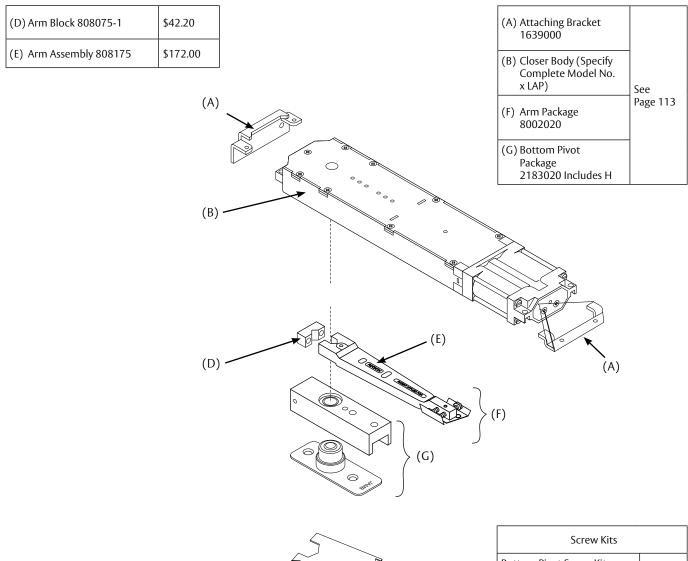
**Applications** 

(G) Non-Hold Open Stop Block

(F) Slider 90253

### Overhead Concealed Closer Parts Drawings

### 700/800 -



(H) Pivot Wrench	\$42.20
218007	

(H)

Screw Kits	
Bottom Pivot Screw Kit 107218	\$9.00
Arm Screw Kit 107055 Includes arm end block	\$55.40
Arm Block Screw 806018-PKG	\$23.90
Cover Plate Screw Kit 107006-*	\$9.00

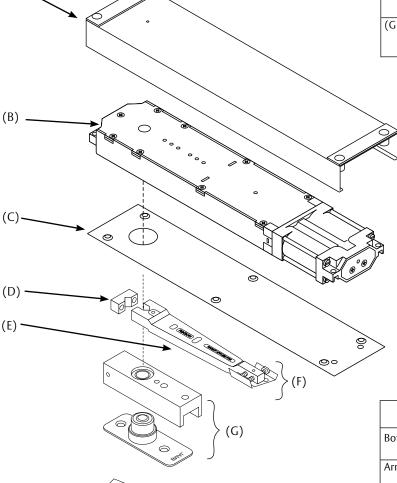
### M700/M800 -----

(D) Arm Block 808075-1	\$42.20
(E) Arm Assembly 808175	\$172.00

- (A) Closer Mounting Channel 1929000
- (B) Closer Body (Specify Complete Model No. x LAP)
- (C) Cover Plate 7004000R\* (RH) 7004000L\* (LH) 800 Series 8004000-\*

See Page 113

- (F) Arm Package 8002020
- (G) Bottom Pivot Package 2183020 Includes H



Screw Kits	
Bottom Pivot Screw Kit 107218	\$9.00
Arm Screw Kit 107055 Includes arm end block	\$55.40
Arm Block Screw 806018-PKG	\$23.90
Cover Plate Screw Kit 107006-*	\$9.00

(H) Pivot Wrench 218007 \$42.20

\*specify finish

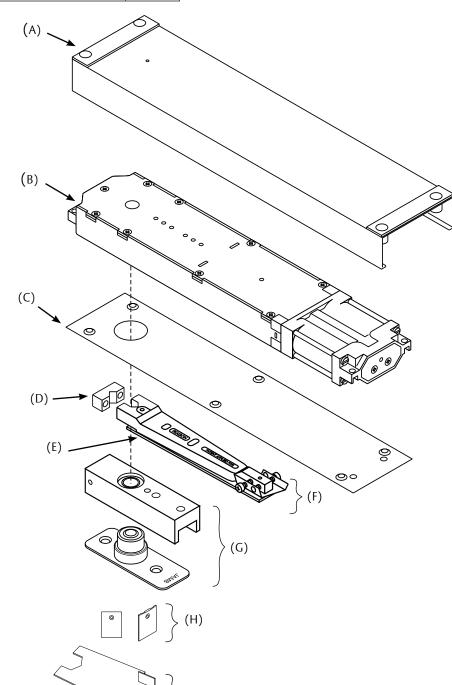
ASSA ABLOY



### Overhead Concealed Closer Parts Drawings

### MW700/MW800

(D) Arm Block 808075-1	\$42.20
(E) Arm Assy 808174	\$160.00



(A) Closer Mounting Channel 1929000	
(B) Closer Body (Specify Complete Model No. x LAP)	
(C) Cover Plate 7004000R* (RH) 7004000L* (LH) 800 Series 8004000-*	See Page 113
(F) Arm Package 8002021	
(G) Bottom Pivot 2183020 Includes I	
(H) Decorative Arm Cap (contains 2 caps) 1990906-* (612 or 627 only)	Order Separately See Page 115

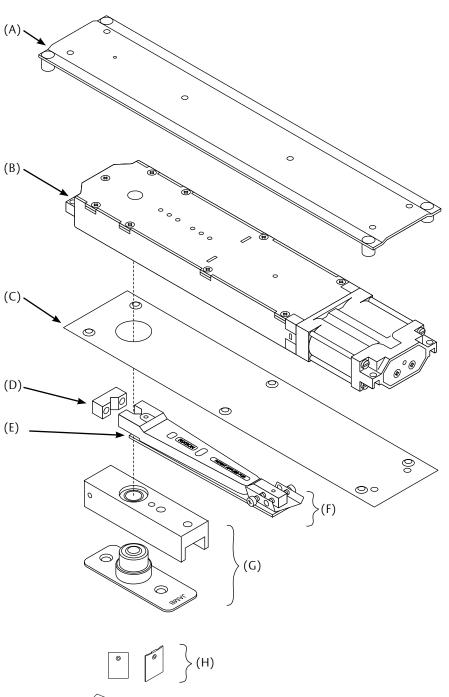
(I) Pivot Wrench 218007	\$42.20
----------------------------	---------

Screw Kits	
Bottom Pivot Screw Kit 107218	\$9.00
Arm Screw Kit 107055 Includes arm end block	\$55.40
Arm Block Screw 806018-PKG	\$23.90
Cover Plate Screw Kit 107006-*	\$9.00

\*specify finish

### **Overhead Concealed Closer Parts Drawings**

### W700/W800



(A) Closer Mounting Plate 1989000	
(B) Closer Body (Specify Complete Model No. x LAP)	See Page 113
(C) Cover Plate 7004000R* (RH) 7004000L* (LH)	
(D) Arm Block 808075-1	\$42.20
(E) Arm Assembly 808174	\$160.00
(F) Arm Package 8002021	See
(G) Bottom Pivot 2183020 (Includes I)	Page 113
(H) Decorative Arm Cap (contains 2 caps) 1990906* (612&627 only)	Order Separately See Page 115

	(1)	Pivot Wrench 218007	\$42.20
ı			

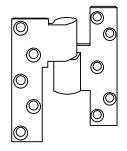
Screw Kits	
Bottom Pivot Screw Kit 107218	\$9.00
Arm Screw Kit 107055 Includes arm end block	\$55.40
Arm Block Screw 806018-PKG	\$23.90
Cover Plate Screw Kit 107006-*	\$9.00

\*specify finish



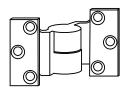
M19, M190, ML19, FA19, 219, 319, FM19, FM190

All Electrified M19 Intermediate Pivots



Model	Description	Price
107015-*	Metal Screws for One Leaf	\$9.00
107115-*	Wood Screws for One Leaf	
181778-*	Hex Cap	\$9.20
219, 319 and 419 Also Use:		
107059-*	Includes Screws and Backplate	\$203.00
	Torx® Available - Suffix "T"	Add \$87.90 to each kit

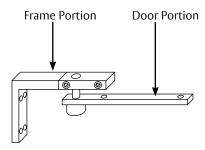
### 119 Intermediate Pivot



Model	Description	Price
107014-*	Metal Screws for One Leaf	£0.00
107114-*	Wood Screws for One Leaf	\$9.00
	Torx® Available - Suffix "T"	Add \$87.90

### Top Pivot and Pocket Pivots Parts Drawings

Angle Pivot-3 ------

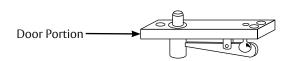


Model	Description	Price
107047*	Includes Screws and Stud	\$117.00
30243	Door Portion	\$132.00
30814**	Frame Portion (handed)	\$424.00

Torx® not available.

Top Pivot 340 x 102 -----





Model	Description	Price
10210 AS	Jamb Portion	\$227.00
3065	Door Portion	\$132.00
107012*	Jamb Portion Screw Kit	\$8.80
107329	Door Potion Screw Kit	\$9.00

Torx® not available.

F519 Pocket Pivot



Model	Description	Price
619005-*	Screw Kit	\$13.10
	Torx® Available	Add \$87.90

\*specify finish



(C) 180 Top Pivot

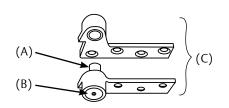
See

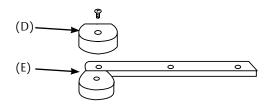
Page 119

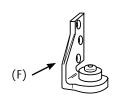
### 117-1/4 Pivot Set **=**

Right Hand Shown 3/4" Offset Only

(A) Pivot Stud 181770-ASY	\$8.80
(B) Hex Cap 181778-*	
(D) Arm Cap and Screw 12029-*AS	\$53.80
(E) Arm LH 11706LASY	£110.00
(E) Arm RH 11705RASY	\$118.00
(F) Floor Portion Assy RH 17406R*AS	\$469.00
(F) Floor Portion Assy LH 17406L*AS	\$409.00







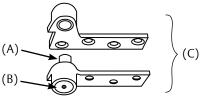
Screw Kits	
180 Screw Kit 107014 - * Machine ( 2 req.) 107114 - * Wood (2 req.)	\$9.00
117-1/4 Screw Kit 117127 - *	\$53.40

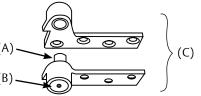
\*specify finish

# 117, F117 Pivot Set Right Hand Shown

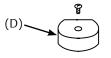
3/4" and 1-1/2" Offset

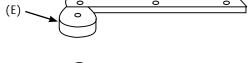
(A) Pivot Stud 181770-ASY	\$8.80
(B) Hex Cap 181778-*	\$9.20
(D) Arm Cap and Screw 12029-*AS	\$53.80
(E) 3/4" Offset Arm LH 11706LASY	\$118.00
(E) 3/4" Offset Arm RH 11705RASY	
(E) 1-1/2" Offset Arm LH 11706L15*	\$225.50
(E) 1-1/2" Offset Arm RH 11705R15*	
(F) 117 Floor Portion Assy 17526-*AS	\$469.00
(F) F117 Floor Portion Assy 17559-*AS	\$423.00











<u></u>	<b>5</b>
(F) -	

Screw Kits	
180 Screw Kit 107014 - * Machine ( 2 req.) 107114 - * Wood (2 req.)	\$9.00
Bottom Pivot Screw Kit 117127 - *	\$53.40

\*specify finish

#### USA & Canada Prices Effective May 1, 2021

### **ASSA ABLOY**

Experience a safer and more open world

### **Pivots & Pivot Sets Parts Drawings**

(for Fire-Rated Doors

order F180)

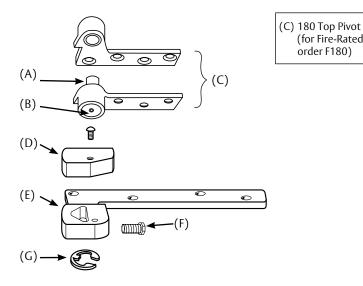
See

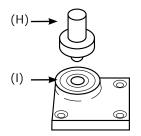
Page 117

### 147, F147 Pivot Set •

Right Hand Shown 3/4" and 1-1/2" Offset

(A) Pivot Stud 181770-ASY	\$8.80
(B) Hex Cap 181778-*	\$9.20
(D) Arm Cap & Screw 012142R*AS (RH, BRS) 012142R*AS (RH, BRS) 012142L*AS (LH, BRS) 012144R*AS (RH, SS) 012144L*AS (LH, SS)	\$53.80
(E) Arm x Locking Screw 3/4" Offset 275177 RH 3/4" Offset 275176 LH	\$107.00
(E) Arm x Locking Screw 1-1/2" Offset 275167-*	\$167.00
(F) Arm Lock Screw Pkg (5 per) 88905-PKG	\$40.30
(G) Arm Shim Kit (2 per) 107071	\$21.30
(H) Spindle Stud 14714	\$30.60
(I) 147 /F147 Floor Portion x Bearing 14721-*AS	\$437.00





\*specify finish

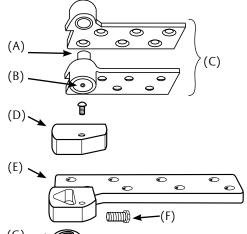
Screw Kits	
147/F147 Bottom Pivot Screw Kit 107062-* includes 107071	\$30.00
180/F180 Screw Kit 107014 - * Machine ( 2 req.) 107114 - * Wood (2 req.)	
Arm Screw Kit 107044 Machine 107144 Wood	\$9.00

186

### L147, FL147 Pivot Set

Right Hand Shown 3/4" Offset Only

,		
(A) Pivot Stud 181770-ASY		\$8.80
(B) Hex Cap 181778-*		\$9.20
(D) Arm Cap & S 012142R*AS 012142L*AS 012144R*AS 012144L*AS	(RH, BRS) (LH, BRS) (RH, SS)	\$53.80
(E) Arm x Lockin 1-3/4" Door	g Screw 18550-Asy RH 18650-Asy LH	\$201.90
(E) Arm x Lockin 2" Door	g Screw 18551-Asy RH 18651-Asy LH	
(E) Arm x Lockin 2-1/4" Door	g Screw 18552-Asy RH 18652-Asy LH	¢ 4 4 5 00
(E) Arm x Lockin 2-1/2" Door	g Screw 18553-Asy RH 18653-Asy LH	\$445.90
(E) Arm x Lockin 3" Door	g Screw 18554-Asy RH 18654-Asy LH	
(F) Arm Lock Sci (5 per) 88905-PKG		\$40.30



	See Page 119
--	-----------------

(G) Arm Shim Kit (2 per) 107071	\$53.80
(H) Spindle Stud 14714	\$30.60
(I) L147 Floor Portion x Bearing 14721-*AS	\$437.00

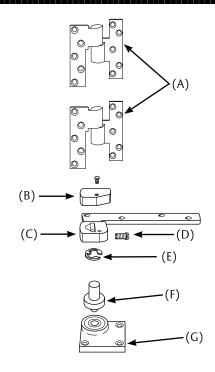
1		
,	Screw Kits	
	180/F180 Screw Kit 107014 - * Machine ( 2 req.) 107114 - * Wood (2 req.)	
	Arm Screw Kit 107044 Machine 107144 Wood	\$9.00
	L147/FL147 Bottom Pivot Screw Kit (includes "E" ring shim) 107062-*	\$30.00

<sup>\*</sup>specify finish

### 547 Pivot Set •

Right Hand Shown 3/4" Offset Only

(B) Arm Cap & Screw 012142R*AS (RH, BRS) 012142L*AS (LH, BRS) 012144R*AS (RH, SS) 012144L*AS (LH, SS)	\$53.80
(C) Arm x Locking Screw 275177RH 275177RH	\$107.00
(D) Locking Screw Pkg (5 per) 88905-Pkg	\$53.80
(E) Arm Shim Kit (2 per) 107071	\$21.30
(F) Spindle Stud 14714	\$30.60
(G) 147 Floor Portion x Bearing 14721-*AS	\$437.00



(A) M190 Intermediate Pivot (For Fire-Rated Doors order FM190)	See Page 120
147 Bottom Pivot Screw Kit (includes 107071) 107062-*	\$30.00

\*specify finish

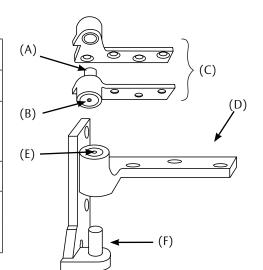
#### USA & Canada Prices Effective May 1, 2021

### **ASSA ABLOY**

#### 195 Pivot Set ■

Right Hand Shown 3/4" Offset Only

(A) Pivot Stud 181770-ASY	\$8.80
(B) Hex Cap 181778-*	\$9.20
(D) Door Portion Asy RH 19503-*AS	\$330.00
(D) Door Portion Asy LH 19504-*AS	\$330.00
(E) Cap 19511-*	\$14.70
(F) Jamb Portion Asy RH 19501-*AS	¢422.00
(F) Jamb Portion Asy LH 19502-*AS	\$423.00



(C) 180 Top Pivot See Page 119

Screw Kits	
180 Screw Kit 107014 - * Machine ( 2 req.) 107114 - * Wood (2 req.)	
195 Screw Kit 107014 - * Machine ( 2 req.) 107114 - * Wood (2 req.)	\$9.00

\*specify finish

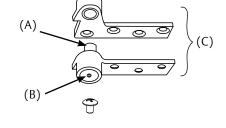
### 173 Pivot Set


Right Hand Shown 3/4" Offset Only

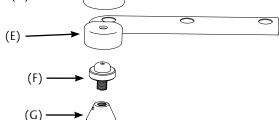
51 . 5.1.500 51.1.)	
(A) Pivot Stud 181770-ASY	\$8.80
(B) Hex Cap 181778-*	\$9.20
(D) Arm Cap and Screw 12029-*AS	\$53.80
(E) Arm LH 11706L*AS (E) Arm RH 11705R*AS	\$118.00
(F) Spindle Stud 173003	\$28.50
(G) Spindle collar 173001	\$65.10
(H) Mounting Bolt 173002	\$33.60
(J) Floor Anchor 173010	\$21.80

#### 1-1/2" Offset Arm

(E) 1-1/2" Offset Arm LH 11706L15* (E) 1-1/2" Offset Arm RH 11705R15*	\$118.00
--------------------------------------------------------------------------------	----------









Screw Kits



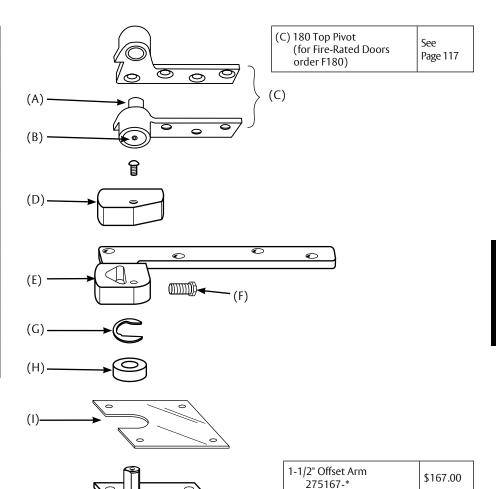


\*specify finish

### 117-1/2, F117-1/2 Pivot Set ----

Right Hand Shown 3/4" and 1-1/2" Offset

(A) Pivot Stud 181770-ASY	\$8.80
(B) Hex Cap 181778-*	\$9.20
(D) Arm Cap & Screw 012142R*AS (RH, BRS) 012142L*AS (LH, BRS) 012144R*AS (RH, SS) 012144L*AS (LH, SS)	\$53.80
(E) Arm x Locking Screw 3/4" Offset 275177 RH 3/4" Offset 275176 LH	\$107.00
(F) Arm Lock Screw Pkg (5 per) 88905-PKG	\$40.30
(G) Arm Shim Kit (5 per) 275065-PKG	\$21.30
(H) Spindle Shoulder Collar 16301A*	\$35.50
(I) Floor Plate x Screws 1174050-*	\$116.00
(J) 117-1/2 & F117-1/2 Floor Portion Assembly X01176350	\$723.00



Screw Kits	
180/F180 Screw Kit 107014 - * Machine ( 2 req.) 107114 - * Wood (2 req.)	
Floor Plate Screw Kit 107004-*	\$9.00
Arm Screw Kit 107044 - * Machine 107144 - * Wood	

\*specify finish

### L117, FL117 Pivot Set -----

Right Hand Shown 3/4" Offset Only

(A) Pivot Stud 181770-ASY	\$8.80	
(B) Hex Cap 181778-*	\$9.20	
(D) Arm Cap & Screw 012142R*AS (RH, BRS) 012142L*AS (LH, BRS) 012144R*AS (RH, SS) 012144L*AS (LH, SS)	\$53.80	(A) (C) L180 Top Pivot (for Fire-Rated Doors order FL180) See Page 119
(E) Arm x Locking Screw 1-3/4" Door 18550-ASY RH 18650-ASY LH	\$201.90	Note: FL is available for 1-3/4" doors only
(E) Arm x Locking Screw 2" Door 18551-ASY RH 18651-ASY LH		
(E) Arm x Locking Screw 2-1/4" Door 18552-ASY RH 18652-ASY LH		(E) (F)
(E) Arm x Locking Screw 2-1/2" Door 18553-ASY RH 18653-ASY LH	\$445.90	$(G) \longrightarrow \bigcirc$ $(H) \longrightarrow \bigcirc$
(E) Arm x Locking Screw 3" Door 18554-ASY RH 18654-ASY LH		
(F) Arm Lock Screw Pkg (5 per) 88905-PKG	\$40.30	
(G) Arm Shim Kit (5 per) 275065-PKG	\$21.30	
(H) Spindle Shoulder Collar 259500-*	\$103.00	
(I) Heavy-Duty Thrust-Bearing 41204-PKG	\$114.00	
(J) Floor Plate x Screws 1174050-*	\$116.00	L180/F180 Screw Kit 107016 - * Machine ( 2 req.) \$10.20
(K) Floor Portion Assembly X01176351 Includes 41204-PKG	\$723.00	107116 - * Wood (2 req.)  Arm Screw Kit 107048 - * Machine ( 2 req.) 107114 - * Wood (2 req.)
		\$9.00

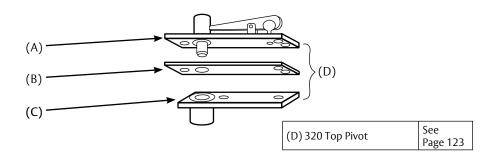
\*specify finish Special Note: FL117 is available for 1-3/4" doors only

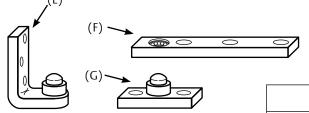
Floor Plate Screw Kit 107004 - \* Machine ( 2 req.)

USA & Canada Prices Effective May 1, 2021

### 127-3/4 & 128-3/4 Pivot Sets =

(A) Top Pivot Jamb Portion 640-ASY	\$141.00
(B) Top Pivot Plate x Screws 12724-*PK(SS) 12720-*PK (BRS)	\$53.80
(C) Top Pivot Door Portion 12716	\$135.00
(E) Jamb Portion & Stud Assembly 127-3/4 Only 12711-*	\$343.00
(F) Arm & Bearing Assembly 12714 Door Portion	\$98.00
(G) Floor Pivot & Stud Assembly 128-3/4 Only 71521-*AS	\$198.00



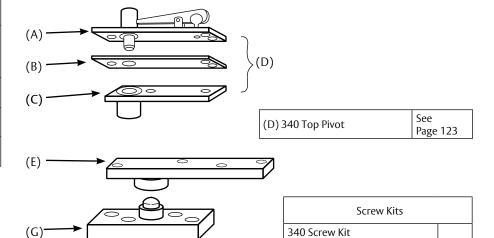


Screw Kits	
320 Screw Kit 107340 Machine & Wood	\$9.00
127-3/4 & 128-3/4 Screw Kit 117127-*	\$53.40

\*specify finish

#### **370 Pivot Set ■**

(A) Top Pivot Jamb Portion 3065	\$132.00
(B) Finish Plate x Screws 012202-*PK (BRS) 012204-*PK (SS)	\$53.80
(C) Top Pivot Door Portion 30243	\$132.00
(E) Arm 22131	\$149.00
(G) Floor Portion and stud 22121-*	\$249.30



\*specify finish

\$9.00

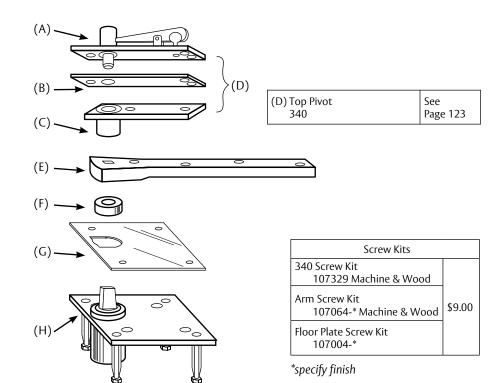
#### USA & Canada Prices Effective May 1, 2021

107329 Machine & Wood

370 Screw Kit 107370-\*

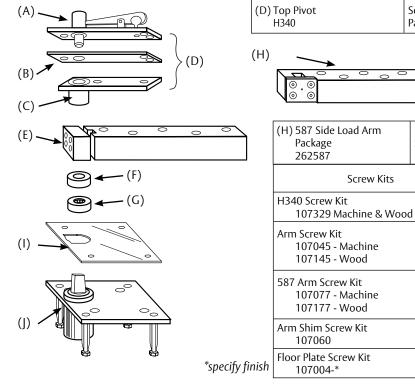
### 117-3/4 Pivot Set ---

(A) Top Pivot Jamb 065	Portion	\$132.00
(B) Top Pivot Finish 012202-*PK(BF 012204-*PK(SS	RS)	\$53.80
(C) Top Pivot Door 30243	Portion	\$132.00
(E) Arm 185.75		\$239.00
(F) Spindle Should 16301A	er	\$35.50
(G) Floor Plate x Sc 1174020-*	rews	\$117.00
(H) Floor Portion A X01176320	ssembly	\$715.00



### H117-3/4 Pivot Set •

(A) Top Pivot Jamb Portion 308548	\$460.00
(B) Top Pivot Finish Plate 012202-*PK(BRS) 012204-*PK(SS)	\$53.80
(C) Top Pivot Door Portion 30141	\$460.00
(E) Standard End Load Arm Package 262022	\$741.00
(F) Spindle Shoulder Collar 259500-*	\$103.00
(G) Heavy-Duty Thrust Bearing 41204-PKG	\$114.00
(I) Floor Plate x Screws 1174020-*	\$117.00
(J) Floor Portion Assembly X01176322 Includes 41204-PKG	\$1,239.00



#### USA & Canada Prices Effective May 1, 2021

See Page 123

\$741.00

\$9.00

\$14.70

\$12.40

\$9.00

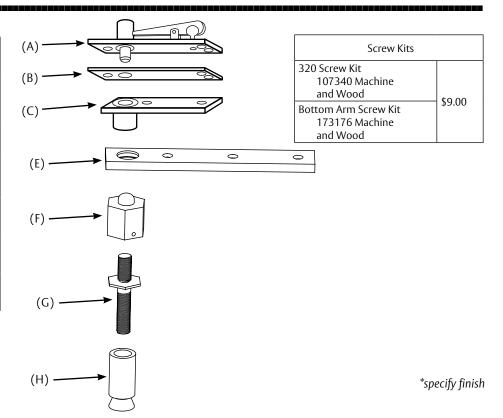
### 178 Pivot Sets

(A) Top Jamb Portion 42801	\$132.00	
(B) Finish Plate 012202-*PK (BRS) 012204-*PK (SS)	\$53.80	(A) (B)
(C) Patch Fitting 7495-*	\$188.00	) (D)
	(0	
Top Pivot Jamb Screw Kit 107039	\$9.00	(E)

(D) Top Patch 7494-* PK	See Page 100
(E) Bottom Pivot Floor Portion	\$117.00
74104	

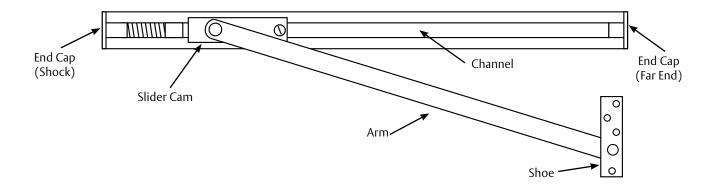
### 176 Pivot Sets

(A) Top Pivot Jamb Portion 640-ASY  (B) Top Pivot Plate x Screws 12724-*PK(SS) 12720-*PK (BRG)  (C) Top Pivot Door Portion 12716  (E) Bottom Arm 12704  (F) Sleeve 176001  (G) Mounting Bolt 176002  (H) Floor Anchor 173010  \$141.00  \$53.80  \$53.80  \$53.80  \$53.80  \$135.00  \$135.00  \$135.00  \$91.00  \$59.40		
12724-*PK(SS) 12720-*PK (BRG)  (C) Top Pivot Door Portion 12716  (E) Bottom Arm 12704  (F) Sleeve 176001  (G) Mounting Bolt 176002  (H) Floor Anchor  \$53.80  \$135.00  \$135.00  \$91.00  \$91.00	, , ,	\$141.00
12716 \$133.00  (E) Bottom Arm \$91.00  (F) Sleeve \$59.40  (G) Mounting Bolt \$34.00  (H) Floor Anchor \$21.80	12724-*PK(SS)	\$53.80
(F) Sleeve 176001 \$59.40 (G) Mounting Bolt 176002 \$34.00 (H) Floor Anchor		\$135.00
(G) Mounting Bolt 176002 \$34.00 (H) Floor Anchor		\$91.00
176002 \$34.00 (H) Floor Anchor \$21.80	` '	\$59.40
1 \ \ \ \ \ \ \ \ \ \ \ \ \ \ \ \ \ \ \		\$34.00
	1 ` '	\$21.80



### Checkmate® Stops & Holders Parts Drawings

Checkmate® ------



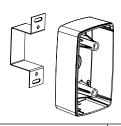
<b>End Caps</b> #1, 2, 9 & 10 only			
1 & 9	Shock End Block	6003	\$20.00
1 & 9	Far End Block	6004	\$20.00
2 & 5	Far End Block	5059 (2 req.)	\$3.40
10	Far End Block	5011 (2 req.)	\$2.60
Screw Kit	ts		
1	Friction or Stop	6487-*	\$37.60
	Hold Open	6998N*	\$51.70
2	Friction or Stop	5999-*	\$72.00
6	Stop	6487-*	\$37.60
7	Friction or Stop	3880-*XXXA	\$50.90
8	Friction or Stop	5897-*	\$47.90
9	Friction or Stop	6468-*	\$36.50
9	Hold Open	6997N*	\$39.60
10 & 55	Friction or Stop	5998-*	\$60.70

k	• •	c.	
*spe	citv	tın	ıısh

Arm Assemblies (includes arm, shoe & slider cam) Specify Model & Finish: example: 1- *346R	
2 - *346R	Consult Factory

Adapter Kits			
#2 & #10	Hold Open Friction Adapter	5012-PKG	\$26.50

### Accessories •



1-1/2" (38mm) Extension
Models 997M, 998M &
994M) Mounts behind wall
cover.

XK996M Part# 996631M-\*

Page 138

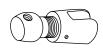
See

\* specify finish



994M Swivel Armature (cannot be used with extension spacers) Part# 900-3

See Page 138



Base Unit Armature Extension
Mounts between armature and
contact plate.
Part# 900

Cannot be used with Model 994 See

Page 138



Armature Extension 90° Bend Part# 900-Z Must be used with 900 base unit. Those two pieces will extend armature 3" longer than the contact plate.

See Page 138

Extension pieces must be used in conjunction with 900 Base Unit	
Part# 900-50	
Part# 900-75	
Part# 900-100	See
Part# 900-200	Page 136
Part# 900-300	
Part# 900-400	
Part# 900-500	
Part# 900-600	
Part# 900-700	

\*specify finish

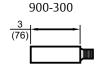


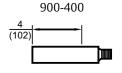
900-50

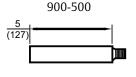


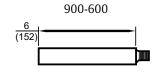













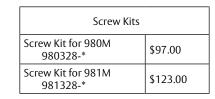


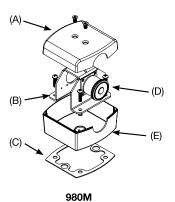
### Used with Model 980M/981M -----

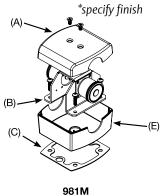
#### **Floor Portion**

(A) Magnet Housing Cover 980311M-*/981311M-*	\$418.50
(B) Magnet Support Bracket 981309	\$38.40
(C) Gasket 980095M	\$25.40
(D) Magnet **996219-3V (tri-volt only)	\$188.00
(E) Magnet Housing Base 980312M-*/981312M-*	\$256.00

<sup>\*</sup>specify finish



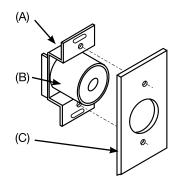




### Used with Model 990M, 989 -

(A) Magnet Bracket 990002	\$40.80
(B) Magnet **996219-3V (tri-volt only)	\$188.00
(C) Wall Cover Plate 990001	\$68.00

<sup>\*</sup>specify finish

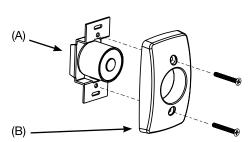


Screw Kits	
Screw Kit for 990M 990300-*	\$30.10

### Used with Model 994M, 997M, 998M

(A) Magnet Assembly and Bracket **998369-3V (tri-volt only)	\$217.00
(B) Cover 998315-*	\$84.00

<sup>\*</sup>specify finish



Screw Kits	
Screw Kit for 997, 997M/998M 998300-*	\$33.80
Screw Kit for 997, 998M 998303-*	\$33.60

<sup>\*</sup>specify finish

\*\* For other voltages, contact factory for specific part numbers

### **ASSA ABLOY**

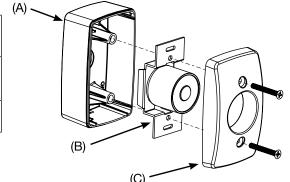
<sup>\*\*</sup> For other voltages, contact factory for specific part numbers

<sup>\*\*</sup> For other voltages, contact factory for specific part numbers

### Electromagnetic Door Holder/Releases Parts Drawings

#### Used with Model 996M -----

(A) Surface Mounting Box Housing 996501M-*	\$117.00
(B) Magnet Assembly and Bracket **996369-3V (tri-volt only)	\$217.00
(C) Cover 998315M-*	\$84.00



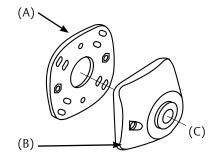
Screw Kits	;
Screw Kit for 996M 996325-*	\$33.80

\*specify finish

\*\* For other voltages, contact factory for specific part numbers

### Used with Model 999M

(A Base Plate 999105	\$89.00
(B) Cover 999055-*	\$331.00
(C) Magnet **996219-3V (tri-volt only)	\$188.00



Screw Kits	
Screw Kit for 999M 999318-*	\$33.80

\*specify finish

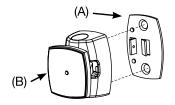
\*\* For other voltages, contact factory for specific part numbers

### Used with Model 980M/981M, 990M, 991M, 996M, 997M ■ Door Portion

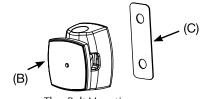
(A) Backup Plate 900314	**
(B) Door Armature 997510M-*	\$151.00
(C) **Door Plate 998009	**

<sup>\*\*</sup>Not Sold Separately – See Screw Kit \*specify finish

Door portion screws included with Wall/Floor parts.



Surface Applied Concelaed Mounting Recommended for Solid Wood Doors Only

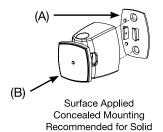


Thru Bolt Mounting Recommended for Hollow Metal, Hollow Core or Composite Type Wood Doors

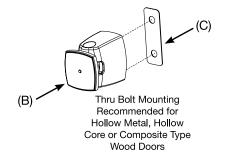
\*\*Not Sold Separately -See Screw Kit

\*specify finish

Door portion screws included with Wall/ Floor parts.



Wood Doors Only



Screw Kit for 998M 998303-\*

\$33.80

### Used with Model 994M ■

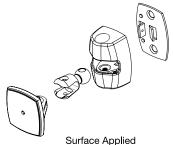
(A) **Backup Plate 900314	**
(B) Door Armature 994510M-* (includes D)	\$163.00
(C) **Door Plate 998009	**

\*\*Not Sold Separately -See Screw Kit

\*specify finish

Door portion screws included with Wall/ Floor parts.

(D) Swivel Armature cannot be used with extension pieces Part# 900-3	\$107.70



Concealed Mounting Recommended for Solid Wood Doors Only

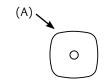


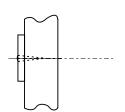
Thru Bolt Mounting Recommended for Hollow Metal, Hollow Core or Composite Type Wood Doors

### **Used with Model 989**

\$93.00

(A) Door Armature	
Attachment screw	
included in Kit.	
Part#444FM	





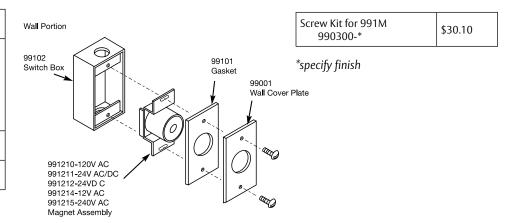
\*specify finish

Norton and Rixson are brands associated with ASSA ABLOY Accessories and Door Controls Group, Inc., an ASSA ABLOY Group company.

### Electromagnetic Door Holder/Releases Parts Drawings

### Used with Model 991M ----

(A) Switch Box 991002	\$305.00
(B) Magnet Assembly 991210-120 VAC 991211-24 VAC/DC 991212-24 VDC 991214-12 VAC 991215-240 VAC	\$477.00
(C) Gasket 991001	\$37.00
(D) Wall Cover Plate 990001	\$68.00

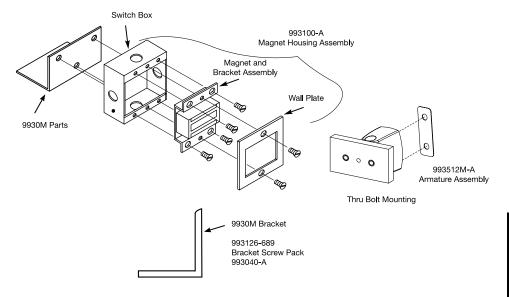


### Used with Model 993M/9930M

(A) Magnet Housing Assembly 993100-A	\$784.00
(B) Armature Assembly 993512M-A	\$537.00

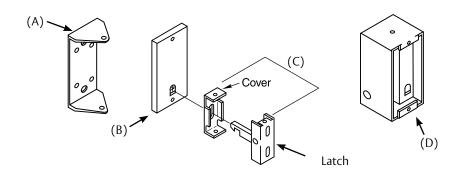
Screw Kit for 993M: 993300-A	\$20.50
993300-A	

(C) Bracket for floor mounting (Model 9930M) 993126-*	\$123.00
Screw kit for angle bracket 993040-*	\$43.20



### Used with Model 972H

(A) "U" Bracket 972041	\$105.00
(B) Cover 972102	\$148.00
(C) Latch Unit 972106	\$232.00
(D) Box 972100 972112 972118 972120	\$827.00

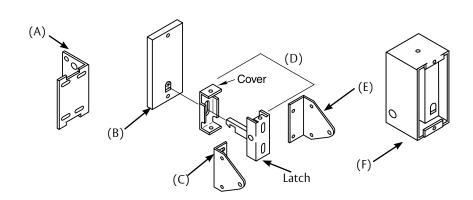


Screw Kit for 972/973H	
972190	

#### \$76.00

### Used with Model 9725

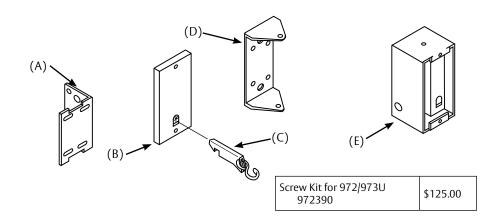
(A) Angle Bracket 972040	\$62.70
(B) Cover 972102	\$148.00
(C) Flat Latch Bracket 972044	\$58.10
(D) Latch Unit 972106	\$232.00
(E) Threaded Latch Bracket 972043	\$57.80
(F) Box 972100 972112 972118 972120	\$827.00



Screw Kit for 972/973S	\$76.00
972290	376.00

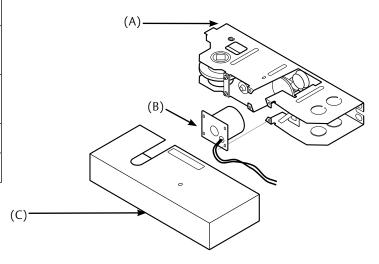
### Used with Model 972U

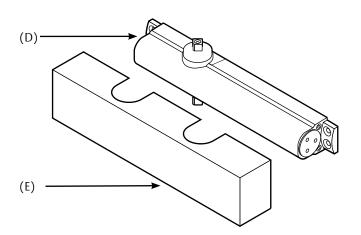
(A) Angle Bracket 972040	\$62.70
(B) Cover 972102U	\$148.00
(C) Latch Arm 972105	\$76.00
(D) "U" Bracket 972041	\$105.00
(E) Box 972100 972112 972118 972120	\$827.00



### SMOK-CHEK® V ■

(A) Holder Assembly 550100 120VAC 550101 24VAC/DC	\$646.00
(B) Magnet 930105 120VAC 930106 24VAC/DC	\$189.00
(C) Holder Cover (non-detectored) 550106-*	\$179.00
(D) Closer Body 85010163-*	\$316.00
(E) Closer Cover 233069K*	\$72.00



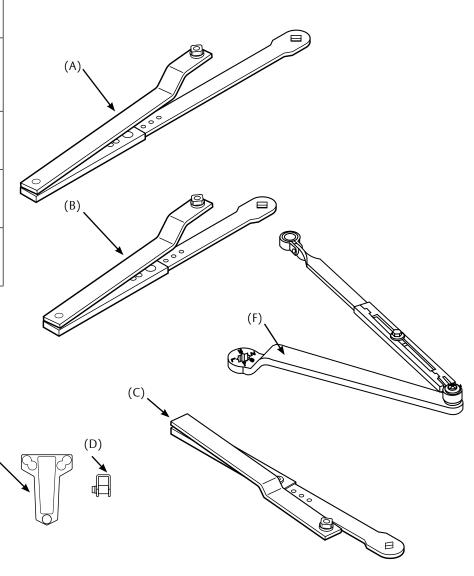


Screw Packs	
550221-* for models with closers	
550131-* for models without closers	\$52.50

\*specify finish

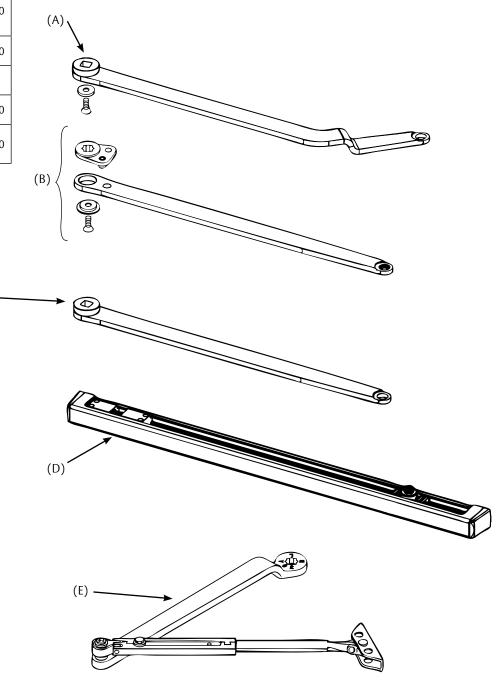
### **SMOK-CHEK® V**

(A) Deep Reveal Push Side Arm 550789-*	\$370.00
(B) Push Side Arm 550136K*	\$214.00
(C) Pull Side Arm 550120K-*	\$211.00
(D) Door Pivot Bracket (Used with 0602/2602 models) 565118T689	\$49.50
(E) PA Bracket (Used with 0602/2602 models) 40-1600-0450-078	\$29.30
(F) Arm (used with 0602/2602 models) 20-7700-0192-*	\$110.00



### SMOK-CHEK® VI =

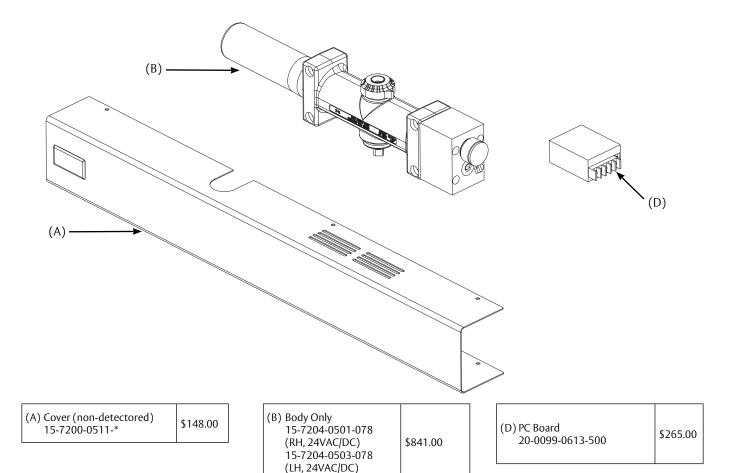
(A) Double Egress Pull Side 15-7200-0517-* (RH) 15-7200-0518-* (LH)	\$337.00
(B) Free Swing Arm 15-7200-0516-*	\$301.00
(C) Pull Side Arm 15-7200-0515-*	\$92.00
(D) Pull Side Track 15-7200-0514-*	\$267.00
(E) Push Side Arm 15-7200-0505-*	\$105.00



Sex Bolt Package 15-7200-0382-*	\$9.10
------------------------------------	--------

### Electrified Closer/Holders Parts Drawings

SMOK-CHEK® VI ------

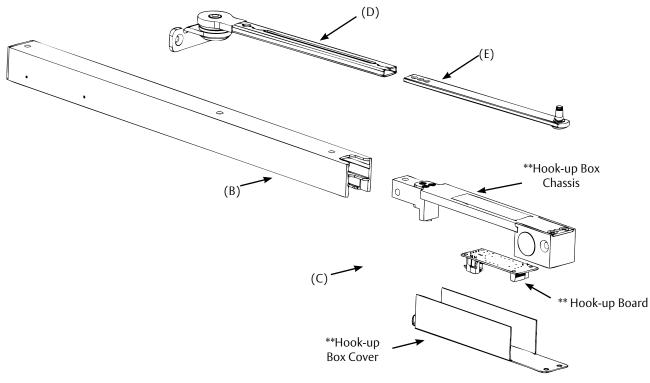


\*specify finish

204

# Rixson Electrified Closers and Holders

### Models 99-726 and 99-926



Slider Assembly (not visible) 20-0099-0337-500	\$84.00
(B) Channel (for 99-726) 20-0099-0608-* (24V)	- \$431.00
(B) Channel (for 99-926) 20-0099-0609-* (24V)	
(C) Hook-Up Box Assembly (for 99-726) 20-0099-0604-* (24V) 20-0099-0605-* (120V)	\$192.00
(C) Hook-Up Box Assembly (for 99-926) 20-0099-0600-* (24V) 20-0099-0601-* (120V)	\$170.00
(D) Arm Bracket & Tube 20-0099-0516-*	\$135.00
(E) Adjusting Rod 20-0099-0343-*	\$35.20

Screw Kit 20-0040-0534-*	\$32.20

<sup>\* =</sup> specify finish

<sup>\*\* =</sup> not sold separately. Part of hook-up box assembly



The ASSA ABLOY Group is the global leader in access solutions. Every day, we help billions of people experience a more open world.

ASSA ABLOY Opening Solutions leads the development within door openings and products for access solutions in homes, businesses and institutions. Our offering includes doors, frames, door and window hardware, locks, perimeter fencing access control and service.



#### NORTON | RIXSON

Norton Door Controls 3000 Highway 74 East Monroe, NC 28112 1.877.974.2255 www.nortondoorcontrols.com

Rixson Specialty Door Controls 3000 Highway 74 East Monroe, NC 28112 1.800.457.5670 www.rixson.com ASSA ABLOY Door Security Solutions Canada 160 Four Valley Drive, Vaughan, ON L4K 4T9 Tel: 800.461.3007

Fax: 800.461.8989 www.assaabloydss.ca

Norton®, Power Track®, Unitrol®, CloserPlus®, Tri-Style®, ADAEZ®, PowerMatic® and SafeZone® are registered trademarks of Yale Security Inc., an ASSA ABLOY Group company. CloserPlus Spring™ and Executive™ are trademarks of Yale Security Inc., an ASSA ABLOY Group company. Other products' brand names may be trademarks or registered trademarks of their respective owners and are mentioned for reference purposes only. These materials are protected under U.S. copyright laws. All contents current at time of publication.

Rixson and Design®, Uni-Chek®, Smok-Check®, Duo-Chek® and Checkmate® are registered trademarks of Yale Security Inc., an ASSA ABLOY Group company.

Other products' brand names may be trademarks or registered trademarks of their respective owners and are mentioned for reference purposes only. These materials are protected under U.S. copyright laws. All contents current at time of publication.

Norton and RIXSON are brands associated with ASSA ABLOY Accessories and Door Controls Group, Inc., an ASSA ABLOY Group company. Copyright © 2002-2021, ASSA ABLOY Accessories and Door Controls Group, Inc. All rights reserved. Reproduction in whole or in part without the express written permission of ASSA ABLOY Accessories and Door Controls Group, Inc. is prohibited. Contact Norton at: 877-974-2255 or visit www.nortondoorcontrols.com; Contact RIXSON at 800-457-5670 or visit www.rixson.com. In Canada contact us at: 800-461-3007 or visit www.assaablovdss.ca.