The 9530 SENIOR SWING by LCN is an ADA door operator that is a two-in-one swing door operator. SENIOR SWING operators when activated, opens doors automatically for wheelchair access, yet allows for manual operation for regular pedestrian traffic.

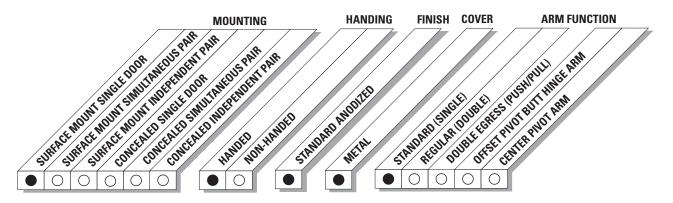
- Push 'N Go permits non-switch activation.
- Power Boost provides additional latching force.
- Electromechanical unit with microprocessor control.
- Digital keypad for easy setup.
- Meets International Building Code requirements and ANSI A156.19.
- UL approved for fire doors.

9530 Series is fully compliant with UL 325 & UL 1998 and meets the provisions of ANSI A156.19. The 9530 Series is UL listed for fire-rated applications. The 9530 Series also meets the provisions of the Americans with Disabilities Act.

SINGLE DOOR, SURFACE MOUNT (PULL)

OFFSET PIVOT/BUTT HINGE

- 9530 Series operator is shipped with motor gearbox, control box, standard arm, header, and mounting hardware. Actuators available separately, see pages 122-137.
- Single door, surface mounted.
- Meets ADA requirements (power mode only).
- Handed product.
- 36″ header length is standard. Specify length 33″ to 48″ max.
- Double door header available up to 98", specify other length 49" to 98" max. Consult factory regarding this option.
- Adjustable hold open period of 2 to 32 seconds in automatic or manual mode.

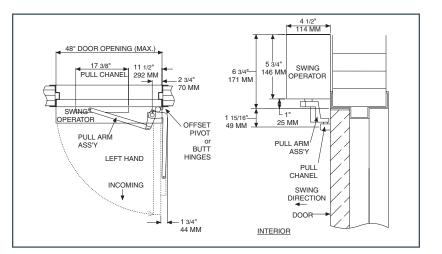


AVAILABLENOT AVAILABLE



TOP JAMB SINGLE DOOR (OFFSET PIVOT/BUTT HINGE, CENTER PIVOT, PULL) MOUNTING

NOTE: Cannot be used with swing clear hinges, pocket pivots or balanced doors.

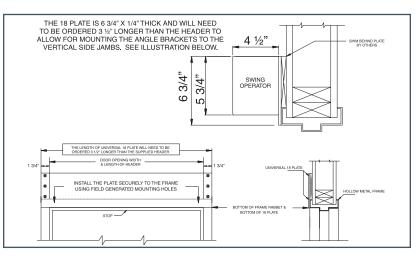


HOLLOW METAL FRAME

Suggested Installation.

MAXIMUM OPENING

Template allows 90 degree power opening and 90 degree manual opening.



- Butt Hinges should not exceed 5" (127 mm) in width.
- **Reveal** should not exceed 4" (102 mm).
- Head Frame minimum 1-3/4″ (44 mm). Face frame 6-3/4″ (171 mm) total operator clearance.
- **Top Rail** minimum 2-3/4″ (70 mm).

100

- **Opening & Closing Time** are variable by adjustments to the electronic control box. Maximum hold open time adjustable up to approximately 32 seconds.
- **System Diagram** see "AUTOMATIC OPERATORS" section pages 53 for typical system wiring and page 56 for electrical data.

Contact LCN Product Support for installation assistance.

LCN®

MOTOR GEARBOX

MOTOR GEARBOX - SENIOR SWING, 9530-3454

Driving mechanism for operator. Provides maximum of 15 lbs opening force. Handed.

MOUNTING BRACKET

MOUNTING BRACKET – 2-3/4", 9530-275

Motor gearbox mounting bracket for 2-3/4 $^{\prime\prime}$ offset pivot or butt hinge installations. Front bracket.

REAR MOUNT BRACKET, 9530-3018

Motor gearbox mounting bracket. Rear bracket.

ANGLED BRACKET, 9530-334-1

Mounting bracket for surface applications. (Includes 2 mounting brackets).

CONTROL BOXES

CONTROL BOX – SENIOR SWING, 9530-3462

Electronic controlling device for Senior Swing.

HEADERS

HEADER, 9530-3572HL

Standard, mounting header. Single door, single operator. Specify length 33 " to 48 " maximum.

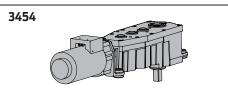
HEADER, 9530-3572DD

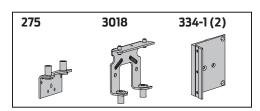
Standard, mounting header. Double door, single operator. Specify length 49% to 98% maximum.


END CAPS HEADER END CAPS, 9530-334

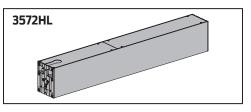
End cap with openings for wiring.

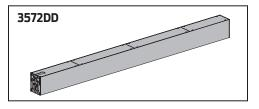
END DRESS PLATE, 9530-334-2 Metal finish end cap.

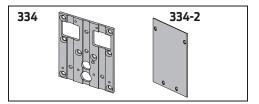














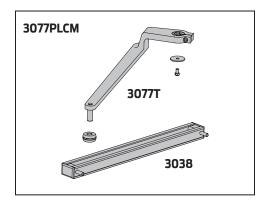
PHONE 877-671-7011 FAX 800-248-1460 www.allegion.com/us 2/14

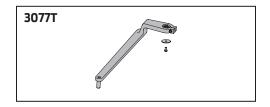
ARMS

STANDARD ARM ASSEMBLY, 9530-3077PLCM Handed arm. Track roller included. (Includes 3038, 3077T, 3034 & 73).

STANDARD ARM, 9530-3077T

Handed arm. Track roller not included.







Standard non-handed track. (Includes 3034 & 73).

TRACK END CAP 9530-73

Black plastic end caps.

ROLLER, 9530-3034 Quiet low friction roller assembly.

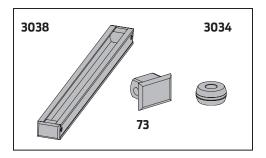
INSTALLATION ACCESSORIES

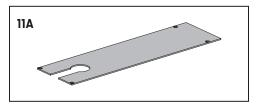
SPINDLE PLATE - 2-3/4", 9530-11A

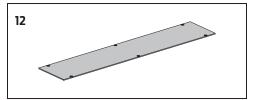
Hides bottom of motor gearbox. Completes header box. Cutout allows for motor gearbox shaft. For 2-3/4 $^{\prime\prime}$ offset pivot or butt hinge installations.

FILLER PLATE BLANK, 9530-12

Completes length of header box. (Specify Length).



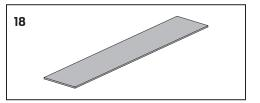




MOUNTING PLATE, 9530-18

Optional mounting plate for standard hollow metal door frames. Specify length 36-1/2["] to 101-1/2["] maximum, when angle brackets. Specify length 33["] to 98["] maximum when using end dress plates. *NOTE: The length of a universal 18 plate will need to be ordered 3-1/2["] longer than the supplied header when using angle brackets.*

102



PHONE 877-671-7011 FAX 800-248-1460 www.allegion.com/us 2/14



HOW-TO-ORDER 9530 SERIES OPERATORS 1. SPECIFY HAND

□RH

□LH

2. SPECIFY HEADER/LENGTH

□ HL _ (Specify length 33" to 48") □ DD _ (Specify length 49" to 98")

3. SPECIFY FINISH

□ Standard Anodized Finish _____ Aluminum or Dark Bronze.

Operator will be shipped with:

- STANDARD MOTOR GEARBOX,
- STANDARD CONTROL BOX,
- HEADER (at specified Length, 36" standard),
- STANDARD ARM (3077T),
- 2-3/4" PIVOT POINT,
- STANDARD TRACK w/TRACK ROLLER,

- MACHINE SCREW PACK Unless options listed below are selected.

OPERATOR OPTIONS MOUNTING PLATE

 \Box Plate, ____ (Specify Length 33" to 101-1/2")

TABLE OF SIZES

DOOR WIDTH



NOTE: For all Senior Swing Series.

Single Door - Width per leaf 33 " minimum, 48 " maximum.

LCN®

Notes
